(b)(6);(b)(7)(C)	
Cc:	
Prov	
Bcc: Subject: EW: Teak: Devisions for EV 2010 President's Budget	
Subject: FW: Task: Revisions for FY 2019 President's Budget Date: Sun Dec 03 2017 12:59:38 EST	
Attachments: 14.CBP OS OFAM Updates 120317.docx	
Allacimento. 17.00F_00 OF AM Opuales 1200 F. dock	



I wanted to make sure this was directly on your radar...

(b)(5)

Below I outline the pages that will need to be

updated and the due dates.

If you guys are going to need more time, please let me know what your target submission date and time is and I'll work it with Budget.

Give me a ring if you have any questions!

Best,

(b)(6);(b)(7)(C)

From: (b)(6);(b)(7)(C)

Sent: Sunday, December 3, 2017 12:52 PM To: (b)(6);(b)(7)(C) Subject: Task: Revisions for FY 2019 President's Budget

### (b)(6);(b)(7)(C)

Please task the following out with a due date to BizOps of COB Wednesday. Please note at the bottom of the page, that BizOps will work final approval through so have FM&E ES provide submissions directly to BizOps. We have already worked a review period in for Fritz so the PMOs should have the full time until COB Wednesday.

Task Name: Revisions for the FY 2019 President's Budget

Task To: AAMD (MAPMO), FM&E (BPAM- USBP Facilities and Wall, FOF), OFAM CoS (Wall)

Due Date: COB, Wednesday, 12/6

With Passback from OMB, offices need to update descriptions in preparation for the FY 2019 President' s Budget submission. Below are the assignments by OFAM Division with specific applicable notes. The turnarounds on all of these deadlines are extremely short, so we won't be able to grant extensions at this time.

FM&E and Wall Team –	(b) (5)	
1) Wall –	(b) (5)	

BW23 FOIA CBP 009008

a. Page 26 (see comment bubble)

b.	Pages 42-44 -	(b) (5)	
2)	(b) (7)(E) BPS (BPAM) -		(b) (5)
3)	LPOE FF&E (FOF) -	(b)	) (5)
AAM	ID -	(b) (5)	
1)	MS Vehicles – Page 58		
2)	USBP Vehicles – Page 106/1	07	

- 3) OFO Vehicles Page 161
- 4) AMO Vehicles Page 209

If you have any questions please reach out to (b)(6);(b)(7)(C) For the FM&E (non-Wall portions), BizOps will provide the final package for FM&E Director approval.

## (b)(6);(b)(7)(C), PMP

**Business Operations Division** 

Office of Facilities and Asset Management

## BB: (b)(6);(b)(7)(C)

## c: (b)(6);(b)(7)(C)

LMI

(b)(6);(b)(7)(C)

(b) (6)

BW23 FOIA CBP 009009

# **Department of Homeland Security**

U.S. Customs and Border Protection

**Operations and Support** 



Fiscal Year 2019 OMB Justification

# **Table of Contents**

erations and Support	1
Budget Comparison and Adjustments	
Personnel Compensation and Benefits	
Non Pay Budget Exhibits	
Supplemental Budget Justification Exhibits	
Mission Support – PPA	
Budget Comparison and Adjustments	
Personnel Compensation and Benefits	
Non Pay Budget Exhibits	
Enterprise Services – PPA Level II	
Office of Professional Responsibility – PPA Level II	
Executive Leadership and Oversight - PPA Level II	
Border Security Operations - PPA	
Budget Comparison and Adjustments	
Personnel Compensation and Benefits	
Non Pay Budget Exhibits	
US Border Patrol – PPA Level II	
Office of Training and Development – PPA Level II	
Trade and Travel Operations - PPA	
Budget Comparison and Adjustments	
Personnel Compensation and Benefits	
Non Pay Budget Exhibits	
Office of Field Operations – PPA Level II	
Office of Trade – PPA Level II	
Office of Training and Development – PPA Level II	
Integrated Operation-PPA	
Budget Comparison and Adjustments	
Personnel Compensation and Benefits	

BW23 FOIA CBP 009011

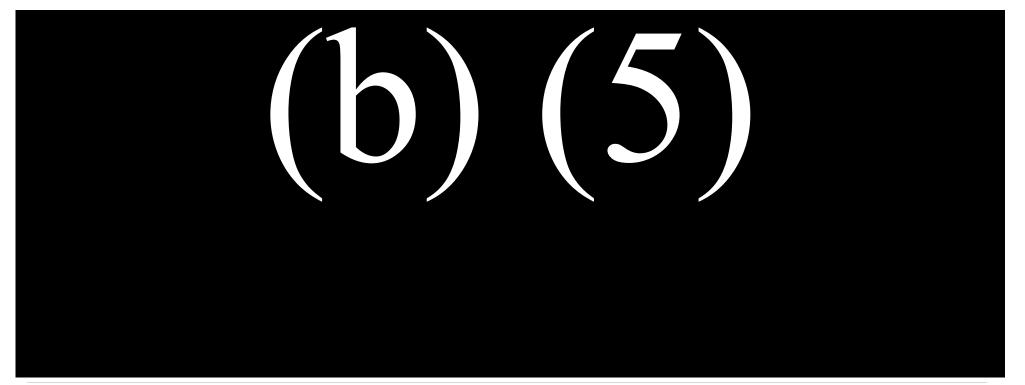
# U.S. Customs and Border Protection Operations and Support Non Pay Budget Exhibits. 189 Air and Marine Operations – PPA Level II. 191 Office of International Affairs – PPA Level II. 222 Office of Intelligence Affairs – PPA Level II. 230 Office of Training and Development – PPA Level II. 239 Operations and Support – PPA Level II. 243


## **Operations and Support**

## **Budget Comparison and Adjustments**

## **Comparison of Budget Authority and Request**

Organization	FY 2017 Enacted			Pr	FY 2018FY 2019resident's BudgetOMB Submission						2018 to Fotal Cl	FY 2019 Danges
(Dollars in Thousands)	Pos.	FTE	Amount	Pos.	FTE	Amount	Pos. FTE Amount			Pos.	FTE	Amount
Mission Support	4,950	4,232	\$1,618,023	5,485	4,910	\$1,767,185						
Border Security Operations	22,847	21,087	\$4,340,443	23,645	21,232	\$4,536,101						
Trade and Travel Operations	21,450	19,874	\$4,185,163	19,084	17,719	\$4,210,817						
Integrated Operations	2,753	2,437	\$1,031,820	2,975	2,599	\$1,078,238						
Total	52,000	47,630	\$11,175,449	51,189	46,460	\$11,592,341						
Subtotal Discretionary - Appropriation	52,000	47,630	\$11,175,449	51,189	46,460	\$11,592,341						






<b>Budget Authority</b> (Dollars in Thousands)	FY 2017	FY 2018	FY 2019
Enacted/Request	\$11,175,449	\$11,592,341 (b) (5)	(h)(5)
Carryover and/or Recoveries (Actual/Estimates/Projections)	-	(h) (5)	(0) $(3)$
Rescissions to Current Year/Budget Year	-	(0)(3)	
Net Sequestered Resources			
Supplementals	-		
Total Budget Authority	\$11,175,449		
Collections – Reimbursable Resources	\$2,449,303		
Total Budget Resources	\$13,624,752		
Obligations (Actual/Projections/Estimates)	\$13,624,752		
Personnel: Positions and FTE			
Enacted/Request Positions	52,000	51,189	
Enacted/Request FTE	47,630	46,460	
Onboard and Actual FTE; Includes Collections Reimbursable Resources			
Onboard (Actual/Estimates/Projections)	51 929	(h) (5)	
FTE (Actual/Estimates/Projections)	48,685	(0)(3)	

# **Operations and Support Budget Authority and Obligations**


# **Operations and Support Summary of Budget Changes**


Budget Formulation Activity (Dollars in Thousands)	Positions	FTE	Amount
FY 2017 Enacted	52,000		\$11,175,449
FY 2018 President's Budget	51,189	46,460	\$11,592,341
(b) (5)	51,189	40,460	\$11,592,341





# **Operations and Support Justification of Pricing Changes**


Pricing Changes	<b>FY 20</b> 1	19 OMB Subm	ission
(Dollars in Thousands)	Positions	FTE	Amount
		FTE	Amount
























**Operations and Support** 

# (b) (5)

Page 2087 of 3090

# **Operations and Support Justification of Program Changes**


Program Changes	FY 201	FY 2019 OMB Submission		
(Dollars in Thousands)	Positions	FTE	Amount	
	Positions			




**Operations and Support** 

# (b) (5)

Page 2090 of 3090





**Operations and Support** 


# (b) (5)


Page 2093 of 3090


**Operations and Support** 


# (b) (5)

Page 2094 of 3090










**Operations and Support** 


# (b) (5)


Page 2099 of 3090


# (b) (5)


Page 2100 of 3090











# **Operations and Support Personnel Compensation and Benefits**

# **Pay Summary**

Organization		FY 20	017 Enacted	l	FY 2	2018 P	resident's Budget FY 20			Y 2019 OMB Submission			FY	FY 2018 to FY 2019 Total		
(Dollars in Thousands)	Pos.	FTE	Amount	Rate	Pos.	FTE	Amount	Rate	Pos.	FTE	Amount	Rate	Pos.	FTE	Amount	Rate
Mission Support	4,950	4,232	\$708,700	\$167 46	5,485	4,910	\$819,514	\$166 91								
Border Security Operations	22,847	21,087	\$3,453,503	\$163 77	23,645	21,232	\$3,586,901	\$168 94								
Trade and Travel Operations	21,450	19,874	\$2,946,585	\$148 26	19,084	17,719	\$2,930,162	\$165 37								
Integrated Operations	2,753	2,437	\$424,175	\$174 06	2,975	2,599	\$458,631	\$176 46								
Total	52,000	47,630	\$7,532,963	\$158.16	51,189	46,460	\$7,795,208	\$167.78							/ /	
Discretionary - Appropriation	52,000	47,630	\$7,532,963	\$158 16	51,189	46,460	\$7,795,208	\$167 78								

\* The FTE Rate calculation does not include Object Class 11 8-Special Personal Services Payments or 13 0-Benefits for Former Personnel

## Pay by Object Class

<b>Pay Object Classes</b> (Dollars in Thousands)	FY 2017 Enacted	FY 2018 President's Budget	FY 2019 OMB Submission	FY 2018 to FY 2019 Change
11.1 Full-time Permanent	\$4,103,699	\$4,383,587		
11.3 Other than Full-Time Permanent	\$21,547	\$5,947		
11.5 Other Personnel Compensation	\$941,254	\$933,020		
12.1 Civilian Personnel Benefits	\$2,466,463	\$2,472,645		
13.0 Benefits for Former Personnel	-	\$9		
Total - Personnel Compensation and Benefits	\$7,532,963	\$7,795,208		
Positions and FTE				
Positions - Civilian	52,000	51,189		
FTE - Civilian	47,630	46,460		

## **Operations and Support Permanent Positions by Grade – Appropriation**

Grades and Salary Range	FY 2017	FY 2018	FY 2019	<b>FY 2018 to FY</b>
(Dollars in Thousands)	Enacted	<b>President's Budget</b>	<b>OMB</b> Submission	2019 Change
Total, SES	153	153		
Total, EX	1	1		
GS-15	935	950		
GS-14	3,571	3,566		(5)
GS-13	9,854	9,703		
GS-12	30,321	29,447		
GS-11	2,422	2,326		
GS-9	1,656	1,591		
GS-8	39	36		
GS-7	1,638	1,651		
GS-6	321	318		
GS-5	518	872		
GS-4	37	41		
GS-3	22	22		
GS-2	5	5		
GS-1	1	1		
Other Graded Positions	506	506		
Total Permanent Positions	52,000	51,189		
Position Locations				
Headquarters	5,123	5,123		
U.S. Field	45,393	44,582		
Foreign Field	1,484	1,484		
Averages				
Average Personnel Costs, ES Positions	240,431	242,665		
Average Personnel Costs, GS Positions	143,304	150,960		
Average Grade, GS Positions	12	12		

# **Operations and Support Non Pay Budget Exhibits**

## **Non Pay Summary**

<b>Organization</b> (Dollars in Thousands)	FY 2017 Enacted	FY 2018 President's Budget	FY 2019 OMB Submission	FY 2018 to FY 2019 Total Changes
Mission Support	\$909,323	\$947,671		
Border Security Operations	\$886,940	\$949,200		
Trade and Travel Operations	\$1,238,578	\$1,280,655		
Integrated Operations	\$607,645	\$619,607		
Total	\$3,642,486	\$3,797,133		
Discretionary - Appropriation	\$3,642,486	\$3,797,133		

### Non Pay by Object Class

Non-Pay Object Classes	FY 2017	FY 2018	FY 2019	<b>FY 2018 to FY</b>
(Dollars in Thousands)	Enacted	<b>President's Budget</b>	<b>OMB</b> Submission	2019 Change
21.0 Travel and Transportation of Persons	\$141,787	\$134,500		
22.0 Transportation of Things	\$10,891	\$12,205		
23.1 Rental Payments to GSA	\$499,493	\$568,979		
23.2 Rental Payments to Others	\$47,505	\$50,367	(b)	( <b>5</b> )
23.3 Communications, Utilities, and Misc. Charges	\$124,646	\$117,429		
24.0 Printing and Reproduction	\$2,791	\$15,538		
25.1 Advisory and Assistance Services	\$38,341	\$31,534		
25.2 Other Services from Non-Federal Sources	\$1,399,936	\$1,289,202		
25.3 Other Goods and Services from Federal Sources	\$138,774	\$162,063		
25.4 Operation and Maintenance of Facilities	\$219,358	\$207,440		
25.6 Medical Care	\$5,010	\$10,582		
25.7 Operation and Maintenance of Equipment	\$333,257	\$415,980		
26.0 Supplies and Materials	\$295,423	\$307,268		
31.0 Equipment	\$321,097	\$415,163		
32.0 Land and Structures	\$61,065	\$55,938		
42.0 Insurance Claims and Indemnities	\$3,000	\$2,833		

**Operations and Support** 

91.0 Unvouchered	\$112	\$112	(b)(5)
Total - Non Pay Object Classes	\$3,642,486	\$3,797,133	(0)(3)

# **Operations and Support Supplemental Budget Justification Exhibits**

# **Offsetting Fee Exhibit**


<b>Offsetting Fee</b> Dollars in Thousands	FY 2017 Enacted	FY 2018 President's Budget	FY 2019 OMB Request	Increase/Decrease
	Amount	Amount	Amount	Amount
Global Entry	\$96,297	\$159,000	(b)	(5)
Total	\$96,297	\$159,000		(J)

Mission Support – PPA

### **Budget Comparison and Adjustments**

### **Comparison of Budget Authority and Request**

Organization	FY 2017 Enacted			Pro	FY 2( esident's	)18 s Budget	0	FY 20 MB Sub	)19 mission	FY 2018 to FY 2019 Total Changes		
(Dollars in Thousands)	Pos.	FTE	Amount	Pos.	FTE	Amount	Pos.	FTE	Amount	Pos.	FTE	Amount
Enterprise Services	3,607	3,001	\$1,348,591	4,071	3,555	\$1,460,254		11				
Office of Professional Responsibility	723	639	\$175,524	699	660	\$204,679						
Executive Leadership and Oversight	620	592	\$93,908	715	695	\$102,252						
Total	4,950	4,232	\$1,618,023	5,485	4,910	\$1,767,185						
Subtotal Discretionary - Appropriation	4,950	4,232	\$1,618,023	5,485	4,910	\$1,767,185						




<b>Budget Authority</b> (Dollars in Thousands)	FY 2017	FY 2018	FY 2019
Enacted/Request	\$1,618,023	\$1,767,185	\$1,929,393
Carryover and/or Recoveries (Actual/Estimates/Projections)	-		
Rescissions to Current Year/Budget Year	-	(h)	151
Net Sequestered Resources			(5)
Supplementals	-		
Total Budget Authority	\$1,618,023		
Collections – Reimbursable Resources	(h)(5)		
Total Budget Resources	- (0) (3)		
Obligations (Actual/Projections/Estimates)			
Personnel: Positions and FTE			
Enacted/Request Positions	4,950		
Enacted/Request FTE	4,232		
Onboard and Actual FTE; Includes Collections Reimbursable Reso	ources		
Onboard (Actual/Estimates/Projections)	(h)(5)		
FTE (Actual/Estimates/Projections)	-(0)(3)		

### Mission Support – PPA Budget Authority and Obligations

### Mission Support – PPA Summary of Budget Changes

Budget Formulation Activity (Dollars in Thousands)	Positions	FTE	Amount
FY 2017 Enacted	4,950	4,232	\$1,618,023
FY 2018 President's Budget	5,485	4,910	\$1,767,185
(b) (5)			



# Mission Support – PPA Personnel Compensation and Benefits


**Pay Summary** 

Organization	FY 2017 Enacted			FY 2018 President's Budget				FY 2019 OMB Submission			FY	FY 2018 to FY 2019 Total				
(Dollars in Thousands)	Pos.	FTE	Amount	Rate	Pos.	FTE	Amount	Rate	Pos.	FTE	Amount	Rate	Pos.	FTE	Amount	Rate
Enterprise Services	3,607	3,001	\$515,406	\$171 74	4,071	3,555	\$604,689	\$170 09			/1					
Office of Professional Responsibility	723	639	\$107,849	\$168 78	699	660	\$119,703	\$181 37								
Executive Leadership and Oversight	620	592	\$85,445	\$144 33	715	695	\$95,122	\$136 87								
Total	4,950	4,232	\$708,700	\$167.46	5,485	4,910	\$819,514	\$166.91								
Discretionary - Appropriation	4,950	4,232	\$708,700	\$167 46	5,485	4,910	\$819,514	\$166 91								

\* The FTE Rate calculation does not include Object Class 11 8-Special Personal Services Payments or 13 0-Benefits for Former Personnel

### Pay by Object Class

<b>Pay Object Classes</b> (Dollars in Thousands)	FY 2017 Enacted	FY 2018 President's Budget	FY 2019 OMB Submission	FY 2018 to FY 2019 Change
11.1 Full-time Permanent	\$451,641	\$526,521		
11.3 Other than Full-Time Permanent	\$12,456	\$2,462		
11.5 Other Personnel Compensation	\$16,089	\$14,101		
12.1 Civilian Personnel Benefits	\$228,514	\$276,421		
13.0 Benefits for Former Personnel	-	\$9		
Total - Personnel Compensation and Benefits	\$708,700	\$819,514		
Positions and FTE				
Positions - Civilian	4,950	5,485		
FTE - Civilian	4,232	4,910		



# Mission Support – PPA Non Pay Budget Exhibits

# **Non Pay Summary**

<b>Organization</b> (Dollars in Thousands)	FY 2017 Enacted	FY 2018 President's Budget	FY 2019 OMB Submission	FY 2018 to FY 2019 Total Changes
Enterprise Services	\$833,185	\$855,565		
Office of Professional Responsibility	\$67,675	\$84,976		
Executive Leadership and Oversight	\$8,463	\$7,130		
Total	\$909,323	\$947,671		
Discretionary - Appropriation	\$909,323	\$947,671		

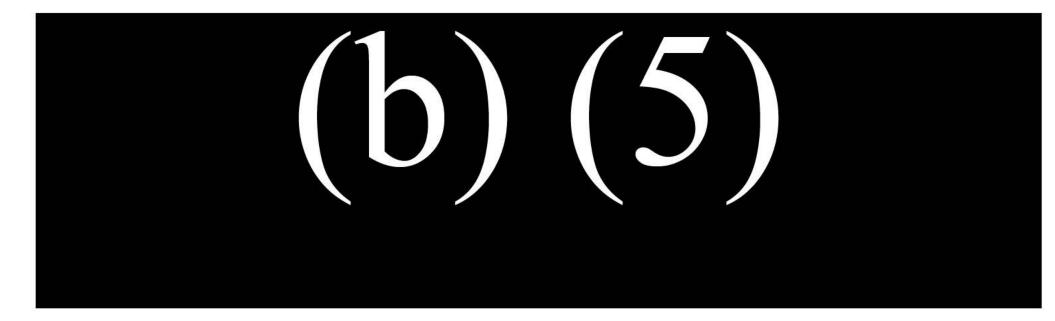
### Non Pay by Object Class

Non-Pay Object Classes	FY 2017	FY 2018	FY 2019	<b>FY 2018 to FY</b>
(Dollars in Thousands)	Enacted	<b>President's Budget</b>	<b>OMB</b> Submission	2019 Change
21.0 Travel and Transportation of Persons	\$22,926	\$24,650		
22.0 Transportation of Things	\$668	\$665		
23.1 Rental Payments to GSA	\$135,331	\$148,494		
23.2 Rental Payments to Others	\$283	\$320		
23.3 Communications, Utilities, and Misc. Charges	\$41,935	\$45,082		
24.0 Printing and Reproduction	\$2,637	\$2,694		
25.1 Advisory and Assistance Services	\$24,304	\$28,303		
25.2 Other Services from Non-Federal Sources	\$373,191	\$356,068		
25.3 Other Goods and Services from Federal Sources	\$71,263	\$67,997		
25.4 Operation and Maintenance of Facilities	\$44,315	\$37,567		
25.6 Medical Care	\$4,988	\$10,571		
25.7 Operation and Maintenance of Equipment	\$20,912	\$40,696		
26.0 Supplies and Materials	\$49,407	\$49,634		
31.0 Equipment	\$110,979	\$128,661		
32.0 Land and Structures	\$3,184	\$3,436		
42.0 Insurance Claims and Indemnities	\$3,000	\$2,833		
Total - Non Pay Object Classes	\$909,323	\$947,671		

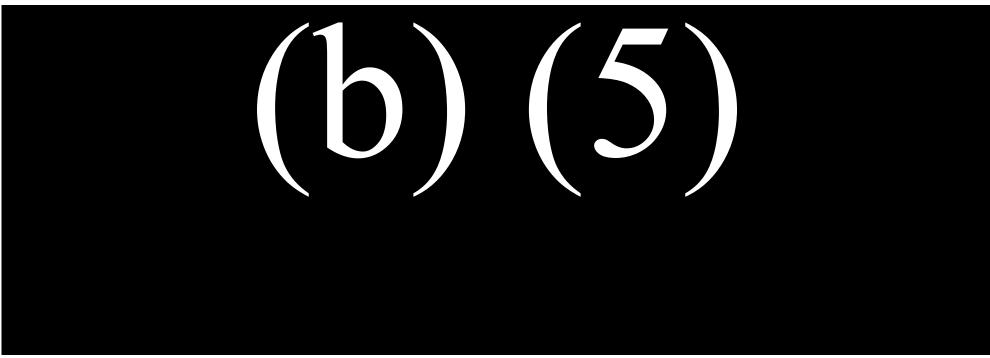
### Enterprise Services – PPA Level II


### Budget Comparison and Adjustments Comparison of Budget Authority and Request


Organization		FY 2017 Enacted		FY 2018 President's Budget			FY 2019 OMB Submission			FY 2018 to FY 2019 Total Changes		
(Dollars in Thousands)	Pos.	FTE	Amount	Pos.	FTE	Amount	Pos.	FTE	Amount	Pos.	FTE	Amount
Enterprise Services	3,607	3,001	\$1,348,591	4,071	3,555	\$1,460,254	4,183		/1			
Total	3,607	3,001	\$1,348,591	4,071	3,555	\$1,460,254	4,183		$(\mathbf{n})$			
Subtotal Discretionary - Appropriation	3,607	3,001	\$1,348,591	4,071	3,555	\$1,460,254	4,183				$\sim$	




Enterprise Services Funding Profile (\$ in Thousands)									
Office	FY 2017 Enacted	FY 2018 President's Budget	FY 2019 OMBJ	FY 2018 to FY 2019 Change					
Office of the Executive Assistant Commissioner	\$32,440	\$16,938							
Office of Accountability	\$8,457	\$12,899							
Office of Programming	\$250	\$746							
Office of Acquisition	\$82,198	\$87,732							
Office of Human Resources Management	\$215,571	\$240,157							
Office of Finance	\$62,669	\$66,002							
Office of Facilities & Asset Management	\$351,339	\$354,168							
Office of Information & Technology	\$489,356	\$567,401							
Office of Training and Development	\$49,553	\$55,269							
Working Capital Fund	\$56,225	\$58,942							
Joint Task Force	\$533	-							
Total	\$1,348,591	\$1,460,254							












Page 2122 of 3090





### Enterprise Services – PPA Level II Summary of Budget Changes

<b>Budget Formulation Activity</b> (Dollars in Thousands)	Positions	FTE	Amount
FY 2017 Enacted	3,607	3,001	\$1,348,591
FY 2018 President's Budget	4,071	3,555	\$1,460,254
(b) (5)			



### Enterprise Services – PPA Level II Personnel Compensation and Benefits

# **Pay Summary**

Organization		FY 20	017 Enacte	d	FY 2	2018 P	resident's I	Budget	FY	2019 (	OMB Subm	ission	FY	2018 1	to FY 2019	Total
(Dollars in Thousands)	Pos.	FTE	Amount	Rate	Pos.	FTE	Amount	Rate	Pos.	FTE	Amount	Rate	Pos.	FTE	Amount	Rate
Enterprise Services	3,607	3,001	\$515,406	\$171 74	4,071	3,555	\$604,689	\$170 09			(1					
Total	3,607	3,001	\$515,406	\$171.74	4,071	3,555	\$604,689	\$170.09				$\mathbf{n}$				
Discretionary - Appropriation	3,607	3,001	\$515,406	\$171 74	4,071	3,555	\$604,689	\$170 09					(			

\* The FTE Rate calculation does not include Object Class 11 8-Special Personal Services Payments or 13 0-Benefits for Former Personnel

## Pay by Object Class

<b>Pay Object Classes</b> (Dollars in Thousands)	FY 2017 Enacted	FY 2018 President's Budget	FY 2019 OMB Submission	FY 2018 to FY 2019 Change
11.1 Full-time Permanent	\$311,705	\$375,692		
11.3 Other than Full-Time Permanent	\$11,672	\$1,652		
11.5 Other Personnel Compensation	\$7,745	\$4,921		
12.1 Civilian Personnel Benefits	\$184,284	\$222,415		
13.0 Benefits for Former Personnel	-	\$9		
Total - Personnel Compensation and Benefits	\$515,406	\$604,689		
Positions and FTE				
Positions - Civilian	3,607	4,071		
FTE - Civilian	3,001	3,555		

	Pay Cost Drivers												
Leading Cost Drivers Dollars in Thousands	FY	FY 2017 Enacted			FY 2018 President's Budget			FY 2019 OMB Request			FY 2018 to FY 2019 Total Changes		
	FTE	Amount	Rate	FTE	Amount	Rate	FTE	Amount	Rate	FTE	Amount	Rate	
BaseInflation - Annualization CY 2018 Inflation (Pay & Health)Inflation - CY 2019 Inflation (Pay) @ 2.0%Inflation - CY 2019 Inflation (Health) @ 4.6%	592	\$85,445	144.33	695	\$95,122	136.87		h			5		
Enhancement - Mission Support Position Support of BPA and TFTEA Enhancements													
Transfer - IT Management to Chief Counsel													
Adjustments to Base Pay													
Total	592	\$85,445	144.33	695	\$95,122	136.87							
Base Inflation - Annualization CY2018 Inflation (Pay & Health) Inflation – CY 2019 Inflation (Pay) @ 2.0%	592	\$85,445	144.33	695	\$95,122	136.87							

## Enterprise Services – PPA Level II Non Pay Budget Exhibits

# **Non Pay Summary**


<b>Organization</b> (Dollars in Thousands)	FY 2017 Enacted	FY 2018 President's Budget	FY 2019 OMB Submission	FY 2018 to FY 2019 Total Changes
Enterprise Services	\$833,185	\$855,565	(1)	
Total	\$833,185	\$855,565	(n)	
Discretionary - Appropriation	\$833,185	\$855,565		


### Non Pay by Object Class

Non Pay Object Classes	FY 2017	FY 2018	FY 2019	<b>FY 2018 to FY</b>
(Dollars in Thousands)	Enacted	<b>President's Budget</b>	<b>OMB</b> Submission	2019 Change
21.0 Travel and Transportation of Persons	\$19,627	\$21,807		
22.0 Transportation of Things	\$547	\$544		
23.1 Rental Payments to GSA	\$135,331	\$148,494		
23.2 Rental Payments to Others	\$283	\$320		
23.3 Communications, Utilities, and Misc. Charges	\$40,916	\$44,095		
24.0 Printing and Reproduction	\$2,637	\$2,694		
25.1 Advisory and Assistance Services	\$24,304	\$28,303		
25.2 Other Services from Non-Federal Sources	\$306,626	\$273,115		
25.3 Other Goods and Services from Federal Sources	\$71,253	\$67,987		
25.4 Operation and Maintenance of Facilities	\$44,315	\$37,567		
25.6 Medical Care	\$4,988	\$10,571		_
25.7 Operation and Maintenance of Equipment	\$20,743	\$40,527		
26.0 Supplies and Materials	\$48,089	\$48,138		
31.0 Equipment	\$107,342	\$125,134		_
32.0 Land and Structures	\$3,184	\$3,436		
42.0 Insurance Claims and Indemnities	\$3,000	\$2,833		
Total - Non Pay Object Classes	\$833,185	\$855,565		

Operations	and	Support
------------	-----	---------

Non Pay Cost Drivers									
Leading Non Pay Cost-Drivers Dollars in Thousands	FY 2017 Enacted	FY 2018 President's Budget	FY 2019 OMB Request	FY 2018 to FY 2019 Total Changes					
IT Infrastructure	\$170,774	\$194,586							
Mission Support Facilities	\$195,043	\$202,094							
Enterprise License Agreements (software licenses)	\$51,464	\$51,464							
CBP Uniform Acquisition	\$41,899	\$42,256							
Other Costs	\$374,005	\$365,165							
Total - Non Pay Cost-Drivers	\$833,185	\$855,565							






Office of Professional Responsibility – PPA Level II

#### **Budget Comparison and Adjustments**

### **Comparison of Budget Authority and Request**

		FY 20	)17		FY 2			FY 20	)19	FY 2018 to FY 2019		
Organization	Enacted			Pr	esident's	s Budget	OMB Submission			Total Changes		
(Dollars in Thousands)	Pos.	Pos. FTE Amount		Pos.	FTE	Amount	Pos.	FTE	Amount	Pos.	FTE	Amount
Office of Professional Responsibility	723	639	\$175,524	699	660	\$204,679			(1)			
Total	723	639	\$175,524	699	660	\$204,679			(n)			
Subtotal Discretionary - Appropriation	723	639	\$175,524	699	660	\$204,679			$\langle \cdot \rangle$			





## Office of Professional Responsibility – PPA Level II Summary of Budget Changes

<b>Budget Formulation Activity</b> (Dollars in Thousands)	Positions	FTE	Amount
FY 2017 Enacted	723	639	\$175,524
FY 2018 President's Budget	699	660	\$204,679
(b) (5)			

## Office of Professional Responsibility – PPA Level II Personnel Compensation and Benefits

# **Pay Summary**

Organization	FY 2017 Enacted				FY 2018 President's Budget				FY 2019 OMB Submission				FY 2018 to FY 2019 Total			
(Dollars in Thousands)	Pos.	FTE	Amount	Rate	Pos.	FTE	Amount	Rate	Pos.	FTE	Amount	Rate	Pos.	FTE	Amount	Rate
Office of Professional Responsibility	723	639	\$107,849	\$168 78	699	660	\$119,703	\$181 37						<b>5</b> \		
Total	723	639	\$107,849	\$168.78	699	660	\$119,703	\$181.37				$\mathbf{n}$				
Discretionary - Appropriation	723	639	\$107,849	\$168 78	699	660	\$119,703	\$181 37				$\mathcal{O}$				

# Pay by Object Class

<b>Pay Object Classes</b> (Dollars in Thousands)	FY 2017 Enacted	FY 2018 President's Budget	FY 2019 OMB Submission	FY 2018 to FY 2019 Change
11.1 Full-time Permanent	\$76,100	\$80,338		
11.3 Other than Full-Time Permanent	\$181	\$210		
11.5 Other Personnel Compensation	\$7,100	\$8,111		
12.1 Civilian Personnel Benefits	\$24,468	\$31,044		
<b>Total - Personnel Compensation and Benefits</b>	\$107,849	\$119,703		
Positions and FTE				
Positions - Civilian	723	699		
FTE - Civilian	639	660		

			Pay	v Cost	Driver	S						
Leading Cost-Drivers Dollars in Thousands	FY 2017 Enacted			FY 2018 President's Budget			FY 2019 OMB Request			FY 2018 to FY 2019 Total Changes		
	FTE	Amount	Rate	FTE	Amount	Rate	FTE	Amount	Rate	FTE	Amount	Rate
Base	639	\$107,849	168.78	660	\$119,703	181.37						
Inflation - Annualization CY2018 Inflation (Pay & Health)												
Inflation - CY2019 Inflation (Pay) @ 2.0%												
Inflation - CY2019 Inflation (Health) @ 4.6%												
Annualization - FY2017 Title VI Border Patrol Agent Enhancement												
Transfer - IT Management to Professional Responsibility												
Adjustments to Base Pay												
Total	639	\$107,849	168 78	660	\$119,703	181 37						

# Office of Responsibility – PPA Level II Non Pay Budget Exhibits

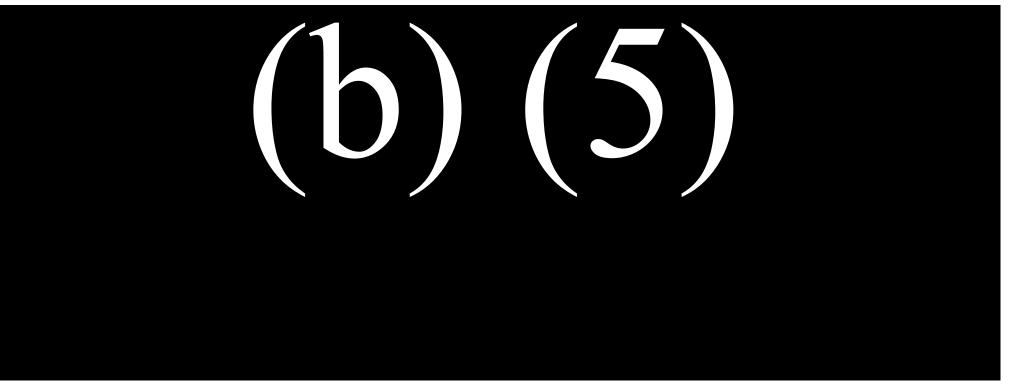
# **Non Pay Summary**

<b>Organization</b> (Dollars in Thousands)	FY 2017 Enacted	FY 2018 President's Budget	FY 2019 OMB Submission	FY 2018 to FY 2019 Total Changes
Office of Professional Responsibility	\$67,675	\$84,976	(1)	
Total	\$67,675	\$84,976	(h)	()
Discretionary - Appropriation	\$67,675	\$84,976		

## Non Pay by Object Class

<b>Non Pay Object Classes</b> (Dollars in Thousands)	FY 2017 Enacted	FY 2018 President's Budget	FY 2019 OMB Submission	FY 2018 to FY 2019 Change
21.0 Travel and Transportation of Persons	\$2,680	\$2,123		
22.0 Transportation of Things	\$118	\$118		
23.3 Communications, Utilities, and Misc. Charges	\$671	\$639		
25.2 Other Services from Non-Federal Sources	\$60,021	\$77,848		
25.3 Other Goods and Services from Federal Sources	-	-		
26.0 Supplies and Materials	\$958	\$1,131		
31.0 Equipment	\$3,227	\$3,117		
Total - Non Pay Object Classes	\$67,675	\$84,976		

Non Pay Cost Drivers										
Leading Non Pay Cost-Drivers Dollars in Thousands	FY 2017 Enacted	FY 2018 President's Budget	FY 2019 OMB Request	FY 2018 to FY 2019 Total Changes						
Background Investigation Contracts and Inter-Agency Agreements	\$40,617	\$52,131								
IT Operation & Maintenance	\$3,867	\$3,902								
Travel	\$3,192	\$3,294								
Polygraph Examinations Support Contract	\$2,622	\$2,624								
Other Costs	\$17,377	\$23,025								
Total - Non Pay Cost-Drivers	\$67,675	\$84,976								




**Executive Leadership and Oversight - PPA Level II** 

# **Budget Comparison and Adjustments**

#### **Comparison of Budget Authority and Request**

Organization	FY 2017 Enacted		FY 2018 President's Budget			FY 2019 OMB Submission			FY 2018 to FY 2019 Total Changes			
(Dollars in Thousands)	Pos.	FTE	Amount	Pos.	FTE	Amount	Pos.	FTE	Amount	Pos.	FTE	Amount
Executive Leadership and Oversight	620	592	\$93,908	715	695	\$102,252			(1)	(5		
Total	620	592	\$93,908	715	695	\$102,252			(n)			
Subtotal Discretionary - Appropriation	620	592	\$93,908	715	695	\$102,252						




Executive Leadership & Oversight Funding Profile										
(\$ in Thousands)										
Office	FY 2017 Enacted	FY 2018 President's Budget	FY 2019 OMBJ	FY 2018 to FY 2019 Change						
Office of the Commissioner	\$25,391	\$27,316								
Office of Congressional Affairs	\$2,635	\$3,190								
Office of Chief Counsel	\$50,820	\$55,607								
Office of Public Affairs	\$15,062	\$16,139								
Total	\$93,908	\$102,252								



CBP – O&S - 72

BW23 FOIA CBP 009081

Page 2139 of 3090



# Executive Leadership and Oversight – PPA Level II Summary of Budget Changes

Budget Formulation Activity (Dollars in Thousands)	Positions	FTE	Amount
FY 2017 Enacted	620	592	\$93,908
FY 2018 President's Budget	715	695	\$102,252
(b) (5)			

## Executive Leadership and Oversight – PPA Level II Personnel Compensation and Benefits

# **Pay Summary**

Organization		FY 20	)17 Enacte	d	FY 2	2018 P	resident's l	Budget	FY	2019 C	OMB Subm	nission	FY	2018 t	to FY 2019	Total
(Dollars in Thousands)	Pos.	FTE	Amount	Rate	Pos.	FTE	Amount	Rate	Pos.	FTE	Amount	Rate	Pos.	FTE	Amount	Rate
Executive Leadership and Oversight	620	592	\$85,445	\$144 33	715	695	\$95,122	\$136 87			ſ	1_ )				
Total	620	592	\$85,445	\$144.33	715	695	\$95,122	\$136.87				n)				
Discretionary - Appropriation	620	592	\$85,445	\$144 33	715	695	\$95,122	\$136 87	_				( )			

## Pay by Object Class

<b>Pay Object Classes</b> (Dollars in Thousands)	FY 2017 Enacted	FY 2018 President's Budget	FY 2019 OMB Submission	FY 2018 to FY 2019 Change
11.1 Full-time Permanent	\$63,836	\$70,491		
11.3 Other than Full-Time Permanent	\$603	\$600		
11.5 Other Personnel Compensation	\$1,244	\$1,069		
12.1 Civilian Personnel Benefits	\$19,762	\$22,962		
<b>Total - Personnel Compensation and Benefits</b>	\$85,445	\$95,122		
Positions and FTE				
Positions - Civilian	620	715		
FTE - Civilian	592	695		

Pay Cost Drivers									
Leading Pay Cost Drivers Dollars in Thousands	FY	2017 Enacte	ed FY		)18 President's	Budget	FY 2019 OMB Request		
	FTE	Amount	Rate	FTE	Amount	Rate	FTE	Amount	Rate
Base	592	\$85,445	144.33	695	\$95,122	136.87	(1		
Inflation - Annualization CY2018 Inflation (Pay & Health)									$\left( 5 \right)$
Inflation - CY2019 Inflation (Pay) @ 2.1%									
Inflation - CY2019 Inflation (Health) @ 4.6%									
Enhancement - Mission Support Position Support of BPA and TFTEA Enhancements									
Transfer - IT Management to Chief Counsel									
Adjustments to Base Pay									
Total	592	\$85,445	144.33	695	\$95,122	136.87			

# Executive Leadership and Oversight – PPA Level II Non Pay Budget Exhibits

# **Non Pay Summary**

<b>Organization</b> (Dollars in Thousands)	FY 2017 Enacted	FY 2018 President's Budget	FY 2019 OMB Submission	FY 2018 to FY 2019 Total Changes
Executive Leadership and Oversight	\$8,463	\$7,130	(1)	
Total	\$8,463	\$7,130	(h)	
Discretionary - Appropriation	\$8,463	\$7,130		


## Non Pay by Object Class


<b>Non Pay Object Classes</b> (Dollars in Thousands)	FY 2017 Enacted	FY 2018 President's Budget	FY 2019 OMB Submission	FY 2018 to FY 2019 Change
21.0 Travel and Transportation of Persons	\$619	\$720		
22.0 Transportation of Things	\$3	\$3		
23.3 Communications, Utilities, and Misc. Charges	\$348	\$348		
25.2 Other Services from Non-Federal Sources	\$6,544	\$5,105		
25.3 Other Goods and Services from Federal Sources	\$10	\$10		
25.7 Operation and Maintenance of Equipment	\$169	\$169		
26.0 Supplies and Materials	\$360	\$365		
31.0 Equipment	\$410	\$410		
Total - Non Pay Object Classes	\$8,463	\$7,130		

Non Pay Cost Drivers										
<b>Leading Non Pay Cost-Drivers</b> Dollars in Thousands	FY 2017 Enacted	FY 2018 President's Budget	FY 2019 OMB Request	FY 2018 to FY 2019 Total Changes						
Travel	\$792	\$908								
Public Affairs Contract Services	\$793	\$814								
CBP 2 0 Tracking System	\$637	\$640								
Commissioner's Office Contract Support	\$597	\$606								
Other Costs	\$5,644	\$4,162								
Total - Non Pay Cost-Drivers	\$8,463	\$7,130								

-

- -






**Border Security Operations - PPA** 

#### **Budget Comparison and Adjustments**

#### **Comparison of Budget Authority and Request**

		FY 2017 Enacted			FY 20		0	FY 20		FY 2018 to FY 2019			
Organization					President's Budget			MB Subi	nission	Total Changes			
(Dollars in Thousands)	Pos.	FTE	Amount	Pos.	FTE	Amount	Pos.	FTE	Amount	Pos.	FTE	Amount	
US Border Patrol	22,618	20,911	\$4,286,222	23,416	21,005	\$4,458,589			1 \				
Office of Training and Development	229	176	\$54,221	229	227	\$77,512			h		$\mathbf{A}$		
Total	22,847	21,087	\$4,340,443	23,645	21,232	\$4,536,101			$\mathbf{U}$				
Subtotal Discretionary - Appropriation	22,847	21,087	\$4,340,443	23,645	21,232	\$4,536,101							



<b>Budget Authority</b> (Dollars in Thousands)	FY 2017	FY 2018	FY 2019
Enacted/Request	\$4,340,443	\$4,536,101	(h)(5)
Carryover and/or Recoveries (Actual/Estimates/Projections)	-	-	(0)(3)
Rescissions to Current Year/Budget Year	-	-	
Net Sequestered Resources			
Supplementals	-	-	
Total Budget Authority	\$4,340,443	\$4,536,101	
Collections – Reimbursable Resources	\$3,413	\$3,413	
Total Budget Resources	\$4,343,856	\$4,539,514	
Obligations (Actual/Projections/Estimates)	\$4,343,856	\$4 539,514	
Personnel: Positions and FTE			
Enacted/Request Positions	22,847	23,645	
Enacted/Request FTE	21,087	21,232	
Onboard and Actual FTE; Includes Collections Reimbursable Resources			
Onboard (Actual/Estimates/Projections)	23 247	23,650	
FTE (Actual/Estimates/Projections)	21,669	21,237	

## Border Security Operations – PPA Budget Authority and Obligations

## Border Security Operations – PPA Summary of Budget Changes

Budget Formulation Activity (Dollars in Thousands)	Positions	FTE	Amount
FY 2017 Enacted	22,847	21,087	\$4,340,443
FY 2018 President's Budget	23,645	21,232	\$4,536,101
(b) (5)			


## **Border Security Operations – PPA Personnel Compensation and Benefits**

**Pay Summary** 

Organization		FY 20	)17 Enacte	d	FY 2018 President's Budget			FY 2019 OMB Submission			ission	FY 2018 to FY 2019 Total				
(Dollars in Thousands)	Pos.	FTE	Amount	Rate	Pos.	FTE	Amount	Rate	Pos.	FTE	Amount	Rate	Pos.	FTE	Amount	Rate
US Border Patrol	22,618	20,911	\$3,422,042	\$163 65	23,416	21,005	\$3,542,179	\$168 64			/1					
Office of Training and Development	229	176	\$31,461	\$178 76	229	227	\$44,722	\$197 01								
Total	22,847	21,087	\$3,453,503	\$163 77	23,645	21,232	\$3,586,901	\$168 94	-							
Discretionary - Appropriation	22,847	21,087	\$3,453,503	\$163 77	23,645	21,232	\$3,586,901	\$168 94								

## Pay by Object Class

<b>Pay Object Classes</b> (Dollars in Thousands)	FY 2017 Enacted	FY 2018 President's Budget	FY 2019 OMB Submission	FY 2018 to FY 2019 Change
11.1 Full-time Permanent	\$1,681,542	\$1,828,245		
11.3 Other than Full-Time Permanent	\$2,385	\$645		
11.5 Other Personnel Compensation	\$619,082	\$566,356		
12.1 Civilian Personnel Benefits	\$1,150,494	\$1,191,655		
<b>Total - Personnel Compensation and Benefits</b>	\$3,453,503	\$3,586,901		
Positions and FTE				
Positions - Civilian	22,847	23,645		
FTE - Civilian	21,087	21,232		



CBP – O&S - 83

BW23 FOIA CBP 009092

Page 2150 of 3090

## Border Security Operations – PPA Non Pay Budget Exhibits

# **Non Pay Summary**

<b>Organization</b> (Dollars in Thousands)	FY 2017 Enacted	FY 2018 President's Budget	FY 2019 OMB Submission	FY 2018 to FY 2019 Total Changes
US Border Patrol	\$864,180	\$916,410		
Office of Training and Development	\$22,760	\$32,790		
Total	\$886,940	\$949,200		
Discretionary - Appropriation	\$886,940	\$949,200		

## Non Pay by Object Class

<b>Non-Pay Object Classes</b> (Dollars in Thousands)	FY 2017 Enacted	FY 2018 President's Budget	FY 2019 OMB Submission	FY 2018 to FY 2019 Change
21.0 Travel and Transportation of Persons	\$28,707	\$31,785		
22.0 Transportation of Things	\$4,625	\$2,731		
23.1 Rental Payments to GSA	\$54,323	\$55,905		
23.2 Rental Payments to Others	\$21,819	\$23,311		
23.3 Communications, Utilities, and Misc. Charges	\$32,173			
25.1 Advisory and Assistance Services	\$2	\$2		
25.2 Other Services from Non-Federal Sources	\$346,436	\$259,355		
25.3 Other Goods and Services from Federal Sources	-	\$17		
25.4 Operation and Maintenance of Facilities	\$67,502	\$146,196		
25.7 Operation and Maintenance of Equipment	\$53,778	\$98,360		
26.0 Supplies and Materials	\$122,582	\$111,692		
31.0 Equipment	\$129,279	\$166,193		
32.0 Land and Structures	\$25,602	\$24,602		
91.0 Unvouchered	\$112	\$112		
Total - Non Pay Object Classes	\$886,940	\$949,200		

#### US Border Patrol – PPA Level II

#### **Budget Comparison and Adjustments**

#### **Comparison of Budget Authority and Request**

		FY 2017			FY 2			FY 20		FY 2018 to FY 2019			
Organization		Enacted			President's Budget			MB Subi	nission	Total Changes			
(Dollars in Thousands)	Pos.	FTE	Amount	Pos.	FTE	Amount	Pos.	FTE	Amount	Pos.	FTE	Amount	
Operations	22,618	20,911	\$3,715,004	23,416	21,005	\$3,787,694		1	1 \				
Assets and Support	-	-	\$571,218	-	-	\$670,895			$\mathbf{h}$				
Total	22,618	20,911	\$4,286,222	23,416	21,005	\$4,458,589			$\mathbf{U}$				
Subtotal Discretionary - Appropriation	22,618	20,911	\$4,286,222	23,416	21,005	\$4,458,589							

#### **PPA Level II Description:**

The FY 2019 Budget \$4,8B; 21,697 FTE; and 24,299 positions for the US Border Patrol Level II PPA. This represents an increase of \$326.1M above the FY 2018 President's Budget.

CBP protects the Nation through the coordinated use of integrated air and marine forces to detect, interdict, and prevent acts of terrorism and the unlawful movement of people, illegal drugs, and other contraband toward or across the borders of the United States. The activities funded in this PPA contribute to securing America's southern, northern, and coastal borders. Through the coordinated use of operational capabilities and assets of the USBP and AMO, CBP prevents terrorists and terrorist weapons, illegal aliens, smugglers, narcotics, and other contraband from moving across the borders of the United States.

The funds included in this PPA support risk management as the core of CBP's border operations. Through enhanced situational awareness and intelligence (information); coordinated operations with Federal, state, local and international partners (integration); and the ability to respond quickly to changing threats (rapid response), CBP will be able to put the greatest capabilities in place to combat the threats. The FY 2019 funding additionally provides logistics and sustainment support, as well as asset management for multiple CBP acquisition programs. The resources will support the operation and maintenance of the Integrated Logistics Support System (ILSS)/Maximo

# US Border Patrol – PPA Level II Summary of Budget Changes

<b>Budget Formulation Activity</b> (Dollars in Thousands)	Positions	FTE	Amount
FY 2017 Enacted	22,618	20,911	\$4,286,222
FY 2018 President's Budget	23,416	21,005	\$4,458,589
(b) (5)	23,110	21,003	ΨΤ,ΤΟΟ,309

## US Border Patrol – PPA Level II Personnel Compensation and Benefits

## **Pay Summary**

Organization		FY 2	017 Enacte	ed FY 2018 President's Budget FY 2019 OMB Submission			ission	FY 2018 to FY 2019 Total			Total					
(Dollars in Thousands)	Pos.	FTE	Amount	Rate	Pos.	FTE	Amount	Rate	Pos.	FTE	Amount	Rate	Pos.	FTE	Amount	Rate
Operations	22,618	20,911	\$3,422,042	\$163 65	23,416	21,005	\$3,542,179	\$168 64			(	1				
Total	22,618	20,911	\$3,422,042	\$163.65	23,416	21,005	\$3,542,179	\$168.64				h				
Discretionary - Appropriation	22,618	20,911	\$3,422,042	\$163 65	23,416	21,005	\$3,542,179	\$168 64				$\boldsymbol{\mathcal{O}}$				

# Pay by Object Class

<b>Pay Object Classes</b> (Dollars in Thousands)	FY 2017 Enacted	FY 2018 President's Budget	FY 2019 OMB Submission	FY 2018 to FY 2019 Change
11.1 Full-time Permanent	\$1,665,501	\$1,801,688		
11.3 Other than Full-Time Permanent	\$2,385	\$645		
11.5 Other Personnel Compensation	\$614,930	\$563,378		
12.1 Civilian Personnel Benefits	\$1,139,226	\$1,176,468		
<b>Total - Personnel Compensation and Benefits</b>	\$3,422,042	\$3,542,179		
Positions and FTE				
Positions - Civilian	22,618	23,416		
FTE - Civilian	20,911	21,005		

# US Border Patrol – PPA Level II Non Pay Budget Exhibits

# **Non Pay Summary**

<b>Organization</b> (Dollars in Thousands)	FY 2017 Enacted	FY 2018 President's Budget	FY 2019 OMB Submission	FY 2018 to FY 2019 Total Changes
Operations	\$292,962	\$245,515		
Assets and Support	\$571,218	\$670,895		
Total	\$864,180	\$916,410		
Discretionary - Appropriation	\$864,180	\$916,410		

## Non Pay by Object Class

Non-Pay Object Classes	FY 2017	FY 2018	FY 2019	<b>FY 2018 to FY</b>
(Dollars in Thousands)	Enacted	<b>President's Budget</b>	<b>OMB</b> Submission	2019 Change
21.0 Travel and Transportation of Persons	\$20,625	\$19,938		
22.0 Transportation of Things	\$4,301	\$2,731		
23.1 Rental Payments to GSA	\$54,323	\$55,905		
23.2 Rental Payments to Others	\$21,819	\$23,311		
23.3 Communications, Utilities, and Misc. Charges	\$32,046	\$28,805		
25.1 Advisory and Assistance Services	\$2	\$2		
25.2 Other Services from Non-Federal Sources	\$334,807	\$242,486		
25.3 Other Goods and Services from Federal Sources	-	\$17		
25.4 Operation and Maintenance of Facilities	\$67,502	\$146,196		
25.7 Operation and Maintenance of Equipment	\$53,778	\$98,360		
26.0 Supplies and Materials	\$121,228	\$109,726		
31.0 Equipment	\$128,035	\$164,219		
32.0 Land and Structures	\$25,602	\$24,602		
91.0 Unvouchered	\$112	\$112		
Total - Non Pay Object Classes	\$864,180	\$916,410		

#### **Operations – PPA Level III**

#### **Budget Comparison and Adjustments**

#### **Comparison of Budget Authority and Request**


Organization		FY 20 Enact		Pro	FY 20 esident's	18 Budget	0	FY 2 MB Sub	019 omission		2018 to Fotal Ch	FY 2019 anges
(Dollars in Thousands)	Pos.	FTE	Amount	Pos.	FTE	Amount	Pos.	FTE	Amount	Pos.	FTE	Amount
Operations	22,618	20,911	\$3,715,004	23,416	21,005	\$3,787,694			(1)			
Total	22,618	20,911	\$3,715,004	23,416	21,005	\$3,787,694			(n)	$(\mathbf{S})$		
Subtotal Discretionary - Appropriation	22,618	20,911	\$3,715,004	23,416	21,005	\$3,787,694			$(\mathbf{U})$			

#### **PPA Level III Description**

The FY 2019 Budget \$4.1B; 21,697; and 24,299 positions in FY 2019 for the Border Patrol Operations Level III PPA. This funding represents an increase of \$266.4M above the FY 2018 President's Budget.

This PPA funds the following USBP program areas:

Border Patrol Operations Funding Profile (\$ in Thousands)											
Program Name	FY 2017 Enacted	FY 2018 President's Budget	FY 2019 OMBJ	FY 2018 to FY 2019 Change							
Patrol, Surveillance, & Interdiction	\$2,755,529	\$2,859,672									
Enforcement Processing, Adjudication, & Resolution	\$213,570	\$195,558									
Intelligence Collection and Gathering	\$152,804	\$157,027									
Domain Awareness and Interdiction	\$23,845	\$24,502									
Mission Support Functions	\$569,256	\$550,935									
Total	\$3,715,004	\$3,787,694									



BW23 FOIA CBP 009098

Page 2156 of 3090


# (b) (5)

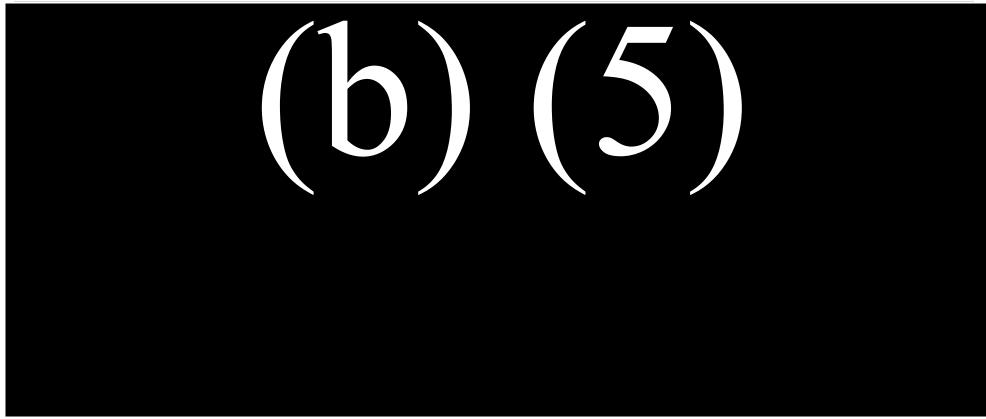
CBP – O&S - 90

BW23 FOIA CBP 009099

Page 2157 of 3090

#### **Border Security Operations - PPA**





# **Operations – PPA Level III Summary of Budget Changes**

<b>Budget Formulation Activity</b> (Dollars in Thousands)	Positions	FTE	Amount
FY 2017 Enacted	22,618	20,911	\$3,715,004
FY 2018 President's Budget	23,416	21,005	\$3,787,694
(b)(5)			

## **Operations – PPA Level III Personnel Compensation and Benefits**

# **Pay Summary**

Organization		FY 2017 Enacted F			FY	FY 2018 President's Budget			FY 2019 OMB Submission			FY	FY 2018 to FY 2019 Total			
(Dollars in Thousands)	Pos.	FTE	Amount	Rate	Pos.	FTE	Amount	Rate	Pos.	FTE	Amount	Rate	Pos.	FTE	Amount	Rate
Operations	22,618	20,911	\$3,422,042	\$163 65	23,416	21,005	\$3,542,179	\$168 64			(1					
Total	22,618	20,911	\$3,422,042	\$163.65	23,416	21,005	\$3,542,179	\$168.64				$\mathbf{n}$				
Discretionary - Appropriation	22,618	20,911	\$3,422,042	\$163 65	23,416	21,005	\$3,542,179	\$168 64	-			)				

# Pay by Object Class

<b>Pay Object Classes</b> (Dollars in Thousands)	FY 2017 Enacted	FY 2018 President's Budget	FY 2019 OMB Submission	FY 2018 to FY 2019 Change
11.1 Full-time Permanent	\$1,665,501	\$1,801,688		
11.3 Other than Full-Time Permanent	\$2,385	\$645		
11.5 Other Personnel Compensation	\$614,930	\$563,378		
12.1 Civilian Personnel Benefits	\$1,139,226	\$1,176,468		
<b>Total - Personnel Compensation and Benefits</b>	\$3,422,042	\$3,542,179		
Positions and FTE				
Positions - Civilian	22,618	23,416		
FTE - Civilian	20,911	21,005		

	P	Pay Cost	Drivers	5					
Leading Pay Cost Drivers	FY	2017 Enacted	FY 2018	President's B	udget	FY 2	019 OMB Req	uest	
Dollars in Thousands	FTE	Amount	Rate	FTE	Amount	Rate	FTE	Amount	Rate
Base	20,911	\$3,422,042	163.65	21,005	\$3,542,179	168.64	/1		
Inflation - Annualization CY2018 Inflation (Pay & Health)							Ih		
Inflation - CY2019 Inflation (Pay) @ 2.0%									
Inflation - CY2019 Inflation (Health) @ 4.6%									
Annualization FY2017 Title VI Border Patrol Agent Enhancement									
Non-Recur - FY2017 Title VI Border Patrol Agent Enhancement									
Enhancement - Border Patrol Agent Mobility - relocation and retention									
Enhancement - Border Patrol Agents and associated support									
Adjustments to Base Pay									
Total	20,911	\$3,422,042	163.65	21,005	\$3,542,179	168.64			

# **Operations – PPA Level III Non Pay Budget Exhibits**


# **Non Pay Summary**

<b>Organization</b> (Dollars in Thousands)	FY 2017 Enacted	FY 2018 President's Budget	FY 2019 OMB Submission	FY 2018 to FY 2019 Total Changes
Operations	\$292,962	\$245,515	$(1_{-})$	
Total	\$292,962	\$245,515	(n)	
Discretionary - Appropriation	\$292,962	\$245,515		

## Non Pay by Object Class

<b>Non Pay Object Classes</b> (Dollars in Thousands)	FY 2017 Enacted	FY 2018 President's Budget	FY 2019 OMB Submission	FY 2018 to FY 2019 Change
21.0 Travel and Transportation of Persons	\$19,105	\$18,868		
22.0 Transportation of Things	\$4,301	\$2,551		
23.2 Rental Payments to Others	\$9,901	\$9,901		
23.3 Communications, Utilities, and Misc. Charges	\$8,158	\$8,299		
25.1 Advisory and Assistance Services	\$2	\$2		
25.2 Other Services from Non-Federal Sources	\$36,582	\$6,197		
25.3 Other Goods and Services from Federal Sources	-	\$17		
25.7 Operation and Maintenance of Equipment	\$24,808	\$7,291		
26.0 Supplies and Materials	\$120,620	\$109,118		
31.0 Equipment	\$69,373	\$83,159		
91.0 Unvouchered	\$112	\$112		
Total - Non Pay Object Classes	\$292,962	\$245,515		

	Non Pay Cost	Drivers		
Leading Non Pay Cost-Drivers Dollars in Thousands	FY 2017 Enacted	FY 2018 President's Budget	FY 2019 OMB Request	FY 2018 to FY 2019 Total Changes
Business Support - Assets & Logistics	\$191,214	\$190,612		
Line Watch	\$32,646	\$22,954		
Detention/Booking/Prosecution Support	\$3,800	\$3,800		
Canine Patrol Inspection	\$5,301	\$5,301		
IT Management	\$4,530	\$4,530		
Other	\$55,471	\$18,318		
Total - Non Pay Cost-Drivers	\$292,962	\$245,515		





#### Assets and Support – PPA Level III

#### **Budget Comparison and Adjustments**

#### **Comparison of Budget Authority and Request**

Organization		FY 20 Enac		Pr	FY 20 esident's	)18 Budget	0	FY 2 MB Sub	019 mission		2018 to Гotal Cl	FY 2019 anges
(Dollars in Thousands)	Pos.	FTE	Amount	Pos.	FTE	Amount	Pos.	FTE	Amount	Pos.	FTE	Amount
Assets and Support	-	-	\$571,218	-	-	\$670,895			(1)			
Total	-	-	\$571,218	-	-	\$670,895			(h)			
Subtotal Discretionary - Appropriation	-	-	\$571,218	-	-	\$670,895						

#### **PPA Level III Description**

The FY 2019 Budget includes \$730.6M, 0 FTE, and 0 positions for the Assets and Support Level III PPA. This represents an increase of \$59.7M over the FY 2018 President's Budget.

This PPA provides funding for asset and acquisition management for the USBP and its associated IT support, facilities and vehicles.

Assets & Support Funding Profile (\$ in Thousands)										
Program Area	FY 2017 Enacted	FY 2018 President's Budget	FY 2019 OMBJ	FY 2018 to FY 2019 Change						
Asset & Acquisition Management	\$344,482	\$461,613	(1)							
USBP Facilities	\$176,423	\$239,592	(h)							
USBP Vehicles	\$50,313	\$60,313								
Total	\$571,218	\$761,518								


#### **Border Security Operations - PPA**


Operations and Support		Border Security Operations - PPA		
1- Year Funding	FY 2018 President's Budget	Adjustments &Enhancements	FY 2019 OMBJ	
BP Facilities Rent	\$73,398			
Transportation	\$45,196			
Border Patrol Enforcement System (BPES)	\$34,860			
Mobile Asset Program (MAP)	\$73,200		(5)	
Unattended Ground Sensor (UGS)	\$3,000			
Assets & Support Total 1-Year Total	\$229,654			
3-Year Funding				
BP Facilities MRO	\$166,194			
Tactical Infrastructure	\$106,366			
TACCOM Modernization	\$24,807			
Integrated Fixed Towers	\$22,395			
Remote Video Surveillance System	\$19,968			
Remote Surveillance	\$17,752			
Mobile Surveillance Capability	\$16,228			
Block 1 Maintenance	\$13,282			
Northern Border RVSS	\$8,015			
Integrated Logistics Support Systems	\$3,627			
Mobile Video Surveillance System	\$3,238			
Mobile Surveillance	\$3,206			
Policy, Planning, and Governance	\$1,298			
BP Facilities PRTF Plan Management	\$961			
Unattended Ground Sensors	\$240			
Tactical Aerostats	\$34,625			
Assets & Support 3-Year Total	\$441,241			
Assets & Support Total	\$670,895			


#### Asset and Acquisition Management


#### **Transportation**


The FY 2019 Budget provides for an integrated system of contracted services to support detainees on the Southwest Border, including transportation











## Assets and Support – PPA Level III Summary of Budget Changes

<b>Budget Formulation Activity</b> (Dollars in Thousands)	Positions	FTE	Amount
FY 2017 Enacted	-	-	\$571,218
FY 2018 President's Budget	-	-	\$670,895
(b) (5)			

# Assets and Support – PPA Level III Non Pay Budget Exhibits

# **Non Pay Summary**


<b>Organization</b> (Dollars in Thousands)	FY 2017 Enacted	FY 2018 President's Budget	FY 2019 OMB Submission	FY 2018 to FY 2019 Total Changes
Assets and Support	\$571,218	\$670,895		
Total	\$571,218	\$670,895	(b)	
Discretionary - Appropriation	\$571,218	\$670,895		$(\mathbf{U})$

### Non Pay by Object Class

<b>Non Pay Object Classes</b> (Dollars in Thousands)	FY 2017 Enacted	FY 2018 President's Budget	FY 2019 OMB Submission	FY 2018 to FY 2019 Change
21.0 Travel and Transportation of Persons	\$1,520	\$1,070		
22.0 Transportation of Things	-	\$180		
23.1 Rental Payments to GSA	\$54,323	\$55,905		
23.2 Rental Payments to Others	\$11,918	\$13,410		
23.3 Communications, Utilities, and Misc. Charges	\$23,888	\$20,506		
25.2 Other Services from Non-Federal Sources	\$298,225	\$236,289		
25.4 Operation and Maintenance of Facilities	\$67,502	\$146,196		
25.7 Operation and Maintenance of Equipment	\$28,970	\$91,069		
26.0 Supplies and Materials	\$608	\$608		
31.0 Equipment	\$58,662	\$81,060		
32.0 Land and Structures	\$25,602	\$24,602		
Total - Non Pay Object Classes	\$571,218	\$670,895		

<b>Operations</b> an	d Support
----------------------	-----------

Non Pay Cost Drivers										
Leading Non Pay Cost-Drivers Dollars in Thousands	FY 2017 Enacted	FY 2018 President's Budget	FY 2019 OMB Request	FY 2018 to FY 2019 Total Changes						
Border Patrol Facilities	\$176,423	\$239,592								
Tactical Infrastructure	\$74,948	\$106,366								
Border Patrol Vehicles	\$50,313	\$73,200								
Border Patrol Enforcement Systems	\$34,810	\$34,860								
Other Costs	\$234,724	\$216,877								
Total - Non Pay Cost-Drivers	\$571,218	\$670,895								






**Office of Training and Development – PPA Level II** 

### **Budget** Comparison and Adjustments

## **Comparison of Budget Authority and Request**

Organization	FY 2017 Enacted			Pr	FY 20 esident's	18 Budget	0	FY 2 MB Sul	019 omission	FY 2018 to FY 2019 Total Changes		
(Dollars in Thousands)	Pos.	FTE	Amount	Pos.	FTE	Amount	Pos.	FTE	Amount	Pos.	FTE	Amount
Office of Training and Development	229	176	\$54,221	229	227	\$77,512			(1)	11	- >	
Total	229	176	\$54,221	229	227	\$77,512			(n)			
Subtotal Discretionary - Appropriation	229	176	\$54,221	229	227	\$77,512			$(\mathbf{U})$	(-	)	



#### Types of Training Programs Funded under this PPA

Program	Seats Filled for FY 2017	Training Seats Planned FY 2018	Seats Projected FY 2019
Basic Training	703	1,200	
Driver Training	405	408	(h) (5)
BP Operations/Planning	376	420	
Canine	591	648	
Special Operations Groups	1,131	1,297	
Riverine Training	152	240	
Instructor Training	174	248	
Total	3,532	4,461	

# Office of Training and Development – PPA Level II Summary of Budget Changes

<b>Budget Formulation Activity</b> (Dollars in Thousands)	Positions	FTE	Amount
FY 2017 Enacted	229	176	\$54,221
FY 2018 President's Budget	229	227	\$77,512
(b) (5)			

### Office of Training and Development – PPA Level II Personnel Compensation and Benefits

### **Pay Summary**

Organization		FY 2	017 Enacte	d	FY 2	2018 P	resident's l	Budget	FY	2019 (	OMB Subm	nission	FY	′ 2018 t	o FY 2019	Total
(Dollars in Thousands)	Pos.	FTE	Amount	Rate	Pos.	FTE	Amount	Rate	Pos.	FTE	Amount	Rate	Pos.	FTE	Amount	Rate
Office of Training and Development	229	176	\$31,461	\$178 76	229	227	\$44,722	\$197 01			(	1 \				
Total	229	176	\$31,461	\$178.76	229	227	\$44,722	\$197.01				h)				
Discretionary - Appropriation	229	176	\$31,461	\$178 76	229	227	\$44,722	\$197 01				$\boldsymbol{\mathcal{O}}$	(			

## Pay by Object Class

<b>Pay Object Classes</b> (Dollars in Thousands)	FY 2017 Enacted	FY 2018 President's Budget	FY 2019 OMB Submission	FY 2018 to FY 2019 Change
11.1 Full-time Permanent	\$16,041	\$26,557		
11.5 Other Personnel Compensation	\$4,152	\$2,978		
12.1 Civilian Personnel Benefits	\$11,268	\$15,187		
<b>Total - Personnel Compensation and Benefits</b>	\$31,461	\$44,722		
Positions and FTE				
Positions - Civilian	229	229		
FTE - Civilian	176	227		

### **Pay Cost Drivers**

Leading Pay Cost Drivers	FY	2017 Enacted		FY 2018	President's Budg	get	FY 2019 OMBJ
Dollars in Thousands	FTE	Amount	Rate	FTE	Amount	Rate	
Base	176	\$31,461	178.76	227	\$44,722	197.01	
Inflation - Annualization CY2018 Inflation (Pay & Health)							
Inflation - CY2019 Inflation (Pay) @ 2.0%							
Inflation - CY2019 Inflation (Health) @ 4.6%							
Adjustments to Base Pay							
Total	176	\$31,461	178.76	227	\$44,722	197.01	

## Office and Training and Development – PPA Level II Non Pay Budget Exhibits

## **Non Pay Summary**

<b>Organization</b> (Dollars in Thousands)	FY 2017 Enacted	FY 2018 President's Budget	FY 2019 OMB Submission	FY 2018 to FY 2019 Total Changes
Office of Training and Development	\$22,760	\$32,790	(1)	$( \boldsymbol{\varsigma} )$
Total	\$22,760	\$32,790	(n)	
Discretionary - Appropriation	\$22,760	\$32,790		

### Non Pay by Object Class

<b>Non Pay Object Classes</b> (Dollars in Thousands)	FY 2017 Enacted	FY 2018 President's Budget	FY 2019 OMB Submission	FY 2018 to FY 2019 Change
21.0 Travel and Transportation of Persons	\$8,082	\$11,847		
22.0 Transportation of Things	\$324	-		
23.3 Communications, Utilities, and Misc. Charges	\$127	\$134		
25.2 Other Services from Non-Federal Sources	\$11,629	\$16,869		
26.0 Supplies and Materials	\$1,354	\$1,966		
31.0 Equipment	\$1,244	\$1,974		
Total - Non Pay Object Classes	\$22,760	\$32,790		

<b>Operations and Support</b>		

Non Pay Cost Drivers											
Leading Non Pay Cost-Drivers Dollars in Thousands	FY 2017 Enacted	FY 2018 President's Budget	FY 2019 OMB Request	FY 2018 to FY 2019 Total Changes							
BPA Basic Training Program	\$6,549	\$15,528									
Special Operations Group (SOG) Training Program	\$4,013	\$4,013									
Canine Training Program	\$2,461	\$2,502									
Canine Dog Procurements	\$1,674	\$1,800									
Other Costs	\$8,063	\$8,947									
Total - Non Pay Cost-Drivers	\$22,760	\$32,790									

· D ·

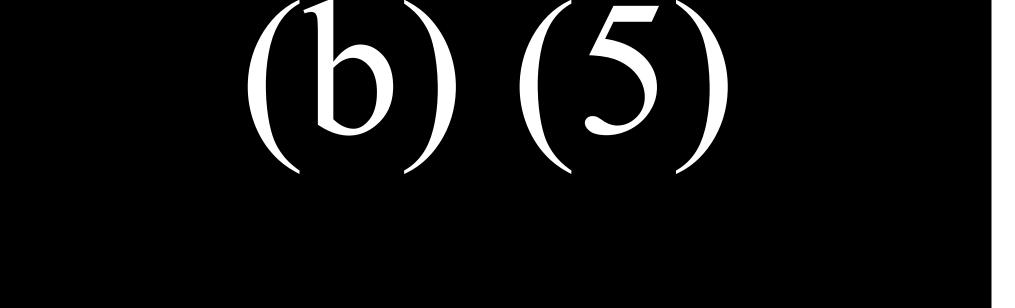


Trade and Travel Operations - PPA

### **Budget Comparison and Adjustments**

### **Comparison of Budget Authority and Request**

Ourseringtion		FY 2017 Excepted			FY 20		0	FY 2		FY 2018 to FY 2019 Total Changes		
<b>Organization</b> (Dollars in Thousands)	EnactedPos.FTEAmount			Pr Pos.	esident's FTE	Amount	Pos.	MB Sub FTE	mission Amount	Pos.	FTE	hanges Amount
Office of Field Operations	20,323	18,846	\$3,942,479	17,873	16,565	\$3,900,330		11		/		
Office of Trade	891	859	\$192,330	1,005	954	\$263,301						
Office of Training and Development	236	169	\$50,354	206	200	\$47,186						
Total	21,450	19,874	\$4,185,163	19,084	17,719	\$4,210,817						
Subtotal Discretionary - Appropriation	21,450	19,874	\$4,185,163	19,084	17,719	\$4,210,817						



<b>Budget Authority</b> (Dollars in Thousands)	FY 2017	FY 2018	FY 2019
Enacted/Request	\$4,185,163	\$4,210,817	(h)(5)
Carryover and/or Recoveries (Actual/Estimates/Projections)		2.7	(0)
Rescissions to Current Year/Budget Year	( <u>1</u> )	5125	
Net Sequestered Resources	-		
Supplementals		35	
Total Budget Authority	\$4,185,163	\$4,210,817	
Collections – Reimbursable Resources	\$2,141,762	\$2,141,762	
Total Budget Resources	\$6,326,925	\$6,352,579	
Obligations (Actual/Projections/Estimates)	\$6,326,925	\$6,352,579	
Personnel: Positions and FTE			
Enacted/Request Positions	21,450	19,084	
Enacted/Request FTE	19,874	17,719	
Onboard and Actual FTE; Includes Collections - Reimbursable Res	ources		
Onboard (Actual/Estimates/Projections)	21,205	29,247	
FTE (Actual/Estimates/Projections)	20,429	27,882	

### Trade and Travel Operations – PPA Budget Authority and Obligations

# Trade and Travel Operations – PPA Summary of Budget Changes

<b>Budget Formulation Activity</b> (Dollars in Thousands)	Positions	FTE	Amount
FY 2017 Enacted	21,450	19,874	\$4,185,163
FY 2018 President's Budget	19,084	17,719	\$4,210,817
(b) (5)			


## Trade and Travel Operations – PPA Personnel Compensation and Benefits

### **Pay Summary**

Organization	FY 2017 Enacted			FY 2018 President's Budget			FY 2019 OMB Submission			FY 2018 to FY 2019 Total						
(Dollars in Thousands)	Pos.	FTE	Amount	Rate	Pos.	FTE	Amount	Rate	Pos.	FTE	Amount	Rate	Pos.	FTE	Amount	Rate
Office of Field Operations	20,323	18,846	\$2,800,284	\$148 59	17,873	16,565	\$2,756,572	\$166 41			11					
Office of Trade	891	859	\$121,559	\$141 51	1,005	954	\$148,760	\$155 93						6		
Office of Training and Development	236	169	\$24,742	\$146 4	206	200	\$24,830	\$124 15								
Total	21,450	19,874	\$2,946,585	\$148.26	19,084	17,719	\$2,930,162	\$165.37								
Discretionary - Appropriation	21,450	19,874	\$2,946,585	\$148 26	19,084	17,719	\$2,930,162	\$165 37								

## Pay by Object Class

<b>Pay Object Classes</b> (Dollars in Thousands)	FY 2017 Enacted	FY 2018 President's Budget	FY 2019 OMB Submission	FY 2018 to FY 2019 Change
11.1 Full-time Permanent	\$1,710,889	\$1,761,796		
11.3 Other than Full-Time Permanent	\$6,164	\$2,343		
11.5 Other Personnel Compensation	\$259,475	\$305,061		
12.1 Civilian Personnel Benefits	\$970,057	\$860,962		
<b>Total - Personnel Compensation and Benefits</b>	\$2,946,585	\$2,930,162		
Positions and FTE				
Positions - Civilian	21,450	19,084		
FTE - Civilian	19,874	17,719		



## Trade and Travel Operations – PPA Non Pay Budget Exhibits

# **Non Pay Summary**

<b>Organization</b> (Dollars in Thousands)	FY 2017 Enacted	FY 2018 President's Budget	FY 2019 OMB Submission	FY 2018 to FY 2019 Total Changes
Office of Field Operations	\$1,142,195	\$1,143,758		
Office of Trade	\$70,771	\$114,541		
Office of Training and Development	\$25,612	\$22,356		
Total	\$1,238,578	\$1,280,655		
Discretionary - Appropriation	\$1,238,578	\$1,280,655		

## Non Pay by Object Class

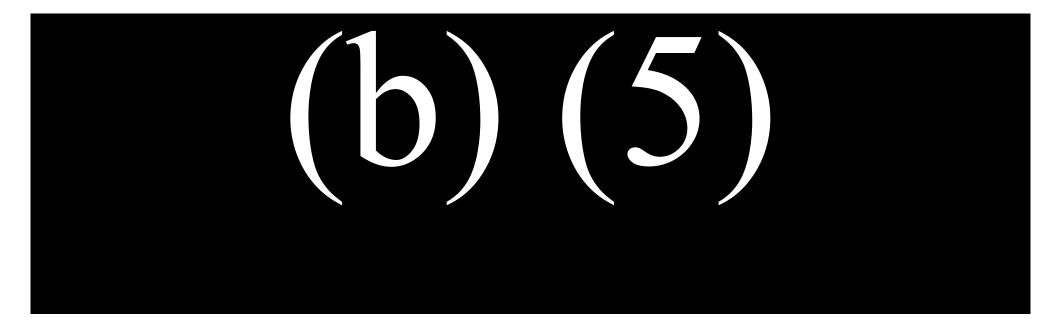
<b>Non-Pay Object Classes</b> (Dollars in Thousands)	FY 2017 Enacted	FY 2018 President's Budget	FY 2019 OMB Submission	FY 2018 to FY 2019 Change
21.0 Travel and Transportation of Persons	\$63,113	\$47,801		
22.0 Transportation of Things	\$2,879	\$4,078		
23.1 Rental Payments to GSA	\$306,315	\$361,082		
23.2 Rental Payments to Others	\$11,857	\$13,431		
23.3 Communications, Utilities, and Misc. Charges	\$36,991	\$32,733		
24.0 Printing and Reproduction	\$141	\$12,836		
25.2 Other Services from Non-Federal Sources	\$560,488	\$549,449		
25.3 Other Goods and Services from Federal Sources	\$5,819	\$3,756		
25.4 Operation and Maintenance of Facilities	\$84,690	\$12,573		
25.7 Operation and Maintenance of Equipment	\$58,752	\$103,469		
26.0 Supplies and Materials	\$27,510	\$24,795		
31.0 Equipment	\$66,654	\$100,706		
32.0 Land and Structures	\$13,369	\$13,946		
Total - Non Pay Object Classes	\$1,238,578	\$1,280,655		

### **Office of Field Operations – PPA Level II**

### **Budget Comparison and Adjustments**

### **Comparison of Budget Authority and Request**

Organization	FY 2017 Enacted			Pr	FY 2018 President's Budget			FY 2019 OMB Submission			FY 2018 to FY 2019 Total Changes		
(Dollars in Thousands)	Pos.	FTE	Amount	Pos.	FTE	Amount	Pos.	FTE	Amount	Pos.	FTE	Amount	
Domestic Operations	19,107	17,434	\$2,734,840	16,071	15,051	\$2,681,171	ĺ				/ _		
International Operations	703	768	\$131,425	940	652	\$142,272							
Targeting Operations	513	644	\$174,233	862	862	\$236,572							
Assets and Support	-	-	\$901,981	-	-	\$840,315					_		
Total	20,323	18,846	\$3,942,479	17,873	16,565	\$3,900,330							
Subtotal Discretionary Appropriation	20,323	18,846	\$3,942,479	17,873	16,565	\$3,900,330							

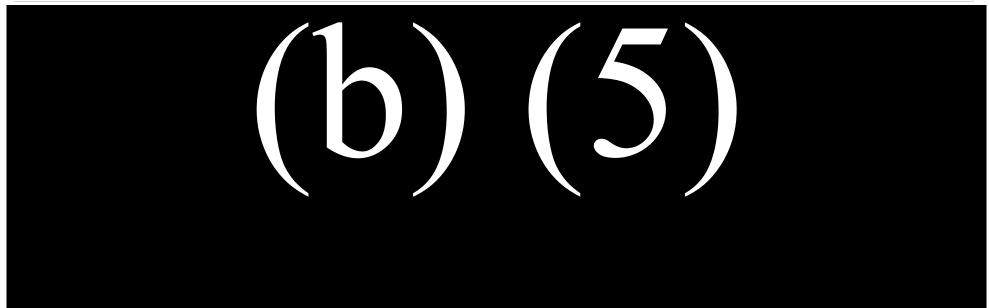


Office of Field Opera	Office of Field Operations and Support Funding Profile – Discretionary Appropriations Only (\$ in Thousands)										
	FY 2017 Enacted	FY 2018 President's Budget	FY 2019 OMBJ	FY 2018 to FY 2019 Change							
OFO - Domestic Operations	\$2,732,397	\$2,681,171									
OFO - International Operations	\$131,425	\$142,272									
OFO - Targeting Operations	\$149,773	\$236,572									
OFO - Assets and Support	\$279,395	\$237,014									
Total	\$3,292,990	\$3,297,029									

Office of Field Operat		- <b>Discretionary Appropriatio</b> Thousands)	ons and Other Sources	
	FY 2017 Enacted	FY 2018 President's Budget	FY 2019 OMBJ	FY 2018 to FY 2019 Change
O&S 1 year	\$3,292,990	\$3,297,029		
O&S 3 year	\$41,116	\$82,231		
Title VI funding	\$76,574	-		
PC&I 3 year	\$43,815	\$109,240		( <b>5</b> )
Appropriations Subtotal	\$3,454,495	\$3,488,500	(b)	
COBRA and Express Consignment Carrier Facility	\$717,549	\$766,543		
Immigration Inspection User Fee	\$535,793	\$561,889		
Agricultural Quarantine Inspection	\$398,159	\$393,930		
Land Border User Fee	\$53,661	\$35,169		
Immigration Enforcement Fines	\$1,493	\$665		
Puerto Rico Trust Fund	\$32,376	\$45,403		
Small Airports	\$9,415	\$9,415		
Global Entry	\$110,680	\$61,151		
Electronic System for Travel Authorization	\$34,977	\$177,065		
Virgin Islands Deposit Fund	\$11,176	\$11,170		
Biometric Entry/Exit	-	\$90,550		
Fees, Trust Funds, and other Subtotal	\$1,905,279	\$2,152,950		
Total	\$5,359,774	\$5,641,450		

\*Biometric Entry/Exit fee for FY 2019 is not in OFO's budget until year of execution.

BW23 FOIA CBP 009131



## Office of Field Operations – PPA Level II Summary of Budget Changes

Budget Formulation Activity (Dollars in Thousands)	Positions	FTE	Amount
FY 2017 Enacted	20,323	18,846	\$3,942,479
FY 2018 President's Budget	17,873	16,565	\$3,900,330
(b) (5)			

### **Trade and Travel Operations - PPA**

## **Office of Field Operations – PPA Level II Personnel Compensation and Benefits**

### **Pay Summary**

Organization		FY 2	017 Enacte	d	FY 2018 President's Budget				FY	FY 2019 OMB Submission				FY 2018 to FY 2019 Total		
(Dollars in Thousands)	Pos.	FTE	Amount	Rate	Pos.	FTE	Amount	Rate	Pos.	FTE	Amount	Rate	Pos.	FTE	Amount	Rate
Domestic Operations	19,107	17,434	\$2,578,351	\$147 89	16,071	15,051	\$2,497,055	\$165 91								
International Operations	703	768	\$104,727	\$136 36	940	652	\$106,571	\$163 45								
Targeting Operations	513	644	\$117,206	\$182	862	862	\$152,946	\$177 43								
Total	20,323	18,846	\$2,800,284	\$148.59	17,873	16,565	\$2,756,572	\$166.41							, <b>)</b>	
Discretionary - Appropriation	20,323	18,846	\$2,800,284	\$148 59	17,873	16,565	\$2,756,572	\$166 41								

## Pay by Object Class

<b>Pay Object Classes</b> (Dollars in Thousands)	FY 2017 Enacted	FY 2018 President's Budget	FY 2019 OMB Submission	FY 2018 to FY 2019 Change
11.1 Full-time Permanent	\$1,603,440	\$1,635,579		
11.3 Other than Full-Time Permanent	\$5,173	\$1,886		
11.5 Other Personnel Compensation	\$256,952	\$302,549		
12.1 Civilian Personnel Benefits	\$934,719	\$816,558		
<b>Total - Personnel Compensation and Benefits</b>	\$2,800,284	\$2,756,572		
Positions and FTE				
Positions - Civilian	20,323	17,873		
FTE - Civilian	18,846	16,565		

### Office of Field Operations – PPA Level II Non Pay Budget Exhibits

## **Non Pay Summary**

<b>Organization</b> (Dollars in Thousands)	FY 2017 Enacted	FY 2018 President's Budget	FY 2019 OMB Submission	FY 2018 to FY 2019 Total Changes
Domestic Operations	\$156,489	\$184,116		
International Operations	\$26,698	\$35,701		
Targeting Operations	\$57,027	\$83,626		
Assets and Support	\$901,981	\$840,315		
Total	\$1,142,195	\$1,143,758		
Discretionary - Appropriation	\$1,142,195	\$1,143,758		

### Non Pay by Object Class

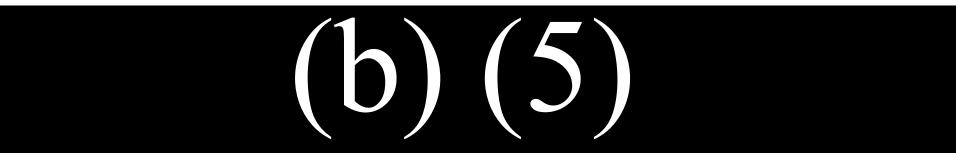
<b>Non-Pay Object Classes</b> (Dollars in Thousands)	FY 2017 Enacted	FY 2018 President's Budget	FY 2019 OMB Submission	FY 2018 to FY 2019 Change
21.0 Travel and Transportation of Persons	\$48,016	\$36,477		
22.0 Transportation of Things	\$2,108	\$4,067		
23.1 Rental Payments to GSA	\$306,315	\$361,082		
23.2 Rental Payments to Others	\$10,835	\$12,409		
23.3 Communications, Utilities, and Misc. Charges	\$36,839	\$31,892		
24.0 Printing and Reproduction	\$141	\$12,836		
25.2 Other Services from Non-Federal Sources	\$482,711	\$506,765		
25.3 Other Goods and Services from Federal Sources	\$5,819	\$3,745		
25.4 Operation and Maintenance of Facilities	\$84,690	\$12,573		
25.7 Operation and Maintenance of Equipment	\$58,736	\$58,331		
26.0 Supplies and Materials	\$26,615	\$24,333		
31.0 Equipment	\$66,001	\$65,302		
32.0 Land and Structures	\$13,369	\$13,946		
Total - Non Pay Object Classes	\$1,142,195	\$1,143,758		

**Domestic Operations – PPA Level III** 

### **Budget Comparison and Adjustments**


### **Comparison of Budget Authority and Request**


	FY 2017			P	FY 2		0	FY 2		FY 2018 to FY 2019 Total Changes		
Organization	Enacted			Pro	President's Budget			MB Sub	omission		l'otal Cl	nanges
(Dollars in Thousands)	Pos.	FTE	Amount	Pos.	FTE	Amount	Pos.	FTE	Amount	Pos.	FTE	Amount
Domestic Operations	19,107	17,434	\$2,734,840	16,071	15,051	\$2,681,171			(1)	([		
Total	19,107	17,434	\$2,734,840	16,071	15,051	\$2,681,171			(h)			
Subtotal Discretionary - Appropriation	19,107	17,434	\$2,734,840	16,071	15,051	\$2,681,171						




	OFO Domestic Operations Funding Profile (\$ in Thousands)												
Program Name	FY 2017 Enacted	FY 2018 President's Budget	FY 2019 OMBJ	FY 2018 to FY 2019 Change									
Pay and Benefits	\$2,576,183	\$2,497,055											
Entry Exit and Biometric Programs	\$12,284	\$12,284											
ADIS Program Office	\$1,314	\$1,392											
EVUS	\$27,661	\$27,661											
C-TPAT	\$38,606	\$40,012											
Other Non-Pay	\$76,349	\$102,767											
Total	\$2,732,397*	\$2,681,171											


\*Funding total does not include funding received for JTF in this PPA in FY 2017.

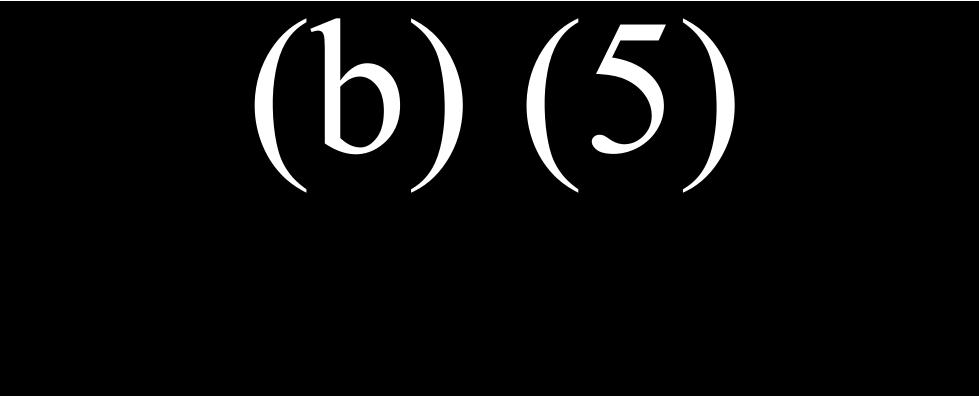












<sup>&</sup>lt;sup>4</sup> Express Delivery and Trade Facilitation: Impacts on Global Economy, A Report Prepared for the Global Express Association," Frontier Economics Ltd., London, January 2015, page 1.

# Domestic Operations – PPA Level III Summary of Budget Changes

<b>Budget Formulation Activity</b> (Dollars in Thousands)	Positions	FTE	Amount
FY 2017 Enacted	19,107	17,434	\$2,734,840
FY 2018 President's Budget	16,071	15,051	\$2,681,171
(b)(5)			

### **Domestic Operations – PPA Level III Personnel Compensation and Benefits**

**Pay Summary** 

Organization	FY 2017 Enacted			FY 2	FY 2018 President's Budget				FY 2019 OMB Submission				FY 2018 to FY 2019 Total			
(Dollars in Thousands)	Pos.	FTE	Amount	Rate	Pos.	FTE	Amount	Rate	Pos.	FTE	Amount	Rate	Pos.	FTE	Amount	Rate
Domestic Operations	19,107	17,434	\$2,578,351	\$147 89	16,071	15,051	\$2,497,055	\$165 91			(	1_ \				
Total	19,107	17,434	\$2,578,351	\$147.89	16,071	15,051	\$2,497,055	\$165.91				n)				
Discretionary - Appropriation	19,107	17,434	\$2,578,351	\$147 89	16,071	15,051	\$2,497,055	\$165 91				<u> </u>				

# Pay by Object Class

<b>Pay Object Classes</b> (Dollars in Thousands)	FY 2017 Enacted	FY 2018 President's Budget	FY 2019 OMB Submission	FY 2018 to FY 2019 Change
11.1 Full-time Permanent	\$1,471,509	\$1,472,892		
11.3 Other than Full-Time Permanent	\$4,658	\$1,758		
11.5 Other Personnel Compensation	\$240,330	\$284,172		
12.1 Civilian Personnel Benefits	\$861,854	\$738,233		
<b>Total - Personnel Compensation and Benefits</b>	\$2,578,351	\$2,497,055		
Positions and FTE				
Positions - Civilian	19,107	16,071		
FTE - Civilian	17,434	15,051		

		Pay Cos	t Driv	ers						
Leading Pay Cost Drivers Dollars in Thousands	FY	2017 Enacted		FY 2018	President's Budg	get	FY 2019 OMBJ			
	FTE	Amount	Rate	FTE	Amount	Rate	FTE	Amount	Rate	
Base	17,434	\$2,578,351	147.89	15,051	\$2,497,055	165.91	/1			
Inflation - Annualization CY2018 Inflation (Pay & Health)							l h			
Inflation - CY2019 Inflation (Pay) @ 2.1%									)	
Inflation - CY2019 Inflation (Health) @ 4.6%										
Transfer - Internal Pay Adjustment (correction)										
Adjustments to Base Pay										
Total	17,434	\$2,578,351	147.89	15,051	\$2,497,055	165.91				

### Domestic Operations – PPA Level III Non Pay Budget Exhibits

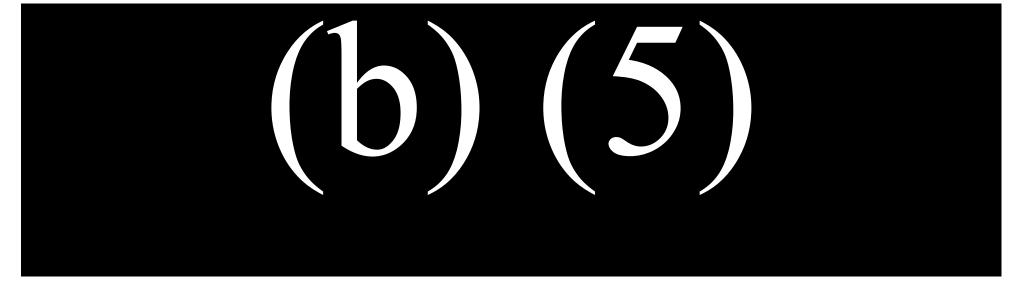
# **Non Pay Summary**

<b>Organization</b> (Dollars in Thousands)	FY 2017 Enacted	FY 2018 President's Budget	FY 2019 OMB Submission	FY 2018 to FY 2019 Total Changes
Domestic Operations	\$156,489	\$184,116	(1)	
Total	\$156,489	\$184,116	(h)	
Discretionary - Appropriation	\$156,489	\$184,116		

### Non Pay by Object Class

<b>Non Pay Object Classes</b> (Dollars in Thousands)	FY 2017 Enacted	FY 2018 President's Budget	FY 2019 OMB Submission	FY 2018 to FY 2019 Change
21.0 Travel and Transportation of Persons	\$15,831	\$11,849		
22.0 Transportation of Things	\$18	\$1,977		
23.1 Rental Payments to GSA	\$522	\$81		
23.2 Rental Payments to Others	\$2,002	\$3,576		
23.3 Communications, Utilities, and Misc. Charges	\$4,304	\$8,206		
24.0 Printing and Reproduction	\$135	\$12,800		
25.2 Other Services from Non-Federal Sources	\$83,640	\$105,879		
25.3 Other Goods and Services from Federal Sources	\$2,074	-		
25.7 Operation and Maintenance of Equipment	\$3,419	\$3,014		
26.0 Supplies and Materials	\$23,548	\$20,713		
31.0 Equipment	\$20,996	\$16,021		
Total - Non Pay Object Classes	\$156,489	\$184,116		

Non Pay Cost Drivers									
Leading Non Pay Cost-Drivers Dollars in Thousands	FY 2017 Enacted	FY 2018 President's Budget	FY 2019 OMB Request	FY 2018 to FY 2019 Total Changes					
OFO Contracts	\$89,133	\$108,893							
OFO Equipment	\$20,996	\$16,021							
OFO Travel	\$22,157	\$11,849							
OFO Supplies	\$23,548	\$20,713							
Other Costs	\$655	\$29,640							
Total - Non Pay Cost-Drivers	\$156,489	\$184,116							




International Operations – PPA Level III

### **Budget Comparison and Adjustments**

### **Comparison of Budget Authority and Request**

	FY 2017 FY 2018			FY 2019			FY 2018 to FY 2019					
Organization	Enacted		President's Budget		OMB Submission			Total Changes				
(Dollars in Thousands)	Pos.	FTE	Amount	Pos.	FTE	Amount	Pos.	FTE	Amount	Pos.	FTE	Amount
International Operations	703	768	\$131,425	940	652	\$142,272			(1)	(		
Total	703	768	\$131,425	940	652	\$142,272			(n)			
Subtotal Discretionary - Appropriation	703	768	\$131,425	940	652	\$142,272			$\langle \mathbf{C} \rangle$		フ	




OFO International Operations Funding Profile (\$ in Thousands)							
Program Name	FY 2017 Enacted	FY 2018 President's Budget	FY 2019 OMBJ	FY 2018 to FY 2019 Change			
Container Security Initiative	\$50,432	\$62,787	(1)				
Preclearance	\$71,791	\$70,285					
Immigration Advisory Program	\$9,200	\$9,200					
Total	\$131,425	\$142,272					



BW23 FOIA CBP 009148

Page 2206 of 3090



## International Operations – PPA Level III Summary of Budget Changes

<b>Budget Formulation Activity</b> (Dollars in Thousands)	Positions	FTE	Amount
FY 2017 Enacted	703	768	\$131,425
FY 2018 President's Budget	940	652	\$142,272
(b)(5)			

## International Operations – PPA Level III Personnel Compensation and Benefits

#### **Pay Summary**

Organization		FY 2017 Enacted FY 2				Y 2018 President's Budget			FY 2019 OMB Submission				FY 2018 to FY 2019 Total			
(Dollars in Thousands)	Pos.	FTE	Amount	Rate	Pos.	FTE	Amount	Rate	Pos.	FTE	Amount	Rate	Pos.	FTE	Amount	Rate
International Operations	703	768	\$104,727	\$136 36	940	652	\$106,571	\$163 45			(	1 \				
Total	703	768	\$104,727	\$136.36	940	652	\$106,571	\$163.45				$\mathbf{h}$				
Discretionary - Appropriation	703	768	\$104,727	\$136 36	940	652	\$106,571	\$163 45					(	)		

## Pay by Object Class

<b>Pay Object Classes</b> (Dollars in Thousands)	FY 2017 Enacted	FY 2018 President's Budget	FY 2019 OMB Submission	FY 2018 to FY 2019 Change
11.1 Full-time Permanent	\$62,605	\$69,618		
11.3 Other than Full-Time Permanent	\$327	\$95		
11.5 Other Personnel Compensation	\$8,332	\$7,594		
12.1 Civilian Personnel Benefits	\$33,463	\$29,264		
<b>Total - Personnel Compensation and Benefits</b>	\$104,727	\$106,571		
Positions and FTE				
Positions - Civilian	703	940		
FTE - Civilian	768	652		

		Pay Cos	st Driv	vers						
Leading Pay Cost Drivers Dollars in Thousands	FY	2017 Enacted		<b>FY 2018</b>	President's Bud	get	FY 2019 OMBJ			
Donars in Thousanas	FTE	Amount	Rate	FTE	Amount	Rate	FTE	Amount	Rate	
Base	768	\$104,727	136.36	652	\$106,571	163.45	/1 \			
Inflation - Annualization CY2018 Inflation (Pay & Health)							1h			
Inflation - CY2019 Inflation (Pay) @ 2.0%									ノ	
Inflation - CY2019 Inflation (Health) @ 4.6%										
Transfer - Internal Pay Adjustment (correction)										
Adjustments to Base Pay										
Total	768	\$104,727	136.36	652	\$106,571	163.45				

## International Operations – PPA Level III Non Pay Budget Exhibits

## **Non Pay Summary**

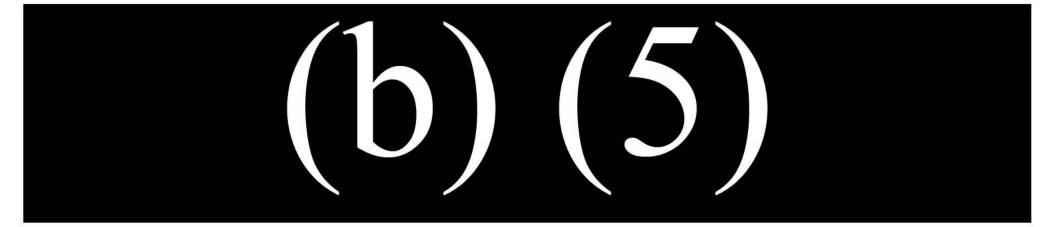
<b>Organization</b> (Dollars in Thousands)	FY 2017 Enacted	FY 2018 President's Budget	FY 2019 OMB Submission	FY 2018 to FY 2019 Total Changes
International Operations	\$26,698	\$35,701	(1)	$( \boldsymbol{\boldsymbol{\Gamma}} )$
Total	\$26,698	\$35,701	(n)	
Discretionary - Appropriation	\$26,698	\$35,701		

#### Non Pay by Object Class

<b>Non Pay Object Classes</b> (Dollars in Thousands)	FY 2017 Enacted	FY 2018 President's Budget	FY 2019 OMB Submission	FY 2018 to FY 2019 Change
21.0 Travel and Transportation of Persons	\$635	\$7,534		
22.0 Transportation of Things	\$683	\$683		
23.1 Rental Payments to GSA	\$110	\$110		
23.2 Rental Payments to Others	\$2,648	\$2,648		
23.3 Communications, Utilities, and Misc. Charges	\$16,543	\$16,612		
24.0 Printing and Reproduction	-	\$2		
25.2 Other Services from Non-Federal Sources	\$1,936	\$3,118		
25.3 Other Goods and Services from Federal Sources	\$3,606	\$3,606		
26.0 Supplies and Materials	\$297	\$850		
31.0 Equipment	\$240	\$538		
Total - Non Pay Object Classes	\$26,698	\$35,701		

**Trade and Travel Operations - PPA** 

	Non Pay Cost	Drivers		
Leading Non Pay Cost-Drivers Dollars in Thousands	FY 2017 Enacted	FY 2018 President's Budget	FY 2019 OMB Request	FY 2018 to FY 2019 Total Changes
OFO Communications	\$7,454	\$19,370	(1)	
OFO Contracts	\$7,710	\$6,724		
OFO Travel	\$6,026	\$7,534		
OFO Transportation	\$2,782	\$683		
Other Costs	\$16,150	\$27,484		
Total - Non Pay Cost-Drivers	\$26,698	\$35,701		



Targeting Operations – PPA Level III

#### **Budget Comparison and Adjustments**

#### **Comparison of Budget Authority and Request**

Organization		FY 2017 Enacted		FY 2018 President's Budget			0	FY 2 MB Sub	019 omission	FY 2018 to FY 2019 Total Changes		
(Dollars in Thousands)	Pos.	FTE	Amount	Pos.	FTE	Amount	Pos.	FTE	Amount	Pos.	FTE	Amount
Targeting Operations	513	644	\$174,233	862	862	\$236,572			(1)	15		
Total	513	644	\$174,233	862	862	\$236,572			(n)			
Subtotal Discretionary - Appropriation	513	644	<mark>\$174,233</mark>	862	862	\$236,572			$(\mathbf{U})$	(-		



		<b>Operations Funding Profile</b> n Thousands)		
Program Name	FY 2017 Enacted	FY 2018 President's Budget	<b>FY 2019 OMBJ</b>	FY 2018 to FY 2019 Change
National Targeting Center	\$119,859	\$206,658		
Counter Network	\$12,577	\$12,577		
Analytical Framework for Intelligence	\$17,337	\$17,337		
Annual O&S Total	\$149,773	\$236,572		
OFO Targeting – Border Security Deployment	\$10,000	-0		
OFO Targeting – Surge Operations	\$14,460	-		
Two-Year O&S Total	\$24,460	-		
Grand Total	\$174,233	\$236,572		




CBP - O&S - 146


BW23 FOIA CBP 009155

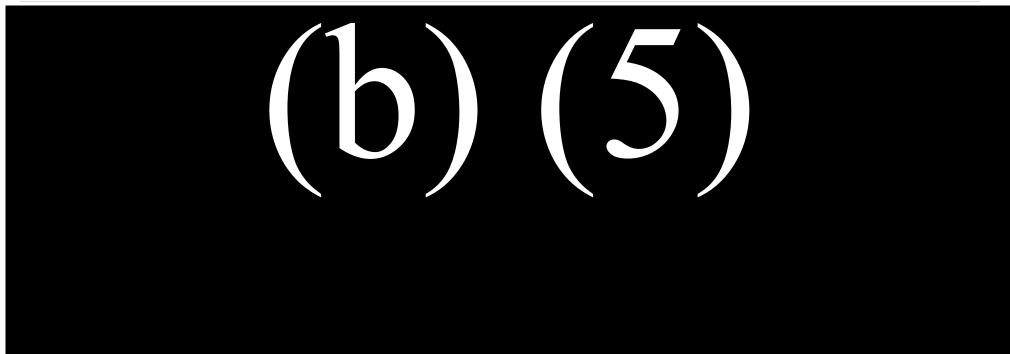
Page 2213 of 3090

#### **Trade and Travel Operations - PPA**



#### **Trade and Travel Operations - PPA**





## **Targeting Operations – PPA Level III Summary of Budget Changes**

Budget Formulation Activity (Dollars in Thousands)	Positions	FTE	Amount
FY 2017 Enacted	513	644	\$174,233
FY 2018 President's Budget	862	862	\$236,572
(b) (5)			

## **Targeting Operations – PPA Level III Personnel Compensation and Benefits**

## **Pay Summary**

Organization		FY 20	)17 Enacte	d	FY 2	2018 Pi	resident's B	Budget	FY	2019 0	MB Subm	ission	FY	2018 t	to FY 2019	Total
(Dollars in Thousands)	Pos.	FTE	Amount	Rate	Pos.	FTE	Amount	Rate	Pos.	FTE	Amount	Rate	Pos.	FTE	Amount	Rate
Targeting Operations	513	644	\$117,206	\$182	862	862	\$152,946	\$177 43			(					
Total	513	644	\$117,206	\$182	862	862	\$152,946	\$177.43				n)				
Discretionary - Appropriation	513	644	\$117,206	\$182	862	862	\$152,946	\$177 43				$\boldsymbol{\mathcal{O}}$	(			

## Pay by Object Class

<b>Pay Object Classes</b> (Dollars in Thousands)	FY 2017 Enacted	FY 2018 President's Budget	FY 2019 OMB Submission	FY 2018 to FY 2019 Change
11.1 Full-time Permanent	\$69,326	\$93,069		
11.3 Other than Full-Time Permanent	\$188	\$33		
11.5 Other Personnel Compensation	\$8,290	\$10,783		
12.1 Civilian Personnel Benefits	\$39,402	\$49,061		
<b>Total - Personnel Compensation and Benefits</b>	\$117,206	\$152,946		
Positions and FTE				
Positions - Civilian	513	862		
FTE - Civilian	644	862		

	]	Pay Cost	Driv	ers					
Leading Pay Cost Drivers Dollars in Thousands	FY 2	017 Enacted		FY 2018	President's Budg	get	F		
Donars in Thousands	FTE	Amount	Rate	FTE	Amount	Rate	FTE	Amount	Rate
Base	644	\$117,206	182	862	\$152,946	177.43	(1)		
Inflation - Annualization CY2018 Inflation (Pay & Health)							1h		
Inflation – CY 2019 Inflation (Pay) @ 2.0%								) ( ]	ノリ
Inflation – CY 2019 Inflation (Health) @ 4.6%									
Enhancement - National Targeting Center									
Transfer - Internal Pay Adjustment (correction)									
Adjustments to Base Pay									
Total	644	\$117,206	182	862	\$152,946	177.43			

#### **Targeting Operations – PPA Level III Non Pay Budget Exhibits**


## **Non Pay Summary**

<b>Organization</b> (Dollars in Thousands)	FY 2017 Enacted	FY 2018 President's Budget	FY 2019 OMB Submission	FY 2018 to FY 2019 Total Changes
Targeting Operations	\$57,027	\$83,626		
Total	\$57,027	\$83,626	(h)	
Discretionary - Appropriation	\$57,027	\$83,626		

#### Non Pay by Object Class

<b>Non Pay Object Classes</b> (Dollars in Thousands)	FY 2017 Enacted	FY 2018 President's Budget	FY 2019 OMB Submission	FY 2018 to FY 2019 Change
21.0 Travel and Transportation of Persons	\$20,335	\$5,875		
22.0 Transportation of Things	\$614	\$614		
23.1 Rental Payments to GSA	\$17	\$17		
23.2 Rental Payments to Others	\$51	\$51		
23.3 Communications, Utilities, and Misc. Charges	\$146	\$146		
25.2 Other Services from Non-Federal Sources	\$19,059	\$60,118		
25.4 Operation and Maintenance of Facilities	\$537	\$537		
25.7 Operation and Maintenance of Equipment	\$14,825	\$14,825		
26.0 Supplies and Materials	\$240	\$240		
31.0 Equipment	\$1,203	\$1,203		
Total - Non Pay Object Classes	\$57,027	\$83,626		

	Non Pay Cost	Drivers		
Leading Non Pay Cost-Drivers Dollars in Thousands	FY 2017 Enacted	FY 2018 President's Budget	FY 2019 OMB Request	FY 2017 to FY 2018 Total Changes
OFO Contracts and Services	\$9,915	\$75,480		
OFO Travel	\$7,071	\$5,875		
OFO Transportation	\$1,080	\$614		
OFO Communications	\$527	\$214		
Other Costs	\$38,434	\$1,443		
Total - Non Pay Cost-Drivers	57,027	83,626		

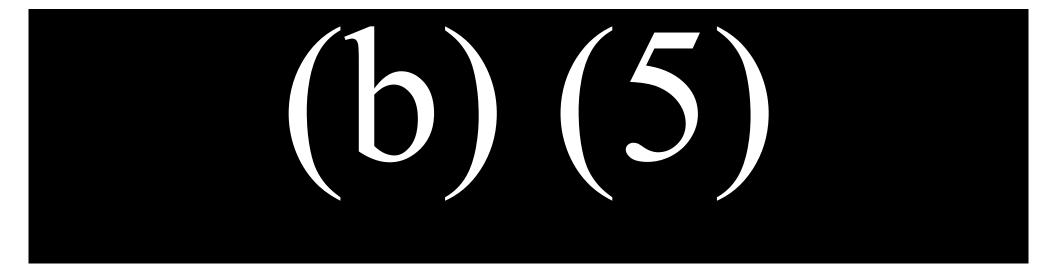


Assets and Support – PPA Level III

#### **Budget Comparison and Adjustments**

#### **Comparison of Budget Authority and Request**

	FY 2017		FY 2018		FY 2019			FY 2018 to FY 2019				
Organization	Enacted		Enacted President's Budget		s Budget	OMB Submission			<b>Total Changes</b>			
(Dollars in Thousands)	Pos.	FTE	Amount	Pos.	FTE	Amount	Pos.	FTE	Amount	Pos.	FTE	Amount
Assets and Support	-	-	\$901,981	-	-	\$840,315			(1)	15		
Total	-	-	\$901,981	-	-	\$840,315			(n)			
Subtotal Discretionary - Appropriation	-	-	\$901,981	-	-	\$840,315			$\langle \mathbf{C} \rangle$			




Operations and Support	Assets & Sur	oport Funding Profile		e and Travel Operations - PP
		n thousands)		
Program Name	FY 2017 Enacted	FY 2018 President's Budget	FY 2019 OMBJ	FY 2018 to FY 2019 Change
Annual Funding				
ADIS	\$25,577	\$25,577		
APIS	\$1,971	\$1,971		
ATS	\$57,909		(b)	(5)
BSDP	\$14,100	\$11,100		
CBP Mobile Program	\$12,045	\$12,045		
OFO Facilities	\$395,130	\$385,583	$\sim$ /	
LBI	\$72,464	\$72,464		
MAP - OFO	\$4,694	\$5,907		
NII	\$114,093	\$115,828		
Passenger Systems	\$10,253	\$10,253		
Immigration Processing Forms		\$0		
TECS Modernization	\$20,939	\$0		
Annual Funding Total	\$729,174	\$640,728		
Multi-Year Funding				
ATS	\$57,909	\$115,819		
Inbound Trade Inspection	\$7,000	-		
Inbound Travel Inspection	\$32,114			
NII	\$13,000	<u>⊻</u>		
OFO Facilities	\$41,846	\$33,892		
TECS Modernization	\$20,939	\$49,876		
Multi-Year Funding Total	\$172,807	\$199,587		
Grand Total	\$901,981	\$840,315		


## (5)(b)


CBP - O&S - 156

BW23 FOIA CBP 009165

Page 2223 of 3090







#### **Trade and Travel Operations - PPA**



#### Assets and Support – PPA Level III Summary of Budget Changes

	<b>Budget Formulation Activity</b> (Dollars in Thousands)		Positions	FTE	Amount
FY 2017 Enacted			-	-	\$901,981
FY 2018 President's Budget			-	-	\$840,315
	(b)	(5)			

#### Assets and Support – PPA Level III Non Pay Budget Exhibits


## **Non Pay Summary**


<b>Organization</b> (Dollars in Thousands)	FY 2017 Enacted	FY 2018 President's Budget	FY 2019 OMB Submission	FY 2018 to FY 2019 Total Changes
Assets and Support	\$901,981	\$840,315		
Total	\$901,981	\$840,315	(h)	
Discretionary - Appropriation	\$901,981	\$840,315		$(\mathbf{U})$

#### Non Pay by Object Class

<b>Non Pay Object Classes</b> (Dollars in Thousands)	FY 2017 Enacted	FY 2018 President's Budget	FY 2019 OMB Submission	FY 2018 to FY 2019 Change
		8		2019 Change
21.0 Travel and Transportation of Persons	\$11,215			
22.0 Transportation of Things	\$793	\$793		
23.1 Rental Payments to GSA	\$305,666	\$360,874		$(\mathbf{C})$
23.2 Rental Payments to Others	\$6,134	\$6,134		
23.3 Communications, Utilities, and Misc. Charges	\$15,846	\$6,928		
24.0 Printing and Reproduction	\$6	\$34		
25.2 Other Services from Non-Federal Sources	\$378,076	\$337,650		
25.3 Other Goods and Services from Federal Sources	\$139	\$139		
25.4 Operation and Maintenance of Facilities	\$84,153	\$12,036		
25.7 Operation and Maintenance of Equipment	\$40,492	\$40,492		
26.0 Supplies and Materials	\$2,530	\$2,530		
31.0 Equipment	\$43,562	\$47,540		
32.0 Land and Structures	\$13,369	\$13,946		
Total - Non Pay Object Classes	\$901,981	\$840,315		

	Non	Pay Cost Drivers		
Leading Non Pay Cost-Drivers Dollars in Thousands	FY 2017 Enacted	FY 2018 President's Budget	FY 2018 OMB Request	FY 2018 to FY 2019 Total Changes
OFO Facilities	\$436,975	\$419,475		
TECS Modernization	\$41,877	\$49,876		
NII Contract - Large-Scale NII System Acquisition	\$32,315	\$95,245		
Land Border Initiative Contract - MOD 5	\$27,630	\$27,630		
Other Costs	\$363,184	\$248,089		
Total - Non Pay Cost-Drivers	\$901,981	\$840,315		





#### Office of Trade – PPA Level II


#### **Budget Comparison and Adjustments**

#### **Comparison of Budget Authority and Request**

	FY 2017		FY 2018		FY 2019			FY 2018 to FY 2019		FY 2019		
Organization		Enac	ted	Pr	esident's	Budget	OMB Submission Total Changes		Total Ch		nanges	
(Dollars in Thousands)	Pos.	FTE	Amount	Pos.	FTE	Amount	Pos.	FTE	Amount	Pos.	FTE	Amount
Office of Trade	891	859	\$192,330	1,005	954	\$263,301			(1)	15	- \	
Total	891	859	\$192,330	1,005	954	\$263,301			$(\mathbf{n})$			
Subtotal Discretionary - Appropriation	891	859	\$192,330	1,005	954	\$263,301						

# (b)(5)


		ade Funding Profile 1 Thousands)		
Program Name	FY 2017 Enacted	FY 2018 President's Budget	FY 2019 OMBJ	FY 2018 to FY 2019 Change
TFTEA Staffing	-	\$29,785		
ACE O&M	\$54,458	\$93,293		
ACE Enhancements	-	-		
Salaries & Expenses (S&E) Other	\$137,872	\$140,223		
Total	\$192,330	\$263,301		



CBP – O&S - 165

BW23 FOIA CBP 009174

Page 2232 of 3090







## Office of Trade – PPA Level II Summary of Budget Changes

<b>Budget Formulation Activity</b> (Dollars in Thousands)	Positions	FTE	Amount
FY 2017 Enacted	891	859	\$192,330
FY 2018 President's Budget	1,005	954	\$263,301
(b) (5)			

#### **Office of Trade – PPA Level II Personnel Compensation and Benefits**

#### **Pay Summary**

Organization		FY 2017 Enacted			FY 2	FY 2018 President's Budget				FY 2019 OMB Submission				FY 2018 to FY 2019 Total			
(Dollars in Thousands)	Pos.	FTE	Amount	Rate	Pos.	FTE	Amount	Rate	Pos.	FTE	Amount	Rate	Pos.	FTE	Amount	Rate	
Office of Trade	891	859	\$121,559	\$141 51	1,005	954	\$148,760	\$155 93			(1						
Total	891	859	\$121,559	\$141.51	1,005	954	\$148,760	\$155.93				$\mathbf{n}$					
Discretionary - Appropriation	891	859	\$121,559	\$141 51	1,005	954	\$148,760	\$155 93				$\mathbf{U}$					

## Pay by Object Class

<b>Pay Object Classes</b> (Dollars in Thousands)	FY 2017 Enacted	FY 2018 President's Budget	FY 2019 OMB Submission	FY 2018 to FY 2019 Change
11.1 Full-time Permanent	\$93,526	\$109,624		
11.3 Other than Full-Time Permanent	\$990	\$457		
11.5 Other Personnel Compensation	\$1,470	\$1,599		
12.1 Civilian Personnel Benefits	\$25,573	\$37,080		
<b>Total - Personnel Compensation and Benefits</b>	\$121,559	\$148,760		
Positions and FTE				
Positions - Civilian	891	1,005		
FTE - Civilian	859	954		

		Pay Cost	t Driv	ers						
Leading Pay Cost Drivers Dollars in Thousands	FY	2017 Enacted		FY 2018	President's Budg	get	FY 2019 OMBJ			
Dottars in Thousands	FTE	Amount	Rate	FTE	Amount	Rate	FTE	Amount	Rate	
Base	859	\$121,559	141.51	954	\$148,760	155.93	/1 `			
Inflation - Annualization CY2018 Inflation (Pay & Health)										
Inflation - CY2019 Inflation (Pay) @ 2.0%									)	
Inflation - CY2019 Inflation (Health) @ 4.6%										
Annualization - Trade Enforcement Act Enhancement										
Adjustments to Base Pay										
Total	859	\$121,559	141.51	954	\$148,760	155.93				

## Office of Trade – PPA Level II Non Pay Budget Exhibits

## **Non Pay Summary**

<b>Organization</b> (Dollars in Thousands)	FY 2017 Enacted	FY 2018 President's Budget	FY 2019 OMB Submission	FY 2018 to FY 2019 Total Changes
Office of Trade	\$70,771	\$114,541		
Total	\$70,771	\$114,541	(h)	
Discretionary - Appropriation	\$70,771	\$114,541		

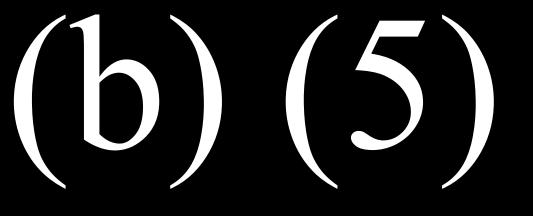
#### Non Pay by Object Class

<b>Non Pay Object Classes</b> (Dollars in Thousands)	FY 2017 Enacted	FY 2018 President's Budget	FY 2019 OMB Submission	FY 2018 to FY 2019 Change
21.0 Travel and Transportation of Persons	\$2,079	\$4,707		
23.2 Rental Payments to Others	\$1,022	\$1,022		
23.3 Communications, Utilities, and Misc. Charges	\$75	\$477		
25.2 Other Services from Non-Federal Sources	\$67,300	\$27,795		
25.3 Other Goods and Services from Federal Sources	-	\$11		
25.7 Operation and Maintenance of Equipment	\$16	\$45,138		
26.0 Supplies and Materials	\$279	\$436		
31.0 Equipment	-	\$34,955		
Total - Non Pay Object Classes	\$70,771	\$114,541		

	Non Pay Cost	Drivers		
Leading Non Pay Cost-Drivers Dollars in Thousands	FY 2017 Revised Enacted	FY 2018 President's Budget	FY 2019 OMB Request	FY 2018 to FY 2019 Total Changes
ACE Infrastructure Costs	\$25,200	\$26,686		
ACE Life Cycle Costs	\$29,258	\$66,607		
ACE Post Core Development Costs				
Trade Contractual - Service Agreements	\$11,435	\$16,370		
Other Costs	\$4,878	\$4,878		
Total - Non Pay Cost-Drivers	\$70,771	\$114,541		

-

- -




Office of Training and Development – PPA Level II

#### **Budget Comparison and Adjustments**

#### **Comparison of Budget Authority and Request**

	FY 2017				FY 2	018	FY 2019			FY 2018 to FY 2019			
Organization		Enacted			President's Budget			OMB Submission			Total Changes		
(Dollars in Thousands)	Pos.	Pos. FTE Amount Po			FTE	Amount	Pos.	FTE	Amount	Pos.	FTE	Amount	
Office of Training and Development	236	169	\$50,354	206	200	\$47,186			(1)	( [	- \		
Total	236	169	\$50,354	206	200	\$47,186			(h)				
Subtotal Discretionary - Appropriation	236	169	\$50,354	206	200	\$47,186			$\langle \mathbf{U} \rangle$		7		

**CBP – O&S - 174** 



#### **Trade and Travel Operations - PPA**

#### Types of Training Programs Funded under this PPA

Program	Training Seats Filled for FY 2017	Training Seats Planned for FY 2018	Training Seats Projected for FY 2019				
Basic Training	1,243	1,479					
Driver Training	80	120	(h) (5)				
Skills Enhancement /Professional Development	362	569	$(\mathbf{D})(\mathbf{J})$				
Canine	121	255					
Anti-Terrorism/Counter Terrorism/Targeting	2,265	3,254					
Trade	505	558					
Agriculture	12	12					
Special Response Training	274	307					
Instructor Training	175	240					
Total	5,037	6,794					

## Office of Training and Development – PPA Level II Summary of Budget Changes

	<b>Budget Formulation Activity</b> (Dollars in Thousands)		Positions	FTE	Amount
FY 2017 Enacted			236	169	\$50,354
FY 2018 President's Budget			206	200	\$47,186
	(b)	(5)			

## Office of Training and Development – PPA Level II Personnel Compensation and Benefits

#### **Pay Summary**

Organization		FY 2017 Enacted				FY 2018 President's Budget				FY 2019 OMB Submission				FY 2018 to FY 2019 Total			
(Dollars in Thousands)	Pos.	FTE	Amount	Rate	Pos.	FTE	Amount	Rate	Pos.	FTE	Amount	Rate	Pos.	FTE	Amount	Rate	
Office of Training and Development	236	169	\$24,742	\$146 4	206	200	\$24,830	\$124 15			(						
Total	236	169	\$24,742	\$146.4	206	200	\$24,830	\$124.15				n)					
Discretionary - Appropriation	236	169	\$24,742	\$146 4	206	200	\$24,830	\$124 15									

## Pay by Object Class

<b>Pay Object Classes</b> (Dollars in Thousands)	FY 2017 Enacted	FY 2018 President's Budget	FY 2019 OMB Submission	FY 2018 to FY 2019 Change
11.1 Full-time Permanent	\$13,923	\$16,593		
11.3 Other than Full-Time Permanent	\$1	-		
11.5 Other Personnel Compensation	\$1,053	\$913		
12.1 Civilian Personnel Benefits	\$9,765	\$7,324		
<b>Total - Personnel Compensation and Benefits</b>	\$24,742	\$24,830		
Positions and FTE				
Positions - Civilian	236	206		
FTE - Civilian	169	200		

	Pay Cost Drivers											
Leading Pay Cost Drivers Dollars in Thousands	FY 2	017 Enacted	FY 2018 F	President's Budg	get	FY 2019 OMBJ						
	FTE	Amount	Rate	FTE	Amount	Rate	FTE	Amount	Rate			
Base	169	\$24,742	146.4	200	\$24,830	124.15	/1 \					
Inflation - Annualization CY2018 Inflation (Pay & Health)							1h					
Inflation - CY2019 Inflation (Pay) @ 2.0%									)			
Inflation - CY2019 Inflation (Health) @ 4.6%												
Adjustments to Base Pay												
Total	169	\$ 24,742	146.4	200	\$24,830	124.15						

## Office of Training and Development – PPA Level II Non Pay Budget Exhibits

# **Non Pay Summary**

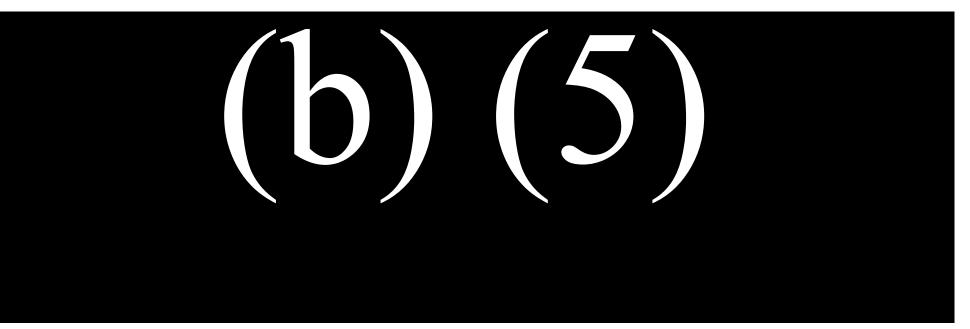
<b>Organization</b> (Dollars in Thousands)	FY 2017 Enacted	FY 2018 President's Budget	FY 2019 OMB Submission	FY 2018 to FY 2019 Total Changes
Office of Training and Development	\$25,612	\$22,356		
Total	\$25,612	\$22,356	(h)	
Discretionary - Appropriation	\$25,612	\$22,356		

#### Non Pay by Object Class

<b>Non Pay Object Classes</b> (Dollars in Thousands)	FY 2017 Enacted	FY 2018 President's Budget	FY 2019 OMB Submission	FY 2018 to FY 2019 Change
21.0 Travel and Transportation of Persons	\$13,018	\$6,617		
22.0 Transportation of Things	\$771	\$11		
23.3 Communications, Utilities, and Misc. Charges	\$77	\$364		
25.2 Other Services from Non-Federal Sources	\$10,477	\$14,889		
26.0 Supplies and Materials	\$616	\$26		
31.0 Equipment	\$653	\$449		
Total - Non Pay Object Classes	\$25,612	\$22,356		

**Trade and Travel Operations - PPA** 

	Non Pay Cost	Drivers		
Leading Non Pay Cost-Drivers Dollars in Thousands	FY 2017 Enacted	FY 2018 President's Budget	FY 2019 OMB Request	FY 2018 to FY 2019 Total Changes
CBPO Basic Training	\$13,966	\$11,536		
Canine Training Program	\$4,330	\$4,330		
Canine Dog Procurements	\$1,859	\$1,859		
NII Training Program	\$638	\$800		
Other Costs	\$4,819	\$3,831		
Total - Non Pay Cost-Drivers	\$25,612	\$22,356		



Integrated Operation-PPA

## **Budget Comparison and Adjustments**

# **Comparison of Budget Authority and Request**

Organization	FY 2017 Enacted			FY 2018 President's Budget			FY 2019 OMB Submission			FY 2018 to FY 2019 Total Changes		
(Dollars in Thousands)	Pos.	FTE	FTE Amount		FTE	Amount	Pos.	FTE	Amount	Pos.	FTE	Amount
Air and Marine Operations	1,798	1,630	\$837,749	1,898	1,748	\$877,365						
Office of International Affairs	154	168	\$36,513	170	168	\$39,784		<b>N</b>				
Office of Intelligence	323	271	\$58,492	391	268	\$50,984						
Office of Training and Development	-	-	\$5,807	-	-	\$6,534						
Operations Support	478	368	\$93,259	516	415	\$103,571						
Total	2,753	2,437	\$1,031,820	2,975	2,599	\$1,078,238						
Subtotal Discretionary - Appropriation	2,753	2,437	\$1,031,820	2,975	2,599	\$1,078,238						



<b>Budget Authority</b> (Dollars in Thousands)	FY 2017	FY 2018	FY 2019
Enacted/Request	\$1,031,820	\$1,078,238	(h)(5)
Carryover and/or Recoveries (Actual/Estimates/Projections)	-	-	(0)(3)
Rescissions to Current Year/Budget Year	-	-	
Net Sequestered Resources			
Supplementals	-	-	
Total Budget Authority	\$1,031,820	\$1,078,238	
Collections – Reimbursable Resources	\$19,485	\$19,485	
Total Budget Resources	\$1,051,305	\$1,097,723	
Obligations (Actual/Projections/Estimates)	\$1,051 305	\$1,097,723	
Personnel: Positions and FTE			
Enacted/Request Positions	2,753	2,975	
Enacted/Request FTE	2,437	2,599	
Onboard and Actual FTE; Includes Collections Reimbursable Resources			
Onboard (Actual/Estimates/Projections)	2,671	3,015	
FTE (Actual/Estimates/Projections)	2,428	2,639	

## Integrated Operations – PPA Budget Authority and Obligations

## Integrated Operations – PPA Summary of Budget Changes

Budget Formulation Activity (Dollars in Thousands)	Positions	FTE	Amount
FY 2017 Enacted	2,753	2,437	\$1,031,820
FY 2018 President's Budget	2,975	2,599	\$1,078,238
(b) (5		2,399	\$1,070,238

(b)(5)

Page 2251 of 3090

#### **Operations and Support**

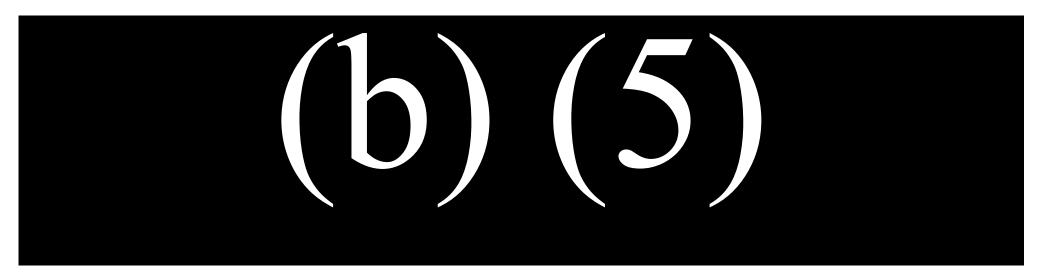
# Integrated Operations – PPA Personnel Compensation and Benefits

## **Pay Summary**

Organization		FY 20	)17 Enacted	d	FY	2018 President's Budget FY 2019 OMB Submission FY 2018 to FY 20			FY 2018 to FY 2019			7 2019 Total				
(Dollars in Thousands)	Pos.	FTE	Amount	Rate	Pos.	FTE	Amount	Rate	Pos.	FTE	Amount	Rate	Pos.	FTE	Amount	Rate
Air and Marine Operations	1,798	1,630	\$294,592	\$180 73	1,898	1,748	\$325,296	\$186 1								
Office of International Affairs	154	168	\$31,086	\$185 04	170	168	\$32,382	\$192 75								
Office of Intelligence	323	271	\$39,640	\$146 27	391	268	\$34,045	\$127 03								
Operations Support	478	368	\$58,857	\$159 94	516	415	\$66,908	\$161 22								
Total	2,753	2,437	\$424,175	\$174.06	2,975	2,599	\$458,631	\$176.46							~	
Discretionary - Appropriation	2,753	2,437	\$424,175	\$174 06	2,975	2,599	\$458,631	\$176 46								

## Pay by Object Class

<b>Pay Object Classes</b> (Dollars in Thousands)	FY 2017 Enacted	FY 2018 President's Budget	FY 2019 OMB Submission	FY 2018 to FY 2019 Change
11.1 Full-time Permanent	\$259,627	\$267,025		
11.3 Other than Full-Time Permanent	\$542	\$497		
11.5 Other Personnel Compensation	\$46,608	\$47,502		
12.1 Civilian Personnel Benefits	\$117,398	\$143,607		
<b>Total - Personnel Compensation and Benefits</b>	\$424,175	\$458,631		
Positions and FTE				
Positions - Civilian	2,753	2,975		
FTE - Civilian	2,437	2,599		



## Integrated Operations – PPA Non Pay Budget Exhibits

# **Non Pay Summary**

<b>Organization</b> (Dollars in Thousands)	FY 2017 Enacted	FY 2018 President's Budget	FY 2019 OMB Submission	FY 2018 to FY 2019 Total Changes
Air and Marine Operations	\$543,157	\$552,069		
Office of International Affairs	\$5,427	\$7,402		
Office of Intelligence	\$18,852	\$16,939		
Office of Training and Development	\$5,807	\$6,534		
Operations Support	\$34,402	\$36,663		
Total	\$607,645	\$619,607		
Discretionary Appropriation	\$607,645	\$619,607		

<b>Non-Pay Object Classes</b> (Dollars in Thousands)	FY 2017 Enacted	FY 2018 President's Budget	FY 2019 OMB Submission	FY 2018 to FY 2019 Change
21.0 Travel and Transportation of Persons	\$27,041	\$30,264		
22.0 Transportation of Things	\$2,719	\$4,731		
23.1 Rental Payments to GSA	\$3,524	\$3,498		
23.2 Rental Payments to Others	\$13,546	\$13,305		
23.3 Communications, Utilities, and Misc. Charges	\$13,547	\$10,675		
24.0 Printing and Reproduction	\$13	\$8		
25.1 Advisory and Assistance Services	\$14,035	\$3,229		
25.2 Other Services from Non-Federal Sources	\$119,821	\$124,330		
25.3 Other Goods and Services from Federal Sources	\$61,692	\$90,293		
25.4 Operation and Maintenance of Facilities	\$22,851	\$11,104		
25.6 Medical Care	\$22	\$11		
25.7 Operation and Maintenance of Equipment	\$199,815	\$173,455		
26.0 Supplies and Materials	\$95,924	\$121,147		
31.0 Equipment	\$14,185	\$19,603		
32.0 Land and Structures	\$18,910	\$13 954		
Total - Non Pay Object Classes	\$607,645	\$619,607		


# Non Pay by Object Class

Air and Marine Operations – PPA Level II

#### **Budget Comparison and Adjustments**

#### **Comparison of Budget Authority and Request**

Organization	FY 2017 Enacted Pos. FTE Amount			FY 2018 President's Budget			FY 2019 OMB Submission			FY 2018 to FY 2019 Total Changes		
(Dollars in Thousands)				Pos.	FTE	Amount	Pos.	FTE	Amount	Pos.	FTE	Amount
Operations	1,553	1,465	\$266,764	1,653	1,516	\$311,136		11		/		
Assets and Support	-	-	\$525,847	-	-	\$520,046						
Air and Marine Operations Center	245	165	\$45,138	245	232	\$46,183						
Total	1,798	1,630	\$837,749	1,898	1,748	\$877,365						
Subtotal Discretionary - Appropriation	1,798	1,630	\$837,749	1,898	1,748	\$877,365						



## Air and Marine Operations-PPA Level II Summary of Budget Changes

<b>Budget Formulation Activity</b> (Dollars in Thousands)	Positions	FTE	Amount
FY 2017 Enacted	1,798	1,630	\$837,749
FY 2018 President's Budget	1,898	1,748	\$877,365
(b) (5)			

## Air and Marine Operations – PPA Level II Personnel Compensation and Benefits

## **Pay Summary**

Organization		FY 20	017 Enacted	l	FY 2	2018 Pi	·esident's F	Budget	FY	2019 C	OMB Subm	ission	FY	2018 t	o FY 2019	Total
(Dollars in Thousands)	Pos.	FTE	Amount	Rate	Pos.	FTE	Amount	Rate	Pos.	FTE	Amount	Rate	Pos.	FTE	Amount	Rate
Operations	1,553	1,465	\$264,094	\$180 27	1,653	1,516	\$293,070	\$193 32			/1					
Air and Marine Operations Center	245	165	\$30,498	\$184 84	245	232	\$32,226	\$138 91						4		
Total	1,798	1,630	\$294,592	\$180 73	1,898	1,748	\$325,296	\$186 1								
Discretionary - Appropriation	1,798	1,630	\$294,592	\$180 73	1,898	1,748	\$325,296	\$186 1								

## Pay by Object Class

<b>Pay Object Classes</b> (Dollars in Thousands)	FY 2017 Enacted	FY 2018 President's Budget	FY 2019 OMB Submission	FY 2018 to FY 2019 Change
11.1 Full-time Permanent	\$170,042	\$178,784		
11.3 Other than Full-Time Permanent	\$30	-		
11.5 Other Personnel Compensation	\$39,085	\$41,605		
12.1 Civilian Personnel Benefits	\$85,435	\$104,907		
<b>Total - Personnel Compensation and Benefits</b>	\$294,592	\$325,296		
Positions and FTE				
Positions - Civilian	1,798	1,898		
FTE - Civilian	1,630	1,748		

## Air and Marine Operations – PPA Level II Non Pay Budget Exhibits

## **Non Pay Summary**

<b>Organization</b> (Dollars in Thousands)	FY 2017 Enacted	FY 2018 President's Budget	FY 2019 OMB Submission	FY 2018 to FY 2019 Total Changes
Operations	\$2,670	\$18,066		
Assets and Support	\$525,847	\$520,046		
Air and Marine Operations Center	\$14,640	\$13,957		
Total	\$543,157	\$552,069		
Discretionary - Appropriation	\$543,157	\$552,069		

## Non Pay by Object Class

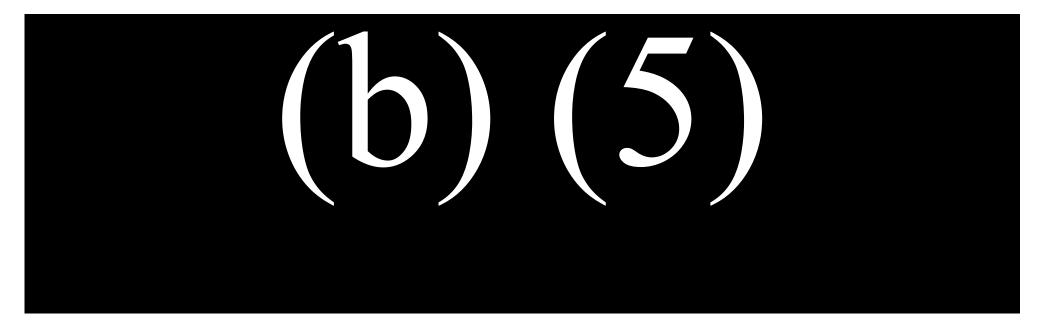
Non-Pay Object Classes	FY 2017	FY 2018	FY 2019	<b>FY 2018 to FY</b>
(Dollars in Thousands)	Enacted	<b>President's Budget</b>	<b>OMB</b> Submission	2019 Change
21.0 Travel and Transportation of Persons	\$19,089	\$20,351		
22.0 Transportation of Things	\$2,687	\$4,699		
23.1 Rental Payments to GSA	\$3,487	\$3,461		
23.2 Rental Payments to Others	\$13,003	\$12,849		(5)
23.3 Communications, Utilities, and Misc. Charges	\$12,086	\$9,104		
24.0 Printing and Reproduction	\$10	\$5		
25.1 Advisory and Assistance Services	\$14,006	\$3,200		
25.2 Other Services from Non-Federal Sources	\$86,125	\$90,100		
25.3 Other Goods and Services from Federal Sources	\$61,692	\$90,291		
25.4 Operation and Maintenance of Facilities	\$22,851	\$11,104		
25.6 Medical Care	\$22	\$11		
25.7 Operation and Maintenance of Equipment	\$196,733	\$170,374		
26.0 Supplies and Materials	\$88,296	\$113,519		
31.0 Equipment	\$4,160	\$9,047		
32.0 Land and Structures	\$18,910	\$13,954		
Total - Non Pay Object Classes	\$543,157	\$552,069		


**Operations – PPA Level III** 

#### **Budget Comparison and Adjustments**

#### **Comparison of Budget Authority and Request**

	FY 2017				FY 20		FY 2019			FY 2018 to FY 2019		
Organization	Enacted			President's Budget			OMB Submission			Total Changes		
(Dollars in Thousands)	Pos.	FTE	Amount	Pos.	FTE	Amount	Pos.	FTE	Amount	Pos.	FTE	Amount
Operations	1,553	1,465	\$266,764	1,653	1,516	\$311,136			(1)	(5	- \	
Total	1,553	1,465	\$266,764	1,653	1,516	\$311,136			(h)			
Subtotal Discretionary - Appropriation	1,553	1,465	\$266,764	1,653	1,516	\$311,136						





## **Operations-PPA Level III Summary of Budget Changes**

<b>Budget Formulation Activity</b> (Dollars in Thousands)	Positions	FTE	Amount
FY 2017 Enacted	1,553	1,465	\$266,764
FY 2018 President's Budget	1,653	1,516	\$311,136
(b) (5			

## **Operations – PPA Level III Personnel Compensation and Benefits**

# **Pay Summary**

Organization	FY 2017 Enacted			FY 2018 President's Budget			FY 2019 OMB Submission			FY 2018 to FY 2019 Total						
(Dollars in Thousands)	Pos.	FTE	Amount	Rate	Pos.	FTE	Amount	Rate	Pos.	FTE	Amount	Rate	Pos.	FTE	Amount	Rate
Operations	1,553	1,465	\$264,094	\$180 27	1,653	1,516	\$293,070	\$193 32			(1					
Total	1,553	1,465	\$264,094	\$180.27	1,653	1,516	\$293,070	\$193.32				$\mathbf{n}$				
Discretionary - Appropriation	1,553	1,465	\$264,094	\$180 27	1,653	1,516	\$293,070	\$193 32				J		)		

## Pay by Object Class

<b>Pay Object Classes</b> (Dollars in Thousands)	FY 2017 Enacted	FY 2018 President's Budget	FY 2019 OMB Submission	FY 2018 to FY 2019 Change
11.1 Full-time Permanent	\$150,445	\$157,068		
11.3 Other than Full-Time Permanent	\$26	-		
11.5 Other Personnel Compensation	\$34,302	\$39,792		
12.1 Civilian Personnel Benefits	\$79,321	\$96,210		
<b>Total - Personnel Compensation and Benefits</b>	\$264,094	\$293,070		
Positions and FTE				
Positions - Civilian	1,553	1,653		
FTE - Civilian	1,465	1,516		

		Pay Co	st Drive	rs					
Leading Pay Cost Drivers Dollars in Thousands		FY 2017 Enac	ted	FY 2	018 President's	s Budget	FY 2019 OMBJ		
Dotars in Thousands	FTE	Amount	Rate	FTE	Amount	Rate	FTE	Amount	Rate
Base	1,465	\$264,094	180.27	1,516	\$293,070	193.32	/1		
Inflation - Annualization CY2018 Inflation (Pay & Health)									
Inflation - CY2019 Inflation (Pay) @ 2.0%									
Inflation - CY2019 Inflation (Health) @ 4.6%									
Annualization - FY2018 Air & Marine Interdiction Agent Staffing									
Non-Recur - Air & Marine Interdiction Agent Staffing									
Non Recur FY2018 Air & Marine Interdiction Agent Relocations									
Realignment - Puerto Rico Trust Fund Adjustment									
Adjustments to Base Pay									
Total	1,465	\$264,094	180.27	1,516	\$293,070	193.32			

# **Operations – PPA Level III Non Pay Budget Exhibits**

# **Non Pay Summary**

<b>Organization</b> (Dollars in Thousands)	FY 2017 Enacted	FY 2018 President's Budget	FY 2019 OMB Submission	FY 2018 to FY 2019 Total Changes
Operations	\$2,670	\$18,066	(1)	
Total	\$2,670	\$18,066	(n)	
Discretionary - Appropriation	\$2,670	\$18,066		

#### Non Pay by Object Class


<b>Non Pay Object Classes</b> (Dollars in Thousands)	FY 2017 Enacted	FY 2018 President's Budget	FY 2019 OMB Submission	FY 2018 to FY 2019 Change
21.0 Travel and Transportation of Persons	\$342	\$1,926		
22.0 Transportation of Things	\$466	\$2,098		
23.3 Communications, Utilities, and Misc. Charges	\$18	\$128		
25.2 Other Services from Non-Federal Sources	\$1,807	\$11,628		
25.3 Other Goods and Services from Federal Sources	-	\$3		
25.7 Operation and Maintenance of Equipment	\$3	\$3		
26.0 Supplies and Materials	\$30	\$1,890		
31.0 Equipment	\$4	\$390		
Total - Non Pay Object Classes	\$2,670	\$18,066		

	Operations	and Support	
--	------------	-------------	--

	Non Pay Cost	Drivers		
Leading Non Pay Cost-Drivers Dollars in Thousands	FY 2017 Enacted	FY 2018 President's Budget	FY 2019 OMB Request	FY 2018 to FY 2019 Total Changes
Permanent Change of Station Costs	\$753	\$5,259		
Ammunition and Tactical Equipment	\$499	\$2,724		
HQ Administrative Costs	\$324	\$1,275		
ICASS	\$266	\$1,198		
Other costs	\$828	\$7,610		
Total - Non Pay Cost-Drivers	\$2,670	\$18,066		

-

- -




Assets and Support – PPA Level III

#### **Budget Comparison and Adjustments**

#### **Comparison of Budget Authority and Request**


Organization		FY 2 Enac		Pr	FY 20 esident's	)18 5 Budget	0	FY 2( MB Sub	-		2018 to Total Ch	FY 2019
(Dollars in Thousands)	Pos.	FTE	Amount	Pos.	FTE	Amount	Pos.	FTE	Amount	Pos.	FTE	Amount
Assets and Support	-	-	\$525,847	-	-	\$520,046			(1)	11		
Total	-	-	\$525,847	-	-	\$520,046			(h)			
Subtotal Discretionary - Appropriation	-	-	\$525,847	-	-	\$520,046			$\langle \mathbf{O} \rangle$			





AMO Assets and Support Funding Profile (\$ in thousands)										
Program Name	FY 2017 Enacted	FY 2018 President's Budget	FY 2019 OMBJ	FY 2018 to FY 2019 Changes						
A&M National Operations	\$103,808	\$83,634								
AMO Facilities	\$62 527	\$48,961								
CARMAC	\$3,793	\$3,793								
COTHEN	\$2,200	\$2,200								
Joint Air Ops/STZ	\$83,362	\$83,362								
AMO Vehicles	\$395	\$395								
Marine Operations	\$19,513	\$19,513								
MEA	-	-								
National Maintenance Program	\$15,600	\$23,974								
OAM TOMIS	\$1,462	\$3,772								
OpSTAR	\$3,315	\$3,315								
Riverine Operations	\$1,028	\$1,028								
TARS	\$56,192	\$41,246								
Tactical Aircraft Systems/Detection Operations	\$172,652	\$203,982								
UH-60	-	-								
Vessels	-	\$871								
Wulfsburg TACCOM	-	-								
Total	\$525,847	\$520,046								





Air and Marine Activity										
	FY 2013	FY 2014	FY 2015	FY 2016						
Total Launches	26,417	30,732	32,471	40,003						
Total No Launches	4,388	6,962	11,084	10,801						
Launch %	85.8%	81.5%	74.6%	83%						
Flight Hours	73,575	90,739	97,515	97,184						
Arrests	2,143	3,627	3,681	4,303						
Apprehensions	63,562	77,067	50,380	54,187						
Contraband (lbs.)	1,106,430	884,628	1,034,741	881,190						
Currency (USD)	\$20.29	\$139.78	\$44.82	\$35.68						
Conveyances	706	995	955	781						
Weapons	2,145	653	1730	940						




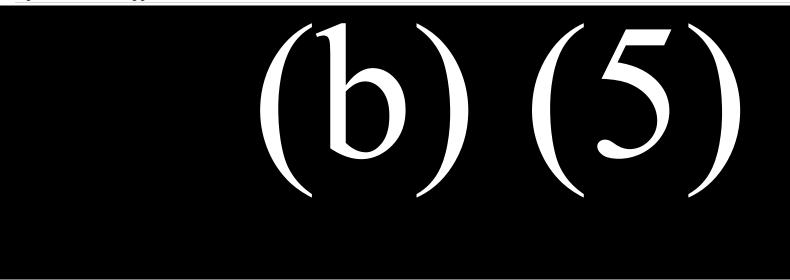












## Assets and Support – PPA Level III Summary of Budget Changes

Budget Formulation Activity (Dollars in Thousands)	Positions	FTE	Amount
FY 2017 Enacted	-		- \$525,847
FY 2018 President's Budget	-		- \$520,046
(b) (5)			

## Assets and Support – PPA Level III Non Pay Budget Exhibits

# **Non Pay Summary**


<b>Organization</b> (Dollars in Thousands)	FY 2017 Enacted	FY 2018 President's Budget	FY 2019 OMB Submission	FY 2018 to FY 2019 Total Changes
Assets and Support	\$525,847	\$520,046		
Total	\$525,847	\$520,046	$(\mathbf{h})$	
Discretionary - Appropriation	\$525,847	\$520,046		

#### Non Pay by Object Class

<b>Non Pay Object Classes</b> (Dollars in Thousands)	FY 2017 Enacted	FY 2018 President's Budget	FY 2019 OMB Submission	FY 2018 to FY 2019 Change
21.0 Travel and Transportation of Persons	\$17,533	\$17,618		
22.0 Transportation of Things	\$2,155	\$2,568		
23.1 Rental Payments to GSA	\$3,295	\$3,269		
23.2 Rental Payments to Others	\$12,987	\$12,833		
23.3 Communications, Utilities, and Misc. Charges	\$9,700	\$8,892		
25.1 Advisory and Assistance Services	\$14,006	\$3,200		
25.2 Other Services from Non-Federal Sources	\$82,270	\$70,978		
25.3 Other Goods and Services from Federal Sources	\$61,336	\$89,935		
25.4 Operation and Maintenance of Facilities	\$22,851	\$11,104		
25.7 Operation and Maintenance of Equipment	\$189,328	\$166,823		
26.0 Supplies and Materials	\$87,973	\$111,456		
31.0 Equipment	\$3,503	\$7,416		
32.0 Land and Structures	\$18,910	\$13,954		
Total - Non Pay Object Classes	\$525,847	\$520,046		

Non Pay Cost Drivers										
Leading Non Pay Cost-Drivers Dollars in Thousands	FY 2017 Revised Enacted	FY 2018 President's Budget	FY 2019 OMB Request	FY 2018 to FY 2019 Total Changes						
AMO Facilities	\$214,440	\$232,540								
National Maintenance Contract	\$116,719	\$134,819								
P 3 Maintenance Program	\$60,895	\$60,895								
Long Range Radar	\$36,826	\$36,826								
Other	\$96,967	\$54,966								
Total - Non Pay Cost-Drivers	\$525,847	\$520,046								





Air and Marine Operations Center – PPA Level III


#### **Budget Comparison and Adjustments**

#### **Comparison of Budget Authority and Request**

	FY 2017		FY 2018			FY 2019			FY 2018 to FY 2019			
Organization	Enacted		Enacted President's Budget OMB Submission		Enacted		OMB Submission		1	Fotal Ch	anges	
(Dollars in Thousands)	Pos.	FTE	Amount	Pos.	FTE	Amount	Pos.	FTE	Amount	Pos.	FTE	Amount
Air and Marine Operations Center	245	165	\$45,138	245	232	\$46,183			(1)	15		
Total	245	165	\$45,138	245	232	\$46,183			(n)			
Subtotal Discretionary - Appropriation	245	165	\$45,138	245	232	\$46,183			$(\mathbf{U})$		7	

# (b)(5)

AMOC Funding Profile (\$ in Thousands)										
Program Name	FY 2017 Enacted	FY 2018 President's Budget	FY 2019 OMBJ	FY 2018 to FY 2019 Change						
Salaries and Expenses	\$32,138	\$32,326								
AMOSS	\$7,476	\$10,478	(h)							
Intelligence and Gathering	\$5 524	\$3 379								
Total	\$45,138	\$46,183								



CBP – O&S - 213

BW23 FOIA CBP 009222

Page 2280 of 3090



## Air and Marine Operations Center – PPA Level III Summary of Budget Changes

<b>Budget Formulation Activity</b> (Dollars in Thousands)	Positions	FTE	Amount
FY 2017 Enacted	245	165	\$45,138
FY 2018 President's Budget	245	232	\$46,183
(b)(5)			

# Air and Marine Operations Center – PPA Level III Personnel Compensation and Benefits

### **Pay Summary**

Organization		FY 2	017 Enacted	1	FY 2018 President's Budget FY 2019 OMB Su			OMB Subm	ission	FY	FY 2018 to FY 2019 Total					
(Dollars in Thousands)	Pos.	FTE	Amount	Rate	Pos.	FTE	Amount	Rate	Pos.	FTE	Amount	Rate	Pos.	FTE	Amount	Rate
Air and Marine Operations Center	245	165	\$30,498	\$184 84	245	232	\$32,226	\$138 91			(1					
Total	245	165	\$30,498	\$184.84	245	232	\$32,226	\$138.91				$\mathbf{n}$				
Discretionary - Appropriation	245	165	\$30,498	\$184 84	245	232	\$32,226	\$138 91	-			J				

## Pay by Object Class

<b>Pay Object Classes</b> (Dollars in Thousands)	FY 2017 Enacted	FY 2018 President's Budget	FY 2019 OMB Submission	FY 2018 to FY 2019 Change
11.1 Full-time Permanent	\$19,597	\$21,716		
11.3 Other than Full-Time Permanent	\$4	-		
11.5 Other Personnel Compensation	\$4,783	\$1,813		
12.1 Civilian Personnel Benefits	\$6,114	\$8,697		
<b>Total - Personnel Compensation and Benefits</b>	\$30,498	\$32,226		
Positions and FTE				
Positions - Civilian	245	245		
FTE - Civilian	165	232		

		Pay Cos	st Dri	vers					
Leading Pay Cost Drivers Dollars in Thousands	FY	2017 Enacted		FY 2018	President's Budg	get	FY 2019 OMBJ		
	FTE	Amount	Rate	FTE	Amount	Rate	FTE	Amount	Rate
Base	165	\$30,498	184.84	232	\$32,226	138.91	(1)		
Inflation - Annualization CY2018 Inflation (Pay & Health)									
Inflation - CY2019 Inflation (Pay) @ 2.0%									
Inflation - CY2019 Inflation (Health) @ 4.6%									
Adjustments to Base Pay									
Total	165	\$30,498	184.84	232	\$ 32,226	138.91			

## Air and Marine Operations Center – PPA Level III Non Pay Budget Exhibits


# **Non Pay Summary**

<b>Organization</b> (Dollars in Thousands)	FY 2017 Enacted	FY 2018 President's Budget	FY 2019 OMB Submission	FY 2018 to FY 2019 Total Changes
Air and Marine Operations Center	\$14,640	\$13,957		
Total	\$14,640	\$13,957	(h)	
Discretionary - Appropriation	\$14,640	\$13,957		

### Non Pay by Object Class

<b>Non Pay Object Classes</b> (Dollars in Thousands)	FY 2017 Enacted	FY 2018 President's Budget	FY 2019 OMB Submission	FY 2018 to FY 2019 Change
21.0 Travel and Transportation of Persons	\$1,214			
22.0 Transportation of Things	\$66			
23.1 Rental Payments to GSA	\$192			
23.2 Rental Payments to Others	\$16			
23.3 Communications, Utilities, and Misc. Charges	\$2,368	\$84		
24.0 Printing and Reproduction	\$10	\$5		
25.2 Other Services from Non-Federal Sources	\$2,048	\$7,494		
25.3 Other Goods and Services from Federal Sources	\$356	\$353		
25.6 Medical Care	\$22	\$11		
25.7 Operation and Maintenance of Equipment	\$7,402	\$3,548		
26.0 Supplies and Materials	\$293	\$173		
31.0 Equipment	\$653	\$1,241		
Total - Non Pay Object Classes	\$14,640	\$13,957		

Non Pay Cost Drivers											
Leading Non Pay Cost-Drivers Dollars in Thousands	FY 2017 Enacted	FY 2018 President's Budget	FY 2019 OMB Request	FY 2018 to FY 2019 Total Changes							
C4I Systems Support Contract	\$7,582	\$8,439									
Communications/Utilities	\$2,459	\$2,459									
Maintenance & Other Contracts/Services	\$2,077	\$2,077									
Computer Equipment/Software	\$1,577	\$982									
Other Costs	\$945	\$0									
Total - Non Pay Cost-Drivers	\$14,640	\$13,957									

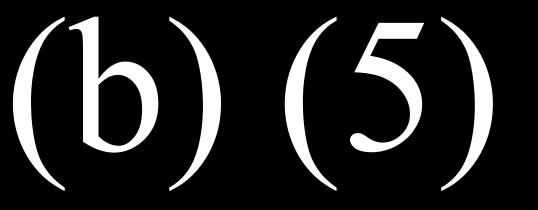



Office of International Affairs – PPA Level II


### **Budget Comparison and Adjustments**

### **Comparison of Budget Authority and Request**

Organization	FY 2017 Enacted			Pro	FY 20 esident's	)18 s Budget	FY 2019 OMB Submission			FY 2018 to FY 2019 Total Changes		
(Dollars in Thousands)	Pos.	FTE	Amount	Pos.	FTE	Amount	Pos.	FTE	Amount	Pos.	FTE	Amount
Office of International Affairs	154	168	\$36,513	170	168	\$39,784			(1)	15	- \	
Total	154	168	\$36,513	170	168	\$39,784			(n)			
Subtotal Discretionary - Appropriation	154	168	\$36,513	170	168	\$39,784						







## Office of International Affairs – PPA Level II Summary of Budget Changes

<b>Budget Formulation Activity</b> (Dollars in Thousands)	Positions	FTE	Amount
FY 2017 Enacted	154	168	\$36,513
FY 2018 President's Budget	170	168	\$39,784
(b) (5)			

# Office of International Affairs – PPA Level II Personnel Compensation and Benefits

# **Pay Summary**

Organization		FY 2(	)17 Enacted	d	FY 2018 President's Budget			FY 2019 OMB Submission				FY 2018 to FY 2019 Total				
(Dollars in Thousands)	Pos.	FTE	Amount	Rate	Pos.	FTE	Amount	Rate	Pos.	FTE	Amount	Rate	Pos.	FTE	Amount	Rate
Office of International Affairs	154	168	\$31,086	\$185 04	170	168	\$32,382	\$192 75			(1					
Total	154	168	\$31,086	\$185.04	170	168	\$32,382	\$192.75				$\mathbf{n}$				
Discretionary - Appropriation	154	168	\$31,086	\$185 04	170	168	\$32,382	\$192 75								

# Pay by Object Class

Pay Object Classes (Dollars in Thousands)	FY 2017 Enacted	FY 2018 President's Budget	FY 2019 OMB Submission	FY 2018 to FY 2019 Change
11.1 Full-time Permanent	\$20,217	\$19,914		
11.3 Other than Full-Time Permanent	\$209	\$50		
11 5 Other Personnel Compensation	\$3,234	\$1,292		
12.1 Civilian Personnel Benefits	\$7,426	\$11,126		
<b>Total - Personnel Compensation and Benefits</b>	\$31,086	\$32,382		
Positions and FTE				
Positions - Civilian	154	170		
FTE Civilian	168	168		

		Pay Cost	t Driv	ers					
<b>Leading Pay Cost Drivers</b> Dollars in Thousands	FY 2017 Enacted			FY 2018 President's Budget			FY 2019 OMBJ		
	FTE	Amount	Rate	FTE	Amount	Rate	FTE	Amount	Rate
Base	168	\$31,086	185.04	168	\$32,382	192.75	/1		
Inflation - Annualization CY2018 Inflation (Pay & Health)							1h		
Inflation - CY2019 Inflation (Pay) @ 2.0%									)
Inflation - CY2019 Inflation (Health) @ 4.6%									
Adjustments to Base Pay									
Total	168	\$31,086	185.04	168	\$32,382	192.75			

# Office of International Affairs – PPA Level II Non Pay Budget Exhibits

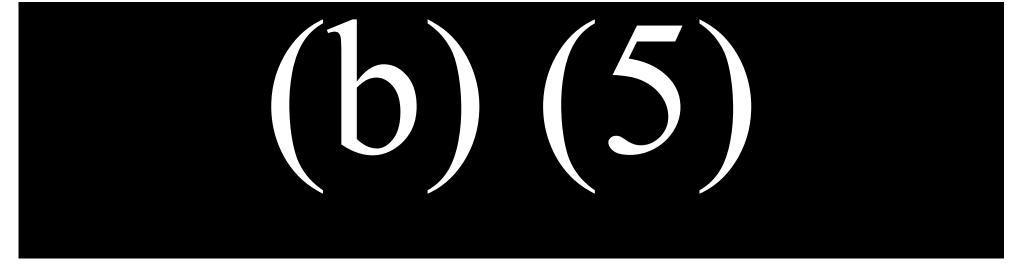
## **Non Pay Summary**

<b>Organization</b> (Dollars in Thousands)	FY 2017 Enacted	FY 2018 President's Budget	FY 2019 OMB Submission	FY 2018 to FY 2019 Total Changes
Office of International Affairs	\$5,427	\$7,402		
Total	\$5,427	\$7,402	(h)	
Discretionary - Appropriation	\$5,427	\$7,402		$(\mathbf{C})$

### Non Pay by Object Class

<b>Non Pay Object Classes</b> (Dollars in Thousands)	FY 2017 Enacted	FY 2018 President's Budget	FY 2019 OMB Submission	FY 2018 to FY 2019 Change
21.0 Travel and Transportation of Persons	\$727	\$1,015		
23.2 Rental Payments to Others	\$538	\$451		
23.3 Communications, Utilities, and Misc. Charges	\$524	\$520		
25.2 Other Services from Non-Federal Sources	\$3,440	\$5,220		
26.0 Supplies and Materials	\$164	\$162		
31.0 Equipment	\$34	\$34		
Total - Non Pay Object Classes	\$5,427	\$7,402		

Non Pay Cost Drivers										
Leading Non Pay Cost-Drivers Dollars in Thousands	FY 2017 Enacted	FY 2018 President's Budget	FY 2019 OMB Request	FY 2018 to FY 2019 Total Changes						
Overseas Operating Budget	\$2,680	\$2,680								
Relocations	\$1,109	\$1,109								
Travel	\$390	\$390								
Department of State Overarching Costs	\$339	\$2,314								
Other Costs	\$909	\$909								
Total - Non Pay Cost-Drivers	\$5,427	\$7,402								

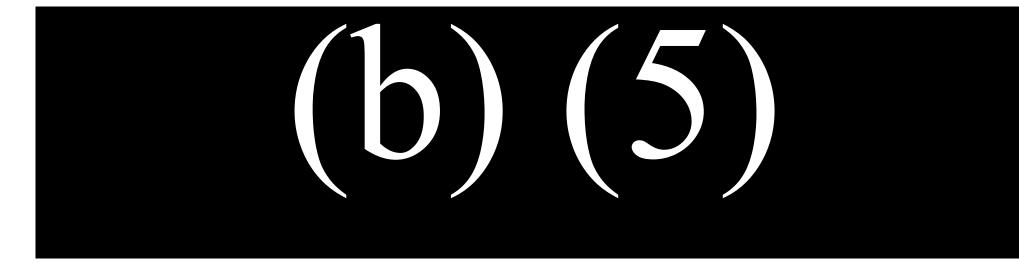


Office of Intelligence Affairs – PPA Level II

### **Budget Comparison and Adjustments**


### **Comparison of Budget Authority and Request**


	FY 2017			FY 2018			FY 2019	FY 2018 to FY 2019	
Organization	Enacted			President's Budget			OMB Submission	Total Changes	
(Dollars in Thousands)	Pos.	FTE	Amount	Pos.	FTE	Amount	(1)		
Office of Intelligence	323	271	\$58,492	391	268	\$50,984			
Total	323	271	\$58,492	391	268	\$50,984			
Subtotal Discretionary - Appropriation	323	271	\$58,492	391	268	\$50,984			

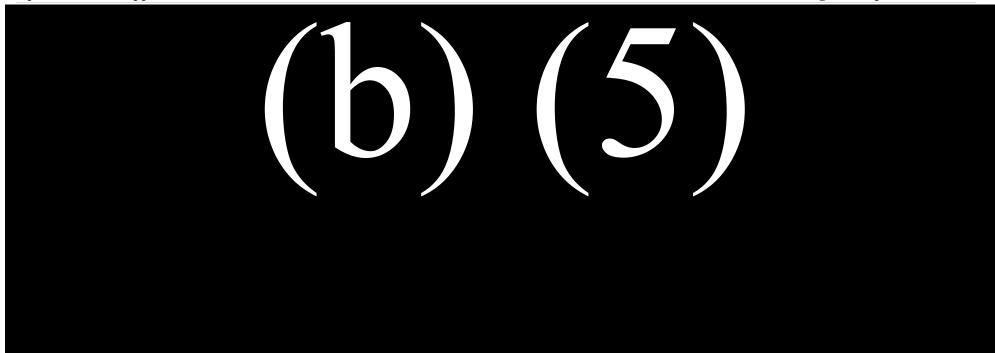


#### **Integrated Operations - PPA**

Office	FY 2017 Enacted	FY 2018 President's Budget	FY 2019 OMBJ	FY 2018 to FY 2019 Change
Strategic Intelligence and Analysis Division	\$4,075	\$5,021		
Analytic Standards and Programs Division	\$526	\$2,326		
Collection Division	\$21,983	\$21,662		
Field Intelligence Division	\$11,623	\$4,827		
Current and Emerging Threat Intelligence Division	\$834	\$2,087		
Operational Field Testing Division	\$1,916	\$1,813		
Confidential Human Source Division	\$1,517	\$1,700		
Business Support (Assistant Commissioner's Office, Training, Security, RMD, Policy)	\$11,829	\$3,312		
Weapons of Mass Destruction Division	\$386	\$1,200		
Counterintelligence Division	\$345	\$1,126		
Analytical Framework for Intelligence Division	\$3,458	\$5,910		
Total	\$58,492	\$50,984		







## Office of Intelligence – PPA Level II Summary of Budget Changes

<b>Budget Formulation Activity</b> (Dollars in Thousands)	Positions	FTE	Amount
FY 2017 Enacted	323	271	\$58,492
FY 2018 President's Budget	391	268	\$50,984
(b) (5)			

## Office of Intelligence – PPA Level II Personnel Compensation and Benefits

## **Pay Summary**

Organization		FY 2017 Enacted FY 2018 President's Budget			FY 2019 OMB Submission			ission	FY 2018 to FY 2019 Total							
(Dollars in Thousands)	Pos.	FTE	Amount	Rate	Pos.	FTE	Amount	Rate	Pos.	FTE	Amount	Rate	Pos.	FTE	Amount	Rate
Office of Intelligence	323	271	\$39,640	\$146 27	391	268	\$34,045	\$127 03			(		11			
Total	323	271	\$39,640	\$146.27	391	268	\$34,045	\$127.03				n)				
Discretionary - Appropriation	323	271	\$39,640	\$146 27	391	268	\$34,045	\$127 03					( )			

# Pay by Object Class

<b>Pay Object Classes</b> (Dollars in Thousands)	FY 2017 Enacted	FY 2018 President's Budget	FY 2019 OMB Submission	FY 2018 to FY 2019 Change
11.1 Full-time Permanent	\$29,808	\$24,370		
11.3 Other than Full-Time Permanent	\$65	\$49		
11.5 Other Personnel Compensation	\$1,193	\$976		
12.1 Civilian Personnel Benefits	\$8,574	\$8,650		
<b>Total - Personnel Compensation and Benefits</b>	\$39,640	\$34,045		
Positions and FTE				
Positions - Civilian	323	391		
FTE - Civilian	271	268		

		Pay Cost	t Driv	ers					
Leading Pay Cost Drivers Dollars in Thousands	FY 2017 Enacted			FY 2018 President's Budget			FY 2019 OMBJ		
	FTE	Amount	Rate	FTE	Amount	Rate	FTE	Amount	Rate
Base	271	\$39,640	146.27	268	\$34,045	127.03	/1		
Inflation - Annualization CY2018 Inflation (Pay & Health)									
Inflation - CY2019 Inflation (Pay) @ 2.1%								) ( 、	ノリ
Inflation - CY2019 Inflation (Health) @ 4.6%									
Annualization - FY2018 PED Analysts									
Transfers - Internal Pay Adjustment (correction)									
Adjustments to Base Pay									
Total	271	\$39,640	146.27	268	\$34,045	127.03			

# Office of Intelligence – PPA Level II Non Pay Budget Exhibits

# **Non Pay Summary**

<b>Organization</b> (Dollars in Thousands)	FY 2017 Enacted	FY 2018 President's Budget	FY 2019 OMB Submission	FY 2018 to FY 2019 Total Changes
Office of Intelligence	\$18,852	\$16,939	(1)	
Total	\$18,852	\$16,939	(h)	
Discretionary - Appropriation	\$18,852	\$16,939		

### Non Pay by Object Class

<b>Non Pay Object Classes</b> (Dollars in Thousands)	FY 2017 Enacted	FY 2018 President's Budget	FY 2019 OMB Submission	FY 2018 to FY 2019 Change
21.0 Travel and Transportation of Persons	\$1,187	\$1,699		
22.0 Transportation of Things	\$2	\$2		
23.1 Rental Payments to GSA	\$37	\$37		
23.2 Rental Payments to Others	\$5	\$5		
23.3 Communications, Utilities, and Misc. Charges	\$146	\$211		
24.0 Printing and Reproduction	\$3	\$3		
25.2 Other Services from Non-Federal Sources	\$11,166	\$8,627		
25.3 Other Goods and Services from Federal Sources	-	\$2		
25.7 Operation and Maintenance of Equipment	\$3,082	\$3,081		
26.0 Supplies and Materials	\$532	\$546		
31.0 Equipment	\$2,692	\$2,726		
Total - Non Pay Object Classes	\$18,852	\$16,939		

	Non Pay Cost l	Drivers			
Leading Non Pay Cost-Drivers Dollars in Thousands					
OI Contracts	\$4,456	\$8,506			
OI AFI O&M Contracts	\$9,586	\$3,204			
OI Equipment	\$2,140	\$2,544			
OI Travel	\$874	\$986			
Other Costs	\$1,796	\$1,699			
Total - Non Pay Cost-Drivers	\$18,852	\$16,939			




**Office of Training and Development – PPA Level II** 

# **Budget Comparison and Adjustments**

### **Comparison of Budget Authority and Request**

		FY 2	017		FY 2	018	FY 2019			FY 2018 to FY 2019		
Organization		Enac	eted	President's Budget			OMB Submission			Total Changes		
(Dollars in Thousands)	Pos. FTE Amount			Pos.	FTE	Amount	Pos.	FTE	Amount	Pos.	FTE	Amount
Office of Training and Development	-	-	\$5,807	-	-	\$6,534			(1)	(5		
Total	-	-	\$5,807	-	-	\$6,534			$(\mathbf{D})$			
Subtotal Discretionary - Appropriation	-	-	\$5,807	-	-	\$6,534						



**Types of Training Programs Funded under this PPA** 

Program	Training Seats Filled for FY 2017	Training Seats Planned for FY 2018	Training Seats Projected for FY 2019
Basic Training	396	527	$(1_{2})$ (5)
Intelligence	790	893	
Total	1,186	1,420	

## Office of Training and Development – PPA Level II Summary of Budget Changes

	<b>Budget Formulation Activity</b> (Dollars in Thousands)					
FY 2017 Enacted			-	-	\$5,807	
FY 2018 President's Budget			-	_	\$6,534	
	(b)	(5)				

## Office of Training and Development – PPA Level II Non Pay Budget Exhibits

# **Non Pay Summary**


<b>Organization</b> (Dollars in Thousands)	FY 2017 Enacted	FY 2018 President's Budget	FY 2019 OMB Submission	FY 2018 to FY 2019 Total Changes
Office of Training and Development	\$5,807	\$6,534	(1)	
Total	\$5,807	\$6,534	(h)	
Discretionary - Appropriation	\$5,807	\$6,534		

### Non Pay by Object Class

<b>Non Pay Object Classes</b> (Dollars in Thousands)	FY 2017 Enacted	FY 2018 President's Budget	FY 2019 OMB Submission	FY 2018 to FY 2019 Change
21.0 Travel and Transportation of Persons	\$4,457	\$4,611		
23.3 Communications, Utilities, and Misc. Charges	\$4	\$5		
25.2 Other Services from Non-Federal Sources	\$1,334	\$1,676		
26.0 Supplies and Materials	\$12	\$166		
31.0 Equipment	-	\$76		
Total - Non Pay Object Classes	\$5,807	\$6,534		

### **Non Pay Cost Drivers**

Leading Non Pay Cost Drivers Dollars in Thousands	FY 2017 Enacted	FY 2018 President's Budget	FY 2019 OMB Request	FY 2018 to FY 2019 Total Changes
Intelligence Training Program	\$3,150	\$3,150	$(1_{a})$	(5)
Air & Marine Operations (AMO) Training Program	\$2,657	\$3,384		
Total - Non Pay Cost-Drivers	\$5,807	\$6,534		




**Operations and Support-PPA Level II** 

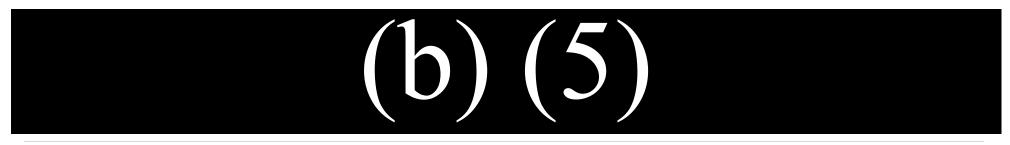
### **Budget Comparison and Adjustments**

### **Comparison of Budget Authority and Request**

		FY 2	017		FY 2	-		FY 2(	)19	FY 2018 to FY 2019		
Organization		Enac	ted	President's Budget			OMB Submission			Total Changes		
(Dollars in Thousands)	Pos. FTE Amount Po		Pos.	FTE	Amount	Pos.	FTE	Amount	Pos.	FTE	Amount	
Operations Support	478	368	\$93,259	516	415	\$103,571			$(1_{-})$	15		
Total	478	368	\$93,259	516	415	\$103,571			$(\mathbf{D})$			
Subtotal Discretionary - Appropriation	478	368	\$93,259	516	415	\$103,571						




Operations Support Funding Profile (\$ in Thousands)											
Office	FY 2017 Enacted	FY 2018 President's Budget	FY 2019 OMBJ	FY 2018 to FY 2019 Change							
Joint Task Force – West, Arizona	\$5,282	\$5,293									
Joint Task Force – West	\$0	\$6,199									
Operations Support	\$87,977	\$92,079									
Total	\$93,259	\$103,571									




CBP – O&S - 241


BW23 FOIA CBP 009250

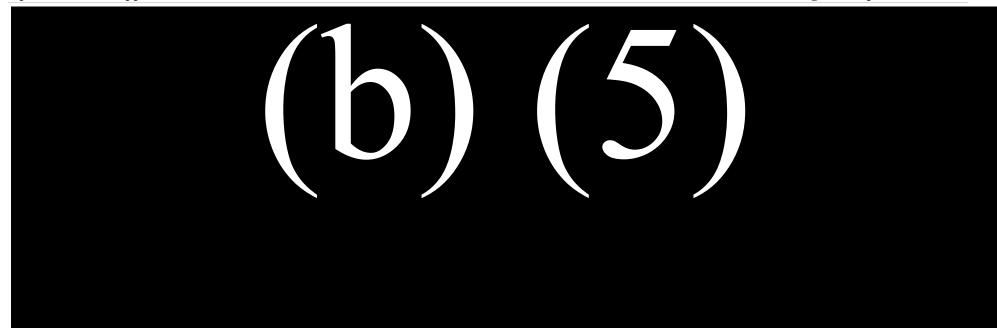
Page 2308 of 3090





Operations Support Funding Profile (\$ in Thousands)												
Office	FY 2017 Enacted	FY 2018 President's Budget	FY 2019 OMBJ	FY 2018 to FY 2019 Change								
PARE	\$7,240	\$8,025										
Policy	\$1,387	\$1,641										
Commissioner's Situation Room	\$1,862	\$2,646										
Laboratories & Scientific Services	\$44,311	\$44,431										
Law Enforcement Safety & Compliance	\$32,698	\$33,526										
Total	\$87,498	\$90,269										





## **Operations and Support - PPA Level II Summary of Budget Changes**

Budget Formulation Activity (Dollars in Thousands)	Positions	FTE	Amount
FY 2017 Enacted	478	368	\$93,259
FY 2018 President's Budget	516	415	\$103,571
(b) (5)			

### **Operations and Support – PPA Level II Personnel Compensation and Benefits**

# **Pay Summary**

Organization		FY 2017 EnactedFY 2018 President's Budget					FY	2019 C	MB Subm	ission	FY 2018 to FY 2019 Total					
(Dollars in Thousands)	Pos.	FTE	Amount	Rate	Pos.	FTE	Amount	Rate	Pos.	FTE	Amount	Rate	Pos.	FTE	Amount	Rate
Operations Support	478	368	\$58,857	\$159 94	516	415	\$66,908	\$161 22			(					
Total	478	368	\$58,857	\$159.94	516	415	\$66,908	\$161.22				h)				
Discretionary - Appropriation	478	368	\$58,857	\$159 94	516	415	\$66,908	\$161 22				$\boldsymbol{\mathcal{O}}$	()			

# Pay by Object Class

<b>Pay Object Classes</b> (Dollars in Thousands)	FY 2017 Enacted	FY 2018 President's Budget	FY 2019 OMB Submission	FY 2018 to FY 2019 Change
11.1 Full-time Permanent	\$39,560	\$43,957		
11.3 Other than Full-Time Permanent	\$238	\$398		
11.5 Other Personnel Compensation	\$3,096	\$3,629		
12.1 Civilian Personnel Benefits	\$15,963	\$18,924		
<b>Total - Personnel Compensation and Benefits</b>	\$58,857	\$66,908		
Positions and FTE				
Positions - Civilian	478	516		
FTE - Civilian	368	415		

Pay Cost Drivers									
<b>Leading Pay Cost Drivers</b> Dollars in Thousands	FY 2017 Enacted		FY 2018 President's Budget		FY 2019 OMBJ				
	FTE	Amount	Rate	FTE	Amount	Rate	FTE	Amount	Rate
Base	368	\$58,857	159.94	415	\$66,908	161.22	/1 \		
Inflation - Annualization CY2018 Inflation (Pay & Health)									
Inflation - CY2019 Inflation (Pay) @ 2.0%									
Inflation - CY2019 Inflation (Health) @ 4.6%									
Adjustments to Base Pay									
Total	368	\$58,857	159.94	415	\$66,908	161.22			

## **Operations and Support – PPA Level II Non Pay Budget Exhibits**


# **Non Pay Summary**

<b>Organization</b> (Dollars in Thousands)	FY 2017 Enacted	FY 2018 President's Budget	FY 2019 OMB Submission	FY 2018 to FY 2019 Total Changes
Operations Support	\$34,402	\$36,663	(1)	
Total	\$34,402	\$36,663	(h)	( )
Discretionary - Appropriation	\$34,402	\$36,663		

### Non Pay by Object Class

<b>Non Pay Object Classes</b> (Dollars in Thousands)	FY 2017 Enacted	FY 2018 President's Budget	FY 2019 OMB Submission	FY 2018 to FY 2019 Change
21.0 Travel and Transportation of Persons	\$1,581	\$2,588		
22.0 Transportation of Things	\$30	\$30		
23.3 Communications, Utilities, and Misc. Charges	\$787	\$835		
25.1 Advisory and Assistance Services	\$29	\$29		
25.2 Other Services from Non-Federal Sources	\$17,756	\$18,707		
26.0 Supplies and Materials	\$6,920	\$6,754		
31.0 Equipment	\$7,299	\$7,720		
Total - Non Pay Object Classes	\$34,402	\$36,663		

Non Pay Cost Drivers						
Leading Non Pay Cost-Drivers Dollars in Thousands	FY 2017 Revised Enacted	FY 2018 President's Budget	FY 2019 OMB Request	FY 2018 to FY 2019 Total Changes		
Less Lethal Supplies to the Field	\$4,000	\$4,000				
Weapons Parts	\$3,200	\$3,200				
Funding to OIT	\$2,908	\$2,908				
IAA with ICE	\$1,215	\$1,215				
Other Costs	\$23,079	\$25,340				
Total - Non Pay Cost-Drivers	\$34,402	\$36,663				



# **Department of Homeland Security**

## U.S. Customs and Border Protection Procurement, Construction, and Improvements



Fiscal Year 2019 OMB Justification

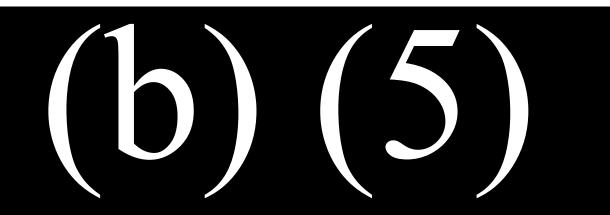
## **Table of Contents**

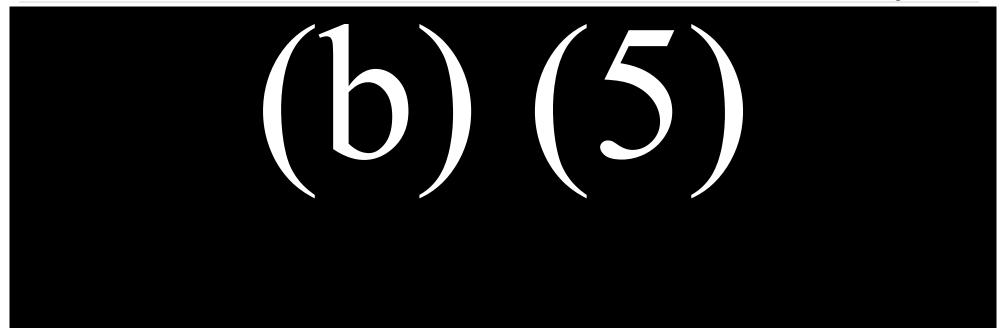
ocurement, Construction, and Improvements	1
Budget Comparison and Adjustments	
Non Pay Budget Exhibits	
Capital Investments Exhibits	9
Mission Support Assets and Infrastructure – PPA	
Budget Comparison and Adjustments	
Non Pay Budget Exhibits	
Capital Investments Exhibits	
Revenue Modernization – Investment	
COSS Transformation Initiative – Investment	
Border Security Assets and Infrastructure PPA	
Budget Comparison and Adjustments	
Non Pay Budget Exhibits	25
Capital Investments Exhibits	
Integrated Fixed Towers (ITFs) – Investment	
Remote Video Surveillance Systems (RVSS) – Investment	
Unattended Ground Sensors Investment	
Mobile Video Surveillance System-Investment	
Border Wall Construction – Investment	
Trade and Travel Assets and Infrastructure – PPA	45
Budget Comparison and Adjustments	
Non Pay Budget Exhibits	48
Capital Investments Exhibits	
Non-Intrusive Inspection (NII) Systems Program – Investment	
Integrated Operations Assets and Infrastructure – PPA	
Budget Comparison and Adjustments	

U.S. Customs and Border Protection	Procurement, Construction, and Improvements
U.S. Customs and Border Protection Non Pay Budget Exhibits	
Capital Investments Exhibits	
Airframes and Sensors – PPA Level II	
Coastal Interceptor Vessels – PPA Level II	
Other Systems and Assets – PPA Level II	
Construction and Facility Improvements – PPA	
Budget Comparison and Adjustments	
Non Pay Budget Exhibits	
Capital Investments Exhibits	
Border Patrol Facilities – Investment	
OFO Facilities – Investment	

## Procurement, Construction, and Improvements Budget Comparison and Adjustments Comparison of Budget Authority and Request

<b>Organization</b> (Dollars in Thousands)	FY 2017 Enacted	FY 2018 President's Budget	FY 2019 OMB Submission	FY 2018 to FY 2019 Total Changes
Mission Support Assets and Infrastructure	\$30,000	\$26,433		
Border Security Assets and Infrastructure	\$533,042	\$1,715,163		
Trade and Travel Assets and Infrastructure	\$71,142	\$109,240		
Integrated Operations Assets and Infrastructure	\$116,058	\$153,108		
Construction and Facility Improvements	\$20,775	\$59,775		
Total	\$771,017	\$2,063,719		
Discretionary - Appropriation	\$771,017	\$2,063,719		





## Procurement, Construction, and Improvements Budget Authority and Obligations

<b>Budget Authority</b> (Dollars in Thousands)	FY 2017	FY 2018	FY 2019
Enacted/Request	\$771,017	\$2,063,719	(h) (5)
Carryover and/or Recoveries (Actual/Estimates/Projections)	-	<b>\$2,063,719</b> \$182,412	(0)(3)
Rescissions to Current Year/Budget Year	-	-	
Net Sequestered Resources	-	-	
Supplementals	-	-	
Total Budget Authority	\$771,017	\$2,246,131	
Collections – Reimbursable Resources	-	-	
Total Budget Resources	\$771,017	\$2,246,131	
Obligations (Actual/Projections/Estimates)	\$141,985	\$157,512	
Personnel: Positions and FTE			
Enacted/Request Positions	-	-	
Enacted/Request FTE	-	-	
Onboard and Actual FTE; Includes Collections - Reimbursable Resou	urces		
Onboard (Actual/Estimates/Projections)	-		
FTE (Actual/Estimates/Projections)	-	-	

## Procurement, Construction, and Improvements Summary of Budget Changes

	<b>Budget Formulation Activity</b> (Dollars in Thousands)		Positions	FTE	Amount
FY 2017 Enacted			-	-	\$771,017
FY 2018 President's Budget			-	-	\$2,063,719
	(b)	(5)			

## Procurement, Construction, and Improvements Non Pay Budget Exhibits

## Non Pay by Object Class

<b>Non-Pay Object Classes</b> (Dollars in Thousands)	FY 2017 Enacted	FY 2018 President's Budget	FY 2019 OMB Submission	FY 2018 to FY 2019 Change
23.3 Communications, Utilities, and Misc. Charges	\$250	-		
25.2 Other Services from Non-Federal Sources	\$169,307	\$28,091		
25.3 Other Goods and Services from Federal Sources	-	\$1,000		
25.7 Operation and Maintenance of Equipment	\$8,758	\$24,183		
26.0 Supplies and Materials	\$451	\$458		
31.0 Equipment	\$569,476	\$329,235		
32.0 Land and Structures	\$22,775	\$1,680,752		
Total - Non Pay Object Classes	\$771,017	\$2,063,719		

# Procurement, Construction, and Improvements

## **Capital Investments Exhibits**

## **Capital Investments**

<b>Investment</b> (Dollars in Thousands)	Unique Item Identifier	Acquisition Level	Procurement/ Construction	IT/Non IT	MAOL	FY 2017 Enacted	FY 2018 President's Budget	FY 2019 OMB Submission
Remote Video Surveillance Systems (RVSS)	024-000005220	1	Procurement	IT	Yes	\$47,000	\$46,193	\$88,318
Non-Intrusive Inspection (NII) Systems Program	024-000005119	1	Procurement	IT	Yes	\$43,815	\$109,240	(h) (5)
Cross Border Tunnel Threat	024-000005236	1	Procurement	IT	Yes	\$1,283	\$8,955	(U) $(J)$
Automated Commercial Environment (ACE)	024-000005053	1	Procurement	IT	Yes	\$17,027	-	
Integrated Fixed Towers (IFTs)	024-000005217	2	Procurement	IT	Yes	\$43,459	\$17,438	
Mobile Video Surveillance System (MVSS)	N024-000005254	2	Procurement	Non-IT	Yes	\$21,500	\$1,600	
Revenue Modernization	024-000005257	3	Procurement	IT	Yes	\$30,000	\$26,433	
COSS Transformation Initiative	024-000005262	3	Procurement	IT	Yes	-	-	
Unattended Ground Sensors	N024-000005215	3	Procurement	Non-IT	No	-	\$20,000	
Border Security Assets and Infrastructure End Items	-	-	Procurement	Non-IT	No	\$1,200	-	
Border Wall Construction	024-000005266	1	Construction	Non-IT	Yes	-	\$1,571,239	
Tactical Infrastructure	N024-000005109	1	Construction	Non-IT	Yes	\$418,600	\$49,738	
Trade and Travel Assets and Infrastructure End Items	-	-	-	-	-	\$10,300	-	
KA350-CER Multi Enforcement Aircraft (MEA)	N024-000005258	1	Procurement	Non-IT	Yes	\$66,900	\$55,530	
UH-60 Medium Lift Helicopter	N024-000005259	1	Procurement	Non-IT	Yes	\$14,758	\$14,034	
Coastal Interceptor Vessels	N024-000005260	3	Procurement	Non-IT	No	-	\$3,573	
MEA-Based VADER	-	-	Procurement	Non-IT	No	-	\$11,000	
Aircraft Sensor Upgrades	-	-	Procurement	Non-IT	No	-	\$7,800	
Wulfsburg Tactical Communications	024-000005255	3	Procurement	Non-IT	No	-	\$13,250	
FAA Next Generation	N024-000005247	Non-Major	Procurement	Non-IT	No	\$2,900	\$3,300	
Airframes and Sensors End Items	-	-	Procurement	Non-IT	-	\$31,500	-	
Light Enforcement Helicopters	-	-	Procurement	Non-IT	No	-	\$43,421	
DoD Technology Re-Use	-	-	Procurement	Non-IT	No	-	\$1,200	
Border Patrol Facilities	N024-000005113	1	Construction	Non-IT	No	\$6,000	\$45,000	
OFO Facilities	N024-000005173	2	Construction	Non-IT	No	\$14,775	\$14,775	

#### **Procurement, Construction, and Improvements**

## Mission Support Assets and Infrastructure – PPA Budget Comparison and Adjustments

## **Comparison of Budget Authority and Request**

<b>Organization</b> (Dollars in Thousands)	FY 2017 Enacted	FY 2018 President's Budget	FY 2019 OMB Submission	FY 2018 to FY 2019 Total Changes
Revenue Modernization	\$30,000	\$26,433		
COSS Transformation Initiative	-	-		
Total	\$30,000	\$26,433		
Discretionary - Appropriation	\$30,000	\$26,433		

## Mission Support Assets and Infrastructure – PPA Budget Authority and Obligations

<b>Budget Authority</b> (Dollars in Thousands)	FY 2017	FY 2018	FY 2019
Enacted/Request	\$30,000	\$26,433	(h) (5)
Carryover and/or Recoveries (Actual/Estimates/Projections)	-	-	(0)(3)
Rescissions to Current Year/Budget Year	-	-	
Net Sequestered Resources	-	-	
Supplementals	-	-	
Total Budget Authority	\$30,000	\$26,433	
Collections – Reimbursable Resources	-	-	
Total Budget Resources	\$30,000	\$26,433	
Obligations (Actual/Projections/Estimates)	-	-	
Personnel: Positions and FTE			
Enacted/Request Positions	-	-	
Enacted/Request FTE	-	-	
<b>Onboard and Actual FTE; Includes Collections - Reimbursable Resource</b>	s		
Onboard (Actual/Estimates/Projections)	-	_	
FTE (Actual/Estimates/Projections)	-	-	

#### **Procurement, Construction, and Improvements**

## Mission Support Assets and Infrastructure – PPA Summary of Budget Changes

<b>Budget Formulation Activity</b> (Dollars in Thousands)		Positions	FTE	Amount
FY 2017 Enacted		-	-	\$30,000
FY 2018 President's Budget		-	-	\$26,433
	(b)(5)			


## Mission Support Assets and Infrastructure – PPA Non Pay Budget Exhibits

# Non Pay by Object Class

<b>Non-Pay Object Classes</b> (Dollars in Thousands)	FY 2017 Enacted	FY 2018 President's Budget	FY 2019 OMB Submission	FY 2018 to FY 2019 Change
25.2 Other Services from Non-Federal Sources	\$18,047	\$26,433	(1, )	$(\boldsymbol{5})$
31.0 Equipment	\$11,953	-		
Total - Non Pay Object Classes	\$30,000	\$26,433		

## **Non Pay Cost Drivers**

Leading Cost-Drivers	FY 2017 Enacted	FY 2018 Presidentia Pudget	FY 2019 Bogmost	FY 2018 to FY 2019
	Enacted	President's Budget	Request	Changes
Service Contracts	\$27,132	\$19,322		
Hardware / Software	\$2,868	\$4,032		
System Development Costs	\$0	\$3,079		
Total - Non Pay Cost-Drivers	\$30,000	\$26,433		



## Mission Support Assets and Infrastructure – PPA Capital Investments Exhibits

## **Capital Investments**

<b>Investment</b> (Dollars in Thousands)	Unique Item Identifier	Acquisition Level	Procurement/ Construction	IT/Non IT	MAOL	FY 2017 Enacted	FY 2018 President's Budget	FY 2019 OMB Submission
Revenue Modernization	024-000005257	3	Procurement	IT	Yes	\$30,000	\$26,433	(b)(5)
COSS Transformation Initiative	024-000005262	3	Procurement	IT	Yes	-	-	

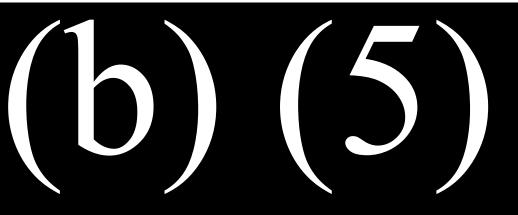
## **Revenue Modernization – Investment Capital Investments Exhibits**

## **Procurement**/Acquisition Programs


#### **Revenue Modernization**

#### **Procurement, Construction, and Improvements Funding**


<b>Investment</b> (Dollars in Thousands)	Unique Item Identifier	Acquisition Level	Procurement/ Construction	IT/Non- IT	MAOL	FY 2017 Enacted	FY 2018 President's Budget	FY 2019 OMB Submission
Revenue Modernization	024-000005257	3	Procurement	IT	Yes	\$30,000	\$26,433	(b)(5)



**Procurement, Construction, and Improvements** 



#### **Procurement, Construction, and Improvements**




#### **Overall Investment Funding**

	Prior Years	FY 2017 Enacted	FY 2018 President's Budget	FY 2019 Request
Operations and Support		-	\$1,983	$(1_{2})$ (5)
Procurement, Construction, and Investments		\$30,000	\$26,433	
Research and Development		-		
Project Funding	\$10,000*	\$30,000	\$28,416	
Obligations	\$10,000	\$22,189		
Expenditures	\$5,820	\$3,650		

Adjusted following a \$20.0M rescission enacted by the FY 2017 Department of Homeland Security Appropriations Act.

#### **Contract Information (Current/Execution Year, Budget Year)**

Contract Number	Contractor	Туре	Award Date (mo/yr)	Start Date (mo/yr)	End Date (mo/yr)	EVM in Contract	Total Value
HSBP1017F00010	CSRA	Time and Materials	12/19/16	12/19/16	3/18/18	No	\$5,462
HSBP1014J00280	Grant Thornton	Time and Materials	7/22/2014	7/22/2014	9/30/2017	No	\$25,810
HSBP1013D00021	Unisys	Cost Plus Fixed Fee	9/30/2016	9/30/2016	9/29/2017	No	\$5,435
HSBP1016F00032	CSRA	Time and Materials	2/25/2016	2/25/2016	2/11/2018	No	\$4,560



#### Investment Schedule

	n Work	Project Work		
Initiated	Completed	Initiated	Completed	
	FY 2	017		
10/2016	12/2016			
1/2017	2/2017			
		10/2016	3/2017	
9/2016	9/2017			
		12/2016	4/2017	
	FY 2	018		
5/2017	2/2018			
2/2017	4/2018			
		2/2018		
		1/2017	2/2018	
		9/2017	5/2018	
		2/2017	9/2018	
	FY 2	019		
	10/2016 1/2017 9/2016 5/2017	FY 2         10/2016       12/2016         1/2017       2/2017         9/2016       9/2017         9/2017       2/2018         2/2017       4/2018         1       1	FY 2017         10/2016       12/2016         1/2017       2/2017         9/2016       9/2017         9/2016       9/2017         12/2016       12/2016         FY 2018         5/2017       2/2018         2/2017       4/2018         1/2017       1/2017         9/2017       9/2017	


## COSS Transformation Initiative – Investment Capital Investments Exhibits

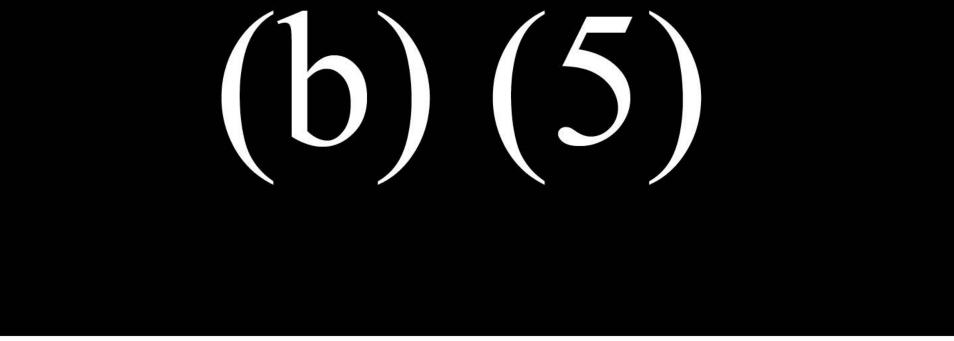
## **Procurement/Acquisition Programs**

#### **COSS Transformative Initiative**

#### Procurement, Construction, and Improvements Funding

	<b>Investment</b> (Dollars in Thousands)	Unique Item Identifier	Acquisition Level	Procurement/ Construction	IT/Non IT	MAOL	FY 2017 Enacted	FY 2018 President's Budget	FY 2019 OMB Submission
,	COSS Transformation Initiative	024-000005262	3	Procurement	IT	Yes	-	-	(b)(5)






#### **Overall Investment Funding**

	Prior Years	FY 2017 Enacted	FY 2018 President's Budget	FY 2019 Request
Operations and Support		82	( <del>2</del> )	$(1_{2})$ (5)
Procurement, Construction, and Investments	,	( <del>0</del> )	3 <del>5</del> 4	(b) (5)
Research and Development			17	$(\mathbf{C})$
Project Funding			-	
Obligations	-			
Expenditures	-	-10		

#### Contract Information (Current/Execution Year, Budget Year)

Contract Number	Contractor	Туре	Award Date (mo/yr)	Start Date (mo/yr)	End Date (mo/yr)	EVM in Contract	Total Value
CBP - CTI - 1014A00003-HSBP1016F00395 (FSD Support)	CSRA	FFP Task Order	9/2016	9/2016	3/2018	No	\$1,510
CBP - CTI - HSBP1013D00021-1016J00902 (OIT Support)	Unisys	Cost Plus Omnibus Task Order	9/30/2016	9/2016	3/2018	No	\$4,444
CBP - CTI - HSHQDC13DE2057- HSBP1016J00877 (Automated Scheduling Tool)	Viatech	FFP Contract	9/2016	9/2016	9/2020	No	\$19,000



Investment Schedule

Description	Design	ı Work	Projec	t Work			
	Initiated Completed		Initiated	Completed			
	FY 2017						
(No Funding – No Work)							
ADE 2C	11/2016	11/2016	11/2016	11/2016			
		FY	2018				
(No Funding – No Work)							
		FY	2019				
	(b)(5)						

Border Security Assets and Infrastructure PPA

## **Budget Comparison and Adjustments**

## **Comparison of Budget Authority and Request**

<b>Organization</b> (Dollars in Thousands)	FY 2017 Enacted	FY 2018 President's Budget	FY 2019 OMB Submission	FY 2018 to FY 2019 Total Changes
Cross Border Tunnel Threat	\$1,283	\$8,955		
Integrated Fixed Towers (IFTs)	\$43,459	\$17,438		
Remote Video Surveillance Systems (RVSS)	\$47,000	\$46,193		
Unattended Ground Sensors	-	\$20,000		
Mobile Video Surveillance System (MVSS)	\$21,500	\$1,600		
Border Security Assets and Infrastructure End Items	\$1,200	-		
Tactical Infrastructure	\$418,600	\$49,738		
Border Wall Construction	-	\$1,571,239		
Total	\$533,042	\$1,715,163		
Discretionary - Appropriation	\$533,042	\$1,715,163		

## Border Security Assets and Infrastructure – PPA Budget Authority and Obligations

<b>Budget Authority</b> (Dollars in Thousands)	FY 2017	FY 2018	FY 2019
Enacted/Request	\$533,042	\$1,715,163	(h) (5)
Carryover and/or Recoveries (Actual/Estimates/Projections)	-	\$39,237	(U) $(J)$
Rescissions to Current Year/Budget Year	-	-	
Net Sequestered Resources	-	-	
Supplementals	-	-	
Total Budget Authority	\$533,042	\$1,754,400	
Collections – Reimbursable Resources	-	-	
Total Budget Resources	\$533,042	\$1,754,400	
Obligations (Actual/Projections/Estimates)	\$52,505	\$71,863	
Personnel: Positions and FTE			
Enacted/Request Positions	-	-	
Enacted/Request FTE	-	-	
Onboard and Actual FTE; Includes Collections - Reimbursable Res	sources		
Onboard (Actual/Estimates/Projections)	-	-	
FTE (Actual/Estimates/Projections)	-	-	

#### **Procurement, Construction, and Improvements**

## Border Security Assets and Infrastructure – PPA Summary of Budget Changes

	<b>Budget Formulation Activity</b> (Dollars in Thousands)		Positions	FTE	Amount
FY 2017 Enacted			-		\$533,042
FY 2018 President's Budget			-		\$1,715,163
	(b)	(5)			

## Border Security Assets and Infrastructure – PPA Non Pay Budget Exhibits

# Non Pay by Object Class

<b>Non-Pay Object Classes</b> (Dollars in Thousands)	FY 2017 Enacted	FY 2018 President's Budget	FY 2019 OMB Submission	FY 2018 to FY 2019 Change
23.3 Communications, Utilities, and Misc. Charges	\$250	_		
25.2 Other Services from Non-Federal Sources	\$149,009	-		
31.0 Equipment	\$381,783	\$94,186		
32.0 Land and Structures	\$2,000	\$1,620,977		
Total - Non Pay Object Classes	\$533,042	\$1,715,163		

### **Non Pay Cost Drivers**

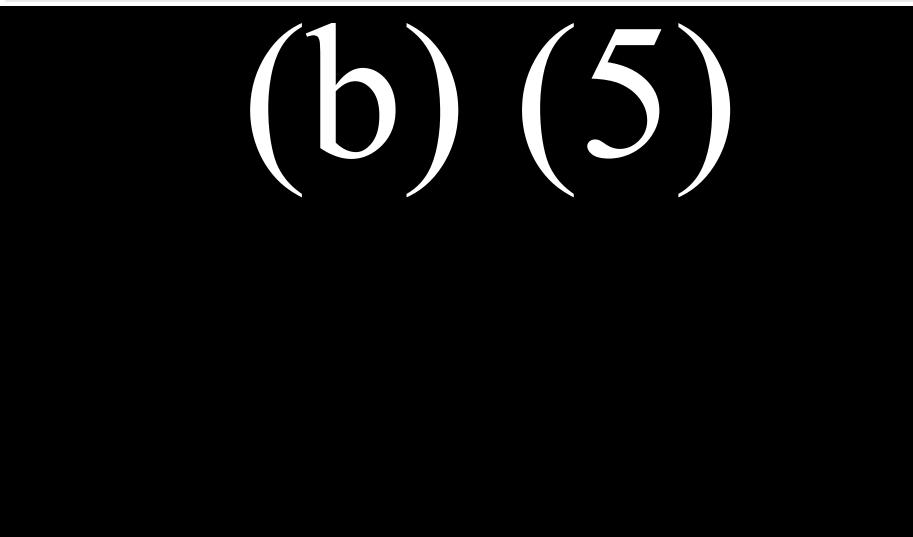
Leading Cost-Drivers (Dollars in Thousands)	FY 2017 Enacted	FY 2018 President's Budget	FY 2019 Request	FY 2018 to FY 2019 Changes
Command and Control (C2) Facilities Modification	\$0	\$17,278		
Station, Communication Relay, Sensor Towers - Design & Construction	\$0	\$16,200		
Technology Deployments	\$23,504	\$31,734		
Relocatable Sensor Towers and Modular C2	\$21,837	\$0		
Block 1 Replacement AoR (TUS-1 and AJO-1)	\$34,696	\$0		
Ajo-2 IFT Deployment	\$0	\$17,439		
Tactical Infrastructure	\$418,600	\$49,738		
Border Wall Construction	\$0	\$1,571,239		
MVSS Program Support & Equipment	\$21,500	\$1,600		
Other Costs	\$12,905	\$9,935		
Total - Non Pay Cost-Drivers	\$533,042	\$1,715,163		



BW23 FOIA CBP 009283

Page 2342 of 3090

**Procurement, Construction, and Improvements** 



## Border Security Assets and Infrastructure – PPA Capital Investments Exhibits

## **Capital Investments**

<b>Investment</b> (Dollars in Thousands)	Unique Item Identifier	Acquisition Level	Procurement/ Construction	IT/Non IT	MAOL	FY 2017 Enacted	FY 2018 President's Budget	FY 2019 OMB Submission
Remote Video Surveillance Systems (RVSS)	024-000005220	1	Procurement	IT	Yes	\$47,000	\$46,193	(h)(5)
Cross Border Tunnel Threat	024-000005236	1	Procurement	IT	Yes	\$1,283	\$8,955	(0) $(0)$
Integrated Fixed Towers (IFTs)	024-000005217	2	Procurement	IT	Yes	\$43,459	\$17,438	-
Mobile Video Surveillance System (MVSS)	N024-000005254	2	Procurement	Non-IT	Yes	\$21,500	\$1,600	-
Unattended Ground Sensors	N024-000005215	3	Procurement	Non-IT	No	-	\$20,000	
Border Security Assets and Infrastructure End Items	-	-	Procurement	Non-IT	No	\$1,200	-	
Border Wall Construction	024-000005266	1	Construction	Non-IT	Yes	-	\$1,571,239	
Tactical Infrastructure	N024-000005109	1	Construction	Non-IT	Yes	\$418,600	\$49,738	


## Integrated Fixed Towers (ITFs) – Investment Capital Investments Exhibits

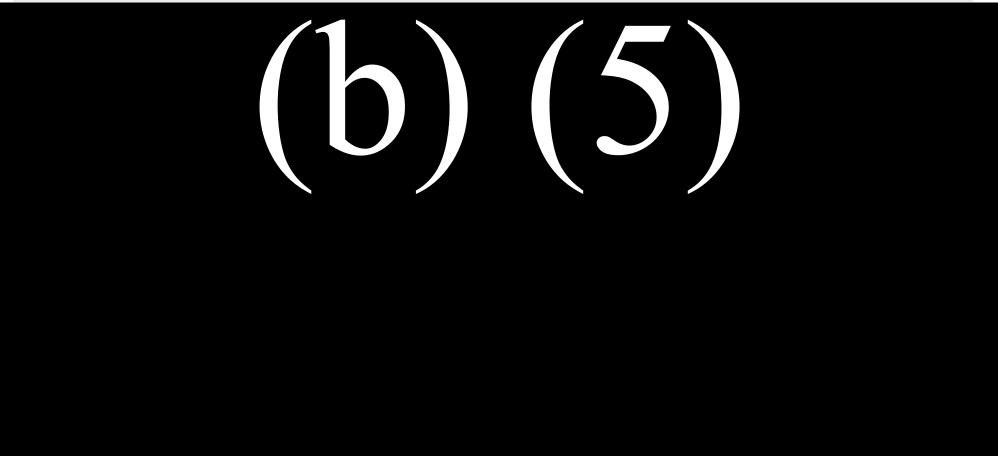
## **Procurement/Acquisition Programs**

#### **Integrated Fixed Towers**

#### **Procurement, Construction, and Improvements Funding**

<b>Investment</b> (Dollars in Thousands)	Unique Item Identifier	Acquisition Level	Procurement/ Construction	IT/Non- IT	MAOL	FY 2017 Enacted	FY 2018 President's Budget	FY 2019 OMB Submission
Integrated Fixed Towers (IFTs)	024-000005217	2	Procurement	IT	Yes	\$43,459	\$17,438	(b) (5)





#### **Overall Investment Funding**

	Prior Years	FY 2017	FY 2018	FY 2019
Operations and Support	\$45,020	\$5,896	\$22,395	(1, ) $( 5 )$
Procurement, Construction, and Improvements	\$166,641	\$40,689	\$17,438	
Research and Development	-	-	-	(U) (J)
Project Funding	\$211,661	\$47,691	\$39,833	
Obligations	\$167,190	\$46,860		

BW23 FOIA CBP 009287

Page 2346 of 3090

#### **Procurement, Construction, and Improvements**

	-			
Expenditures	\$75,807	\$4,650	-	(b)(5)

#### **Contract Information (Current/Execution Year, Budget Year)**

Contract Number	Contractor	Туре	Award Date (mo/yr)	Start Date (mo/yr)	End Date (mo/yr)	EVM in Contract	Total Value
		(b)	(5)				

#### Significant Changes to Investment since Prior Year Enacted

None

#### Investment Schedule

Description	Desig	gn Work	Projec	t Work		
	Initiated	Completed	Initiated	Completed		
		FY 2	017	•		
Douglas AoR EFW Deployment Completed			FY15: Q4	FY17: Q2		
Block 1/IFT Replacement EFW Demonstration Completed			FY16: Q4	FY17: Q2		
TUS-1 AoR Deployment Initiated			FY17: Q4	FY19: Q1		
Ajo-1 AoR Deployment Initiated			FY17: Q4	FY19: Q1		
		FY2	018			
Sonoita AoR Deployment Completed			FY16: Q4	FY18: Q1		
TON - Ajo-2 Road Construction Completed			FY17: Q1	FY18: Q4		
Ajo-2 AoR Deployment Initiated			FY18: Q2	FY18: Q2		
		FY2019				
	(b) (	(5)				


## Remote Video Surveillance Systems (RVSS) – Investment Capital Investments Exhibits

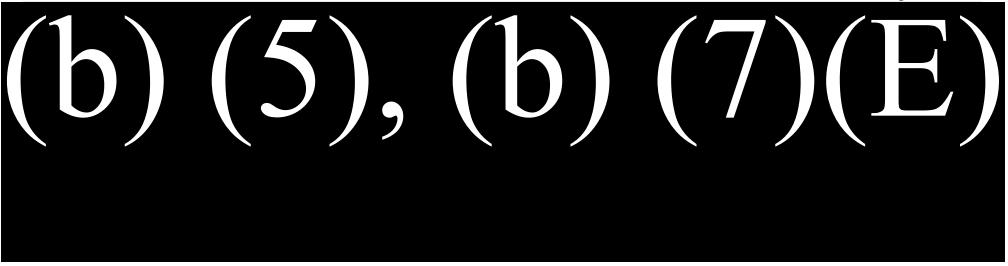
## **Procurement/Acquisition Programs**

#### **Remote Video Surveillance Systems**

#### Procurement, Construction, and Improvements Funding

<b>Investment</b> (Dollars in Thousands)	Unique Item Identifier	Acquisition Level	Procurement/ Construction		MAOL	FY 2017 Enacted	FY 2018 President's Budget	FY 2019 OMB Submission
Remote Video Surveillance Systems (RVSS)	024-000005220	1	Procurement	IT	Yes	\$47,000	\$46,193	(b)(5)





#### **Overall Investment Funding**

	Prior Years	FY 2017 Enacted	FY 2018 President's Budget	FY 2019 Request
Operations and Support		\$17,360	\$21,323	$(1_{2})$ (5)
Procurement, Construction, and Investments		\$47,000	\$46,193	$(\mathbf{D})(\mathbf{C})$
Research and Development		-	-	
Project Funding	\$188,284	\$64,360	\$67,516	
Obligations	\$160,726	\$34,480		
Expenditures	\$60,953	\$2,031		

#### Contract Information (Current/Execution Year, Budget Year)

Contract Number	Contractor	Туре	Award Date (mo/yr)	Start Date (mo/yr)	End Date (mo/yr)	EVM in Contract	Total Value

#### Significant Changes to Investment since Prior Year Enacted

None

# (b)(5)

#### **Procurement, Construction, and Improvements**


#### Investment Schedule

Description	Design	Work	Project Work		
	Initiated	Completed	Initiated	Completed	
		2017			
AZ Full Operating Capability (FOC) (APB Milestone)				FY16:Q1	
RGV Environmental Assessment (FONSI)			FY14:Q4	FY17:Q2	
RGV (All AORs) New Sensor Tower 15% Designs	FY16:Q3	FY17:Q3			
RGV McAllen AOR C2 65% Design through 100% Design	FY16:Q4	FY17:Q4			
RGV Real Estate Acquisition for McAllen & RGC AORs			FY16:Q2	FY18:Q1	
Re-locatable Technology Pilot (McAllen and Laredo West) Initial Assessment			FY16:Q1	FY17:Q4	
RGV McAllen and RGC AOR New Sensor Tower Designs (beyond 15%)	FY17:Q2	FY19:Q3			
RGV Real Estate Acquisition for remaining six AORs	1		FY17:Q3	FY19:Q3	
RGV Remaining AORs- New Sensor Tower Designs	FY17:Q4	FY19:Q2			
Re-locatable New Sensor Towers and C2 Modular Delivery			FY17:Q4	FY19:Q3	
		FY2	018		
RGV Rio Grande City AOR C2 65% Design through 100% Design	FY17:Q1	FY18:Q3			
Continue RGV Real Estate Acquisition for remaining six AORs			FY17:Q3	FY19:Q3	
RGV Rio Grande City AOR C2 Construction			FY18:Q1	FY18:Q1	
RGV McAllen AOR C2 Construction			FY18:Q1	FY18:Q1	
RGV Weslaco AOR C2 65% Design through Construction			FY18:Q1	FY19:Q3	
RGV Remaining AORs - C2 Design through Construction			FY18:Q1	FY20:Q3	
Re-locatable GDOS Technology Deployment (McAllen, Rio Grande City, Weslaco)			FY18Q1	FY19:Q3	
		FY2	019		
$(b) (7)(-1)^{-1}$	E),	, (ł		(5)	

BW23 FOIA CBP 009293

Page 2352 of 3090

**Procurement, Construction, and Improvements** 



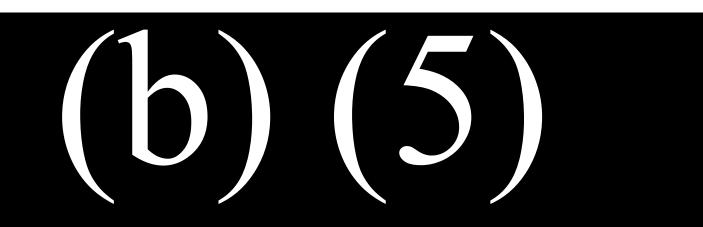
# Unattended Ground Sensors Investment Capital Investments Exhibits

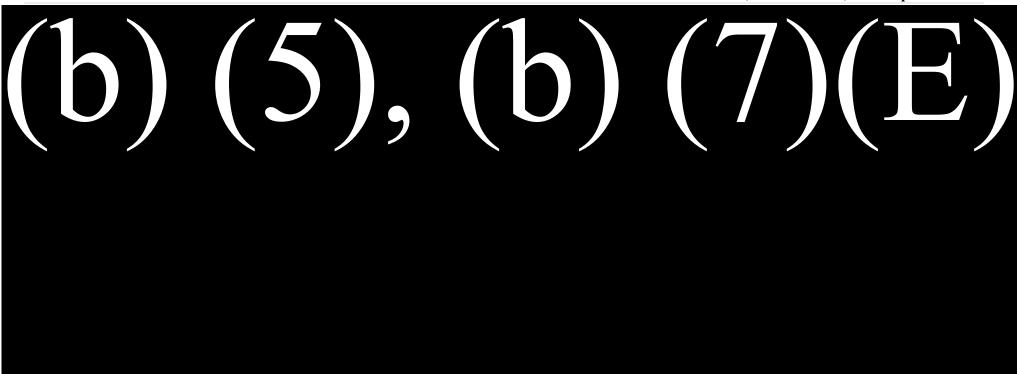
# **Procurement/Acquisition Programs**

### **Unattended Ground Sensors**

### Procurement, Construction, and Improvements Funding

<b>Investment</b> (Dollars in Thousands)	Unique Item Identifier	Acquisition Level	Procurement/ Construction	IT/Non IT	MAOL	FY 2017 Enacted	FY 2018 President's Budget	FY 2019 OMB Submission
Unattended Ground Sensors	N024-000005215	3	Procurement	Non-IT	No	-	\$20,000	(b)(5)





### **Overall Investment Funding**

	Prior Years	FY 2017	FY 2018	FY 2019
Operations and Support Procurement, Construction, and Improvements Research and Development			\$3,000 \$20,000 -	(b)(5)
Project Funding Obligations Expenditures	-	-	\$20,000	

### **Contract Information (Current/Execution Year, Budget Year)**

**Procurement, Construction, and Improvements** 

Contract Number	Contractor	Туре	Award Date (mo/yr)	Start Date (mo/yr)	End Date (mo/yr)	EVM in Contract	Total Value
N/A							

### Significant Changes to Investment since Prior Year Enacted


None

# Mobile Video Surveillance System-Investment Capital Investments Exhibits

# **Procurement/Acquisition Programs**

### (Mobile Video Surveillance System (MVSS) Procurement, Construction, and Improvements Funding

<b>Investment</b> (Dollars in Thousands)	Unique Item Identifier	Acquisition Level	Procurement/ Construction	IT/Non IT	MAOL	FY 2017 Enacted	FY 2018 President's Budget	FY 2019 OMB Submission
Mobile Video Surveillance System (MVSS)	N024-000005254	2	Procurement	Non-IT	Yes	\$21,500	\$1,600	(b)(5)




# (b) (5), (b) (7)(E)

### **Overall Investment Funding**

	Prior Years	FY 2017 Enacted	FY 2018 President's Budget	FY 2019 Request
Operations and Support		\$4,857	\$3,238	$(1_{2})$ (5)
Procurement, Construction, and Investments		\$21,500	\$1,600	$(\mathbf{D})$
Research and Development		-		
Project Funding	\$53,336	\$26,357	\$4,838	
Obligations	\$5,362	\$2,000		
Expenditures	\$1.991	\$1,500		

### **Contract Information (Current/Execution Year, Budget Year)**



### Significant Changes to Investment since Prior Year Enacted

None

### Investment Schedule

Description	Design	Work	Projec	ct Work
	Initiated	Completed	Initiated	Completed
		FY 2	017	
Government Acceptance of Units 1 and 2			Q3 FY17	
Complete SQT Phase 1			Q3 FY17	
Order MVSS Units 3 & 4			May 17	May 2017
Complete SQT Phase 2			Q4 FY17	
		FY 2	018	
Obtain Approval Program Decision (ADE-2A)			Q1 FY18	
Complete Acquisition Plan for follow-on MVSS contract			Q2 FY18	
Complete RFP Package for follow-on MVSS contract			Q3 FY18	
Obtain Approval Supporting Project/Contracts Decision (ADE-2B)			Q4 FY18	
Obtain Approval Low Rate Production or Incremental Decision (ADE-2C)			Q4 FY18	
Government Acceptance of Units 3 & 4			Q4 FY18	
		FY 2	019	
	b)	(5)		


# Border Wall Construction – Investment Capital Investments Exhibits

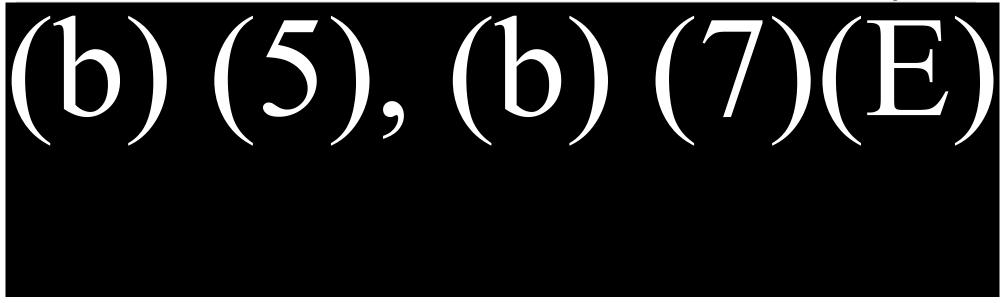
# Construction

**Border Wall Construction** 

Procurement, Construction, and Improvements Funding

<b>Investment</b> (Dollars in Thousands)	Unique Item Identifier	Acquisition Level	Procurement/ Construction	IT/Non IT	MAOL	FY 2017 Enacted	FY 2018 President's Budget	FY 2019 OMB Submission
Border Wall Construction	024-000005266	1	Construction	Non-IT	Yes	-	\$1,571,239	(b)(5)





### **Overall Construction Funding**

	<b>Prior Years</b>	FY 2017 Enacted	FY 2018 President's Budget	FY 2019 Request
Operations and Support		-	-	$(1_{-})$ (5)
Procurement, Construction, and Investments		-	\$1,571,239	(b)(5)
Research and Development		-		
Project Funding	<u> </u>	-	\$1,571,239	
Obligations	-	-		
Expenditures	-	-		

### Contract Information (Current/Execution Year, Budget Year)

Contract Number	Contractor	Туре	Award Date (mo/yr)	Start Date (mo/yr)	End Date (mo/yr)	EVM in Contract	Total Value
TBD	TBD	TBD					

BW23 FOIA CBP 009302

Page 2361 of 3090

## Significant Changes to Construction since Prior Year Enacted

N/A

### **Construction Schedule**

Description	Planning &	Design Work	Projec	et Work
	Initiated	Completed	Initiated	Completed
		FY	2018	
Real Estate Certification SDC	10/2017	9/2018		
Contract Award - Approx. three miles RGV levee wall system			12/2017	12/2017
Contract Award - Approx. three miles of RGV border wall system			9/2018	9/2018
Contract Award- Approx. three miles RGV levee wall system			6/2018	6/2018
Contract Award - Approx. 14 miles SDC secondary replacement wall			3/2018	3/2018
Contract Award Approx 22 miles of RGV levee wall system			9/2018	9/2018
Real Estate Acquisition and Certification for approx. 37 miles of border wall system in RGV	10/2018	TBD		
		FY	2019	
	(b) (	5)		

Trade and Travel Assets and Infrastructure – PPA

# **Budget Comparison and Adjustments**

# **Comparison of Budget Authority and Request**

<b>Organization</b> (Dollars in Thousands)	FY 2017 Enacted	FY 2018 President's Budget	FY 2019 OMB Submission	FY 2018 to FY 2019 Total Changes
Automated Commercial Environment (ACE)	\$17,027	-		
Non-Intrusive Inspection (NII) Systems Program	\$43,815	\$109,240		
Trade and Travel Assets and Infrastructure End Items	\$10,300	-		
Total	\$71,142	\$109,240		
Discretionary - Appropriation	\$71,142	\$109,240		

# Trade and Travel Assets and Infrastructure – PPA Budget Authority and Obligations

<b>Budget Authority</b> (Dollars in Thousands)	FY 2017	FY 2018	FY 2019
Enacted/Request	\$71,142	\$109,240	(h) (5)
Carryover and/or Recoveries (Actual/Estimates/Projections)	-	\$73,007	
Rescissions to Current Year/Budget Year	-	-	
Net Sequestered Resources	-	-	
Supplementals	-	-	
Total Budget Authority	\$71,142	\$182,247	
Collections – Reimbursable Resources	-	-	
Total Budget Resources	\$71,142	\$182,247	
Obligations (Actual/Projections/Estimates)	\$43,590	-	
Personnel: Positions and FTE			
Enacted/Request Positions	-	-	
Enacted/Request FTE	-	-	
<b>Onboard and Actual FTE; Includes Collections - Reimbursable Res</b>	ources		
Onboard (Actual/Estimates/Projections)	-	_	
FTE (Actual/Estimates/Projections)	-	_	

# Trade and Travel Assets and Infrastructure – PPA Summary of Budget Changes

<b>Budget Formulation Activity</b> (Dollars in Thousands)		FTE	Amount
FY 2017 Enacted	-	-	\$71,142
FY 2018 President's Budget	-	-	\$109,240
(b)(5)			

# Trade and Travel Assets and Infrastructure – PPA

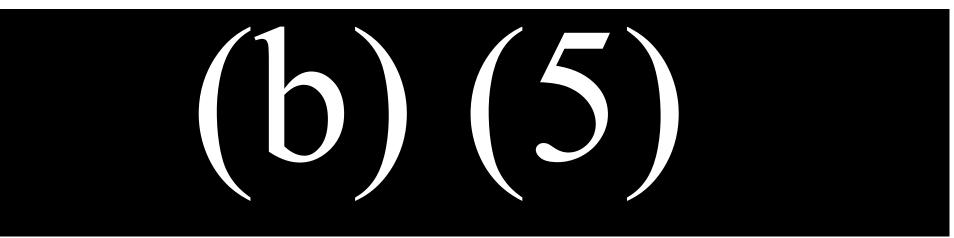
# Non Pay Budget Exhibits

# Non Pay by Object Class

<b>Non-Pay Object Classes</b> (Dollars in Thousands)	FY 2017 Enacted	FY 2018 President's Budget	FY 2019 OMB Submission	FY 2018 to FY 2019 Change
31.0 Equipment	\$71,142	\$109,240	(b)	(5)
Total - Non Pay Object Classes	\$71,142	\$109,240		()

# **Non Pay Cost Drivers**

Leading Non Pay Cost Drivers Dollars in Thousands	FY 2017 Enacted	FY 2018 President's Budget	FY 2019 OMB Request	FY 2018 to FY 2019 Total Changes
Large-scale NII System Acquisition	\$32,315	\$95,240		
Small-scale NII System Acquisition	\$11,500	\$14,000		
Other Costs	\$27,327	-		
Total – Non Pay Cost Drivers	\$71,142	\$109,240		



# Trade and Travel Assets and Infrastructure – PPA Capital Investments Exhibits

# **Capital Investments**

<b>Investment</b> (Dollars in Thousands)	Unique Item Identifier	Acquisition Level	Procurement/ Construction		MAOL	FY 2017 Enacted	FY 2018 President's Budget	FY 2019 OMB Submission
Non-Intrusive Inspection (NII) Systems Program	024-000005119	1	Procurement	IT	Yes	\$43,815	\$109,240	\$44,237
Automated Commercial Environment (ACE)	024-000005053	1	Procurement	IT	Yes	\$17,027	-	(h)(5)
Trade and Travel Assets and Infrastructure End Items	-	-	-	-	-	\$10,300	-	(0)(3)

(b)(5)

# Non-Intrusive Inspection (NII) Systems Program – Investment Capital Investments Exhibits

# **Procurement/Acquisition Programs**

# Non-Intrusive Inspection (NII) Systems Program

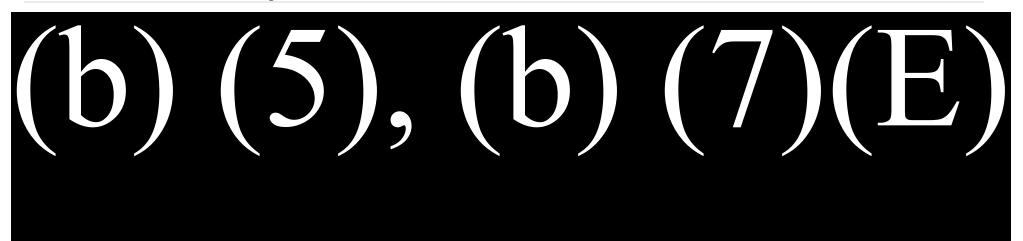
### Procurement, Construction, and Improvements Funding

<b>Investment</b> (Dollars in Thousands)	Unique Item Identifier	Acquisition Level	Procurement/ Construction	IT/Non- IT	MAOL	FY 2017 Enacted	FY 2018 President's Budget	FY 2019 OMB Submission
Non-Intrusive Inspection (NII) Systems Program	024-000005119	1	Procurement	IT	Yes	\$43,815	\$109,240	(b)(5)



BW23 FOIA CBP 009309


Page 2368 of 3090




Trade and Travel Assets and Infrastructure - PPA

### **Overall Investment Funding**

	Prior Years	FY 2017 Enacted*	FY 2018 President's Budget	FY 2019 Request
Operations and Support	\$1,520,012	\$122,093	\$115,828	$(1_{-})$ (5)
Procurement, Construction, and Investments	\$682,742	\$43,815	\$109,240	
Research and Development		-		
Project Funding	2,202,754	\$165,908	\$225,068	
Obligations		\$165,898		
Expenditures		\$10,033		







Significant Changes to Investment since Prior Year Enacted

N/A

### Investment Schedule

N/A

### Significant Changes to Investment since Prior Year Enacted

N/A

Integrated Operations Assets and Infrastructure – PPA

# **Budget Comparison and Adjustments**

# **Comparison of Budget Authority and Request**

<b>Organization</b> (Dollars in Thousands)	FY 2017 Enacted	FY 2018 President's Budget	FY 2019 OMB Submission	FY 2018 to FY 2019 Total Changes
Airframes and Sensors	\$116,058	\$137,335		
Watercraft		\$3,573		
Other Systems and Assets	-	\$12,200		
Total	\$116,058	\$153,108		
Discretionary - Appropriation	\$116,058	\$153,108		

# Integrated Operations Assets and Infrastructure – PPA Budget Authority and Obligations

<b>Budget Authority</b> (Dollars in Thousands)	FY 2017	FY 2018	FY 2019
Enacted/Request	\$116,058	\$153,108	(h)(5)
Carryover and/or Recoveries (Actual/Estimates/Projections)	-	\$70,168	(0)(3)
Rescissions to Current Year/Budget Year	-	-	
Net Sequestered Resources	-	-	
Supplementals	-	-	
Total Budget Authority	\$116,058	\$223,276	
Collections – Reimbursable Resources	-	-	
Total Budget Resources	\$116,058	\$223,276	
Obligations (Actual/Projections/Estimates)	\$45,890	\$67,649	
Personnel: Positions and FTE			
Enacted/Request Positions	-	-	
Enacted/Request FTE	-	-	
<b>Onboard and Actual FTE; Includes Collections - Reimbursable Resource</b>	es		
Onboard (Actual/Estimates/Projections)	-	-	
FTE (Actual/Estimates/Projections)			

# Integrated Operations Assets and Infrastructure – PPA Summary of Budget Changes

	<b>Budget Formulation Activity</b> (Dollars in Thousands)		Positions	FTE	Amount
FY 2017 Enacted			-		- \$116,058
FY 2018 President's Budget			-		- \$153,108
	(b)	(5)			

# Integrated Operations Assets and Infrastructure – PPA Non Pay Budget Exhibits

# Non Pay by Object Class

<b>Non-Pay Object Classes</b> (Dollars in Thousands)	FY 2017 Enacted	FY 2018 President's Budget	FY 2019 OMB Submission	FY 2018 to FY 2019 Change
25.2 Other Services from Non-Federal Sources	\$2,251	\$1,658		
25.3 Other Goods and Services from Federal Sources	-	\$1,000		
25.7 Operation and Maintenance of Equipment	\$8,758	\$24,183		
26.0 Supplies and Materials	\$451	\$458		
31.0 Equipment	\$104,598	\$125,809		
Total - Non Pay Object Classes	\$116,058	\$153,108		

# Integrated Operations Assets and Infrastructure – PPA Capital Investments Exhibits

# **Capital Investments**

<b>Investment</b> (Dollars in Thousands)	Unique Item Identifier	Acquisition Level	Procurement/ Construction	IT/Non IT	MAOL	FY 2017 Enacted	FY 2018 President's Budget	FY 2019 OMB Submission
KA350-CER Multi Enforcement Aircraft (MEA)	N024-000005258	1	Procurement	Non-IT	Yes	\$66,900	\$55,530	(b) (5)
UH-60 Medium Lift Helicopter	N024-000005259	1	Procurement	Non-IT	Yes	\$14,758	\$14,034	$(\mathbf{c})$
Coastal Interceptor Vessels	N024-000005260	3	Procurement	Non-IT	No	-	\$3,573	-
MEA-Based VADER	-	-	Procurement	Non-IT	No	-	\$11,000	-
Aircraft Sensor Upgrades	-	-	Procurement	Non-IT	No	-	\$7,800	-
Wulfsburg Tactical Communications	024-000005255	3	Procurement	Non-IT	No	-	\$13,250	-
FAA Next Generation	N024-000005247	Non-Major	Procurement	Non-IT	No	\$2,900	\$3,300	-
Airframes and Sensors End Items	-	-	Procurement	Non-IT	-	\$31,500	-	-
Light Enforcement Helicopters	-	-	Procurement	Non-IT	No	-	\$43,421	
DoD Technology Re-Use	-	-	Procurement	Non-IT	No	-	\$1,200	-

### **Procurement, Construction, and Improvements**

# Airframes and Sensors – PPA Level II

# Budget Comparison and Adjustments

# **Comparison of Budget Authority and Request**

<b>Organization</b> (Dollars in Thousands)	FY 2017 Enacted	FY 2018 President's Budget	FY 2019 OMB Submission	FY 2018 to FY 2019 Total Changes
KA350-CER Multi Enforcement Aircraft (MEA)	\$66,900	\$55,530		
UH 60 Medium Lift Helicopter	\$14,758	\$14,034		
FAA Next Generation	\$2,900	\$3,300		
Wulfsburg Tactical Communications	-	\$13,250		
Airframes and Sensors End Items	\$31,500	-		
Light Enforcement Helicopters	-	\$43,421		
Aircraft Sensor Upgrades		\$7,800		
Total	\$116,058	\$137,335		
Discretionary - Appropriation	\$116,058	\$137,335		

### Procurement, Construction, and Improvements

# Airframes and Sensors – PPA Level II Budget Authority and Obligations

<b>Budget Authority</b> (Dollars in Thousands)	FY 2017	FY 2018	FY 2019
Enacted/Request	\$116,058	\$137,335	(h)(5)
Carryover and/or Recoveries (Actual/Estimates/Projections)	1	\$70,168	(0)(3)
Rescissions to Current Year/Budget Year	<u>12</u>		
Net Sequestered Resources	)-	Z( <del></del> )	
Supplementals	Ξ.		
Total Budget Authority	\$116,058	\$207,503	
Collections – Reimbursable Resources	1		
Total Budget Resources	\$116,058	\$207,503	
Obligations (Actual/Projections/Estimates)	\$45,890	\$67,649	
Personnel: Positions and FTE			
Enacted/Request Positions	3 <del>-</del>		
Enacted/Request FTE	-		
Onboard and Actual FTE; Includes Collections - Reimbursable Ro	esources		
Onboard (Actual/Estimates/Projections)	-	2.9-	
FTE (Actual/Estimates/Projections)	×.		

### **Procurement, Construction, and Improvements**

# Airframes and Sensors – PPA Level II Summary of Budget Changes

	<b>Budget Formulation Activity</b> (Dollars in Thousands)		Positions	FTE	Amount
FY 2017 Enacted			-	-	\$116,058
FY 2018 President's Budget			-	-	\$137,335
	(b)	(5)			

### **Procurement, Construction, and Improvements**

# Airframes and Sensors – PPA Level II


# Non Pay Budget Exhibits

# Non Pay by Object Class

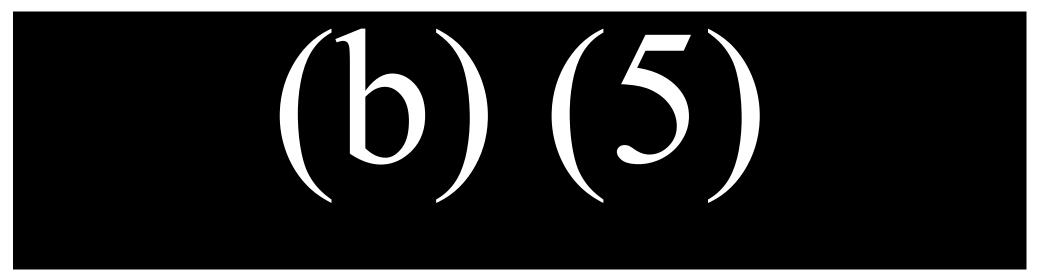
<b>Non-Pay Object Classes</b> (Dollars in Thousands)	FY 2017 Enacted	FY 2018 President's Budget	FY 2019 OMB Submission	FY 2018 to FY 2019 Change
25.2 Other Services from Non-Federal Sources	\$2,251	\$458		
25.3 Other Goods and Services from Federal Sources	-	\$1,000		
25.7 Operation and Maintenance of Equipment	\$8,758	\$24,183		
26.0 Supplies and Materials	\$451	\$458		
31.0 Equipment	\$104,598	\$111,236		
Total - Non Pay Object Classes	\$116,058	\$137,335		

### **Non Pay Cost Drivers**

Leading Non Pay Cost-Drivers Dollars in Thousands	FY 2017 Enacted	FY 2018 President's Budget	FY 2019 Request	FY 2018 to FY 2019 Changes		
Contract Services, to include integration	\$9,410	\$19,474	(1)			
Supplies	\$0	\$3,276	h			
Equipment	\$106,648	\$114,585				
Total - Non Pay Cost-Drivers	\$116,058	\$137,335				



**Procurement, Construction, and Improvements** 



### **Procurement, Construction, and Improvements**

# Airframes and Sensors – PPA Level II Capital Investments Exhibits

# **Capital Investments**

<b>Investment</b> (Dollars in Thousands)	Unique Item Identifier	Acquisition Level	Procurement/ Construction	IT/Non- IT	MAOL	FY 2017 Enacted	FY 2018 President's Budget	FY 2019 OMB Submission
KA350 CER Multi Enforcement Aircraft (MEA)	N024-000005258	1	Procurement	Non-IT	Yes	\$66,900	\$55,530	\$56,741
UH-60 Medium Lift Helicopter	N024-000005259	1	Procurement	Non-IT	Yes	\$14,758	\$14,034	(h)(5)
Aircraft Sensor Upgrades	-	-	Procurement	Non-IT	No	-	\$7,800	(0)(3)
Wulfsburg Tactical Communications	024-000005255	3	Procurement	Non-IT	No	-	\$13,250	
FAA Next Generation	N024-000005247	Non-Major	Procurement	Non-IT	No	\$2,900	\$3,300	
Airframes and Sensors End Items	-	-	Procurement	Non-IT	-	\$31,500	-	
Light Enforcement Helicopters	-	-	Procurement	Non-IT	No	-	\$43,421	

### **Procurement, Construction, and Improvements**


# Multi-Role Enforcement Aircraft Investment Capital Investments Exhibits

# **Procurement/Acquisition Programs**

### Multi-Role Enforcement Aircraft (MEA)

### **Procurement, Construction, and Improvements Funding**

<b>Investment</b> (Dollars in Thousands)	Unique Item Identifier	Acquisition Level	Procurement/ Construction	IT/Non- IT	MAOL	FY 2017 Enacted	FY 2018 President's Budget	FY 2019 OMB Submission
KA350 CER Multi Enforcement Aircraft (MEA)	N024-000005258	1	Procurement	Non-IT	Yes	\$66,900	\$55,530	(b)(5)



# U.S. Customs and Border Protection Procurement, Construction, and Improvements (b) (5), (b) (b) (7) (E)

### **Overall Investment Funding**

	Prior Years	FY 2017 Enacted	FY 2018 President's Budget	FY 2019 Request
Operations and Support		-	-	$(1_{-})$ (5)
Procurement, Construction, and Investments		\$66,900	\$55,530	(D)(D)
Research and Development		-	-	
Project Funding	\$291,465	\$66,900	\$55,530	
Obligations	\$291,465	\$43,859		
Expenditures	\$245,353	\$9,799		

**Contract Information (Current/Execution Year, Budget Year)** 



### Significant Changes to Investment since Prior Year Enacted

None

### Investment Schedule

Description	Desig	gn Work	Project Work		
	Initiated	Initiated Completed		Completed	
		FY 2	017		
System Requirements Review (SRR)	Oct-16	Oct-16			
Preliminary Design and Preliminary Design Review (PDR)	Oct-16	Dec-16			
Design Completion and Critical Design Review (CDR)	Dec-16	Apr-17			
Aircraft Modification MEA #13			Sep-16	Sep-17	
Ground Test MEA #13			Sep-17	Sep-17	
Flight Test MEA #13			Sep-17	Oct-17	
		FY 2	018		
Aircraft Delivery MEA #13			Nov-17	Nov-17	
Aircraft Modification MEA #14			Sep-16	Dec-17	
Ground Test MEA #14			Dec-17	Dec-17	
Flight Test MEA #14			Jan-18	Feb-17	
Aircraft Delivery MEA #14			Feb-18	Feb-18	
		FY 2	019		
	(b) (	(5)			

### **Procurement, Construction, and Improvements**


# UH-60 Medium Lift Helicopter – Investment Capital Investments Exhibits

# **Procurement/Acquisition Programs**


### **<u>UH-60 Medium Lift Helicopter</u>**

### Procurement, Construction, and Improvements Funding

<b>Investment</b> (Dollars in Thousands)	Unique Item Identifier	Acquisition Level	Procurement/ Construction	IT/Non- IT	MAOL	FY 2017 Enacted	FY 2018 President's Budget	FY 2019 OMB Submission
UH 60 Medium Lift Helicopter	N024-000005259	1	Procurement	Non-IT	Yes	\$14,758	\$14,034	(b)(5)



### **Procurement, Construction, and Improvements**



## U.S. Customs and Border Protection Overall Investment Funding

**Procurement, Construction, and Improvements** 

	Prior Years	FY 2017 Enacted	FY 2018 President's Budget	FY 2019 Request
Operations and Support		-	-	$(1_{-})$ (5)
Procurement, Construction, and Investments		\$14,758	\$14,034	(D)(D)
Research and Development				$(\cdot)$ $(\cdot)$
Project Funding	\$258.309	\$14,578	\$14,034	
Obligations	\$258,309	14		
Expenditures	\$221,123	<u>22</u> 2		

#### Contract Information (Current/Execution Year, Budget Year)



#### Significant Changes to Investment since Prior Year Enacted

None

#### **Investment Schedule**

Description	Design	Work	Project Work					
	Initiated	Completed	Initiated	Completed				
	FY 2017							
Internal Testing System Requirements Review (SRR)			May-17	July-17				
System Level Testing			Aug-17	Est. Nov-17				
	FY 2018							
Air Worthiness Memorandum	Nov-17	Dec-17						

BW23 FOIA CBP 009331

Page 2390 of 3090

U.S. Customs and Border Protection Procurement, Construction, and Improven				on, and Improvements	
Aircraft Paint			Dec-17	Est. Jan-18	
Aircraft Delivery			Jan-18	Jan-18	
		FY	2019		
(b)(5)					

#### **Procurement, Construction, and Improvements**


## FAA Next Generation – Investment Capital Investments Exhibits

## **Procurement/Acquisition Programs**


#### **FAA Next Generation**

### Procurement, Construction, and Improvements Funding

<b>Investment</b> (Dollars in Thousands)	Unique Item Identifier	Acquisition Level	Procurement/ Construction	IT/Non- IT	MAOL	FY 2017 Enacted	FY 2018 President's Budget	FY 2019 OMB Submission
FAA Next Generation	N024-000005247	Non-Major	Procurement	Non-IT	No	\$2,900	\$3,300	(b)(5)




### Procurement, Construction, and Improvements



	Prior Years	FY 2017 Enacted	FY 2018 President's Budget	FY 2019 Request
Operations and Support		(*)	121	$(1_{2})$ (5)
Procurement, Construction, and Investments		\$2,900	\$3,300	(D)(D)
Research and Development		2		
Project Funding	\$1,600	\$2,900	\$3,300	
Obligations	\$1,600	\$1,170		
Expenditures	\$205	\$0		

### Contract Information (Current/Execution Year, Budget Year)



#### Significant Changes to Investment since Prior Year Enacted

None

#### **Investment Schedule**

N/A

#### **Procurement, Construction, and Improvements**


## Aircraft Sensor Upgrades - Investment Capital Investments Exhibits


## **Procurement/Acquisition Programs**

### **Aircraft Sensor Upgrades**

Procurement, Construction, and Improvements Funding

<b>Investment</b> (Dollars in Thousands)	Unique Item Identifier	Acquisition Level	Procurement/ Construction	IT/Non- IT	MAOL	FY 2017 Enacted	FY 2018 President's Budget	FY 2019 OMB Submission
Aircraft Sensor Upgrades	-	-	Procurement	Non-IT	No	-	\$7,800	(b)(5)





### **Overall Investment Funding**

	Prior Years	FY 2017 Enacted	FY 2018 President's Budget	FY 2019 Request
Operations and Support			( <del>v</del> )	$(1_{-})$ (5)
Procurement, Construction, and Investments		\$0	\$7,800	(b)(5)
Research and Development		22	244	$(\cdot)$
Project Funding	52.	\$0	\$7,800	
Obligations	20	527		
Expenditures		27.2		

### Contract Information (Current/Execution Year, Budget Year)

Contract Number	Contractor	Туре	Award Date (mo/yr)	Start Date (mo/yr)	End Date (mo/yr)	EVM in Contract	Total Value
N/A							

Significant Changes to Investment since Prior Year Enacted

None

#### Investment Schedule

N/A

### **Procurement, Construction, and Improvements**

## Coastal Interceptor Vessels – PPA Level II Budget Comparison and Adjustments

# **Comparison of Budget Authority and Request**

<b>Organization</b> (Dollars in Thousands)	FY 2017 Enacted	FY 2018 President's Budget	FY 2019 OMB Submission	FY 2018 to FY 2019 Total Changes
Coastal Interceptor Vessels	-	\$3,573	(1)	
Total	-	\$3,573	(n)	
Discretionary - Appropriation	-	\$3,573		

### **Procurement, Construction, and Improvements**

## Coastal Interceptor Vessels – PPA Level II Budget Authority and Obligations

<b>Budget Authority</b> (Dollars in Thousands)	FY 2017	FY 2018	FY 2019
Enacted/Request	_	\$3,573	(h) (5)
Carryover and/or Recoveries (Actual/Estimates/Projections)	-	-	(0) $(3)$
Rescissions to Current Year/Budget Year	-	-	
Net Sequestered Resources	-	-	
Supplementals	-	-	
Total Budget Authority	-	\$3,573	
Collections – Reimbursable Resources	-	-	
Total Budget Resources	-	\$3,573	
Obligations (Actual/Projections/Estimates)	-	-	
Personnel: Positions and FTE			
Enacted/Request Positions	-	-	
Enacted/Request FTE	-	-	
Onboard and Actual FTE; Includes Collections - Reimbursable Re	sources		
Onboard (Actual/Estimates/Projections)	-		
FTE (Actual/Estimates/Projections)	-	-	

## **Procurement, Construction, and Improvements**

## Coastal Interceptor Vessels – PPA Level II Summary of Budget Changes

<b>Budget Formulation Activity</b> (Dollars in Thousands)	Positions	FTE	Amount
FY 2017 Enacted	-	-	-
FY 2018 President's Budget	-	-	\$3,573
(b)(5)			

#### **Procurement, Construction, and Improvements**

**Coastal Interceptor Vessels – PPA Level II** 

## Non Pay Budget Exhibits

# Non Pay by Object Class

<b>Non-Pay Object Classes</b> (Dollars in Thousands)	FY 2017 Enacted	FY 2018 President's Budget	FY 2019 OMB Submission	FY 2018 to FY 2019 Change
31.0 Equipment	-	\$3,573	(b)	(5)
Total - Non Pay Object Classes	-	\$3,573	$(\mathbf{U})$	(J)

## **Non Pay Cost Drivers**

Leading Non Pay Cost-Drivers Dollars in Thousands	FY 2017 Enacted	FY 2018 President's Budget	FY 2019 OMB Request	FY 2018 to FY 2019 Total Changes	
Equipment		\$3,573	(h)	(5)	
Total – Non Pay Cost Drivers	\$0	\$3,573	(0)(3)		

(b)(5)

**CBP – PC&I - 82** 

## **Procurement, Construction, and Improvements**

# Coastal Interceptor Vessels – PPA Level II Capital Investments Exhibits

# **Capital Investments**

<b>Investment</b> (Dollars in Thousands)	Unique Item Identifier	Acquisition Level	Procurement/ Construction	IT/Non- IT	MAOL	FY 2017 Enacted	FY 2018 President's Budget	FY 2019 OMB Submission
Coastal Interceptor Vessels	N024-000005260	3	Procurement	Non-IT	No	-	\$3,573	(h)(5)
Watercraft End Items	-	-	Procurement	Non-IT	-	-	-	$(\mathbf{c})$

#### **Procurement, Construction, and Improvements**


## Coastal Interceptor Vessels – *Investment* Capital Investments Exhibits

## **Procurement/Acquisition Programs**

#### **Coastal Interceptor Vessels**

### **Procurement, Construction, and Improvements Funding**

<b>Investment</b> (Dollars in Thousands)	Unique Item Identifier	Acquisition Level	Procurement/ Construction	IT/Non- IT	MAOL	FY 2017 Enacted	FY 2018 President's Budget	FY 2019 OMB Submission
Coastal Interceptor Vessels	N024-000005260	3	Procurement	Non-IT	No	-	\$3,573	(b)(5)




**Procurement, Construction, and Improvements** 

(b)	(5),	(b)	(7)(E)

## **Overall Investment Funding**

	Prior Years	FY 2017 Enacted	FY 2018 President's Budget	FY 2019 Request
Operations and Support		-	-	(1, 1, 5)
Procurement, Construction, and Investments		-	\$3,572	(D)(D)
Research and Development		-	-	
Project Funding	\$25,085	-	\$3,572	
Obligations	\$24,745	-		
Expenditures	\$3.801	-		

## Contract Information (Current/Execution Year, Budget Year)



#### Significant Changes to Investment since Prior Year Enacted

None

#### **Subcontractors**

Furuno USA, Camas, WA (navigation system), Johnson Hicks Marine, Santa Cruz, CA (Electro-Optical/Infrared (EO/IR) System), TBD (Digital Video recorder).

#### **Investment Schedule**

Description	Design Work		Project	t Work		
	Initiated Completed		Initiated	Completed		
	FY 2017					
CIV #2	9/16	2/17	2/17	8/17		
CIV #3	9/16	2/17	3/17	8/17		
CIV #4	9/16	2/17	4/17	8/17		
CIV #5	9/16	2/17	5/17	9/17		
CIV #6	9/16	2/17	6/17	10/17		
CIV #7	9/16	2/17	7/17	11/17		
CIV #8	9/16	2/17	8/17	12/17		
CIV #9	9/16	2/17	9/17	1/18		
CIV#10	9/16	2/17	9/17	2/18		

BW23 FOIA CBP 009344

Page 2403 of 3090

S. Customs and Border Protection Procurement, Construction, and Improv FY 2018					
CIV #11	9/16	2/17	10/17	3/18	
CIV #12	9/16	2/17	11/17	4/18	
CIV #13	9/16	2/17	12/17	5/18	
CIV #14	9/16	2/17	1/18	6/18	
CIV #15	9/16	2/17	2/18	7/18	
CIV #16	9/16	2/17	3/18	8/18	
CIV #17	9/16	2/17	4/18	9/18	
CIV #18	9/16	2/17	5/18	10/18	
CIV #19	9/16	2/17	6/18	11/18	
CIV #20	9/16	2/17	7/18	12/18	
CIV #21	9/16	2/17	8/18	1/19	
CIV #22	9/16	2/17	9/18	2/19	
	b)	(5			

### **Procurement, Construction, and Improvements**

## Other Systems and Assets – PPA Level II Budget Comparison and Adjustments

# **Comparison of Budget Authority and Request**

<b>Organization</b> (Dollars in Thousands)	FY 2017 Enacted	FY 2018 President's Budget	FY 2019 OMB Submission	FY 2018 to FY 2019 Total Changes
DoD Technology Re-Use	-	\$1,200	(1 )	
MEA-Based VADER	-	\$11,000		
Total	-	\$12,200		
Discretionary - Appropriation	-	\$12,200		

### **Procurement, Construction, and Improvements**

## Other Systems and Assets – PPA Level II Budget Authority and Obligations

<b>Budget Authority</b> (Dollars in Thousands)	FY 2017	FY 2018	FY 2019
Enacted/Request	-	\$12,200	(h) (5)
Carryover and/or Recoveries (Actual/Estimates/Projections)	-	-	(0)(3)
Rescissions to Current Year/Budget Year	-	-	
Net Sequestered Resources	-	-	
Supplementals	-	-	
Total Budget Authority	-	\$12,200	
Collections – Reimbursable Resources	-	-	
Total Budget Resources	-	\$12,200	
Obligations (Actual/Projections/Estimates)	-	-	
Personnel: Positions and FTE			
Enacted/Request Positions	-	-	
Enacted/Request FTE	-	-	
Onboard and Actual FTE; Includes Collections - Reimbursable Res	sources		
Onboard (Actual/Estimates/Projections)	_	-	
FTE (Actual/Estimates/Projections)	-	-	

## **Procurement, Construction, and Improvements**

## Other Systems and Assets – PPA Level II Summary of Budget Changes

Budget Formulation Activity (Dollars in Thousands)	Positions	FTE	Amount
FY 2017 Enacted	-	-	-
FY 2018 President's Budget	-	-	\$12,200
(b)(5)			

#### **Procurement, Construction, and Improvements**

## **Other Systems and Assets – PPA Level II**

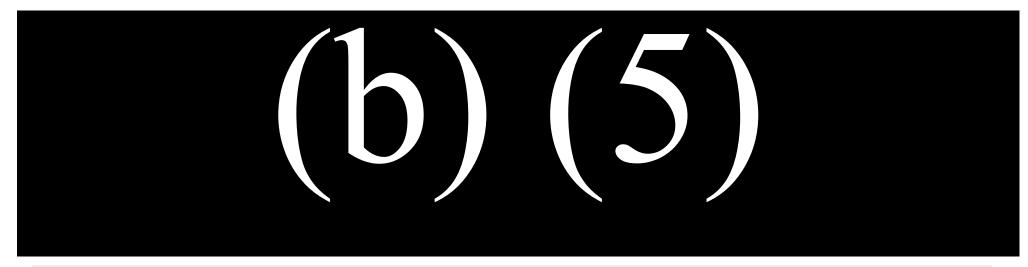
## Non Pay Budget Exhibits

# Non Pay by Object Class

Non-Pay Object Classes	FY 2017	FY 2018	FY 2019	FY 2018 to FY
(Dollars in Thousands)	Enacted	<b>President's Budget</b>	<b>OMB</b> Submission	2019 Change
25.2 Other Services from Non-Federal Sources	-	\$1,200	(1)	$(\boldsymbol{5})$
31.0 Equipment	-	\$11,000	$(\mathbf{n})$	$\left( \right) $
Total - Non Pay Object Classes	-	\$12,200		

## **Non Pay Cost Drivers**

Leading Non Pay Cost-Drivers Dollars in Thousands	FY 2017 Enacted	FY 2018 President's Budget	FY 2019 OMB Request	FY 2018 to FY 2019 Total Changes
Contract Services	0	\$900		
Travel	0	\$150		
Shipping	0	\$150		
Equipment	0	\$11,000		
Total Non Pay Cost Drivers	0	\$12,200		



## **Procurement, Construction, and Improvements**

# Other Systems and Assets – PPA Level II Capital Investments Exhibits

# **Capital Investments**

<b>Investment</b> (Dollars in Thousands)	Unique Item Identifier	Acquisition Level	Procurement/ Construction	IT/Non- IT	MAOL	FY 2017 Enacted	FY 2018 President's Budget	FY 2019 OMB Submission
MEA Based VADER	-	-	Procurement	Non-IT	No	-	\$11,000	\$11,000
Other Systems and Assets End Items	-	-	Procurement	Non-IT	-	-	-	(h)(5)
DoD Technology Re-Use	-	-	Procurement	Non-IT	No	-	\$1,200	(0)(3)

#### **Procurement, Construction, and Improvements**

## **MEA-Based VADER Investment**

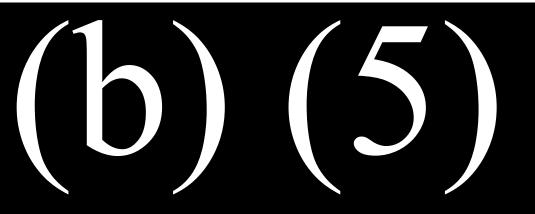
## **Capital Investments Exhibits**

# **Procurement/Acquisition Programs**

#### **MEA-Based VADER**

Procurement, Construction, and Improvements Funding

<b>Investment</b> (Dollars in Thousands)	Unique Item Identifier	Acquisition Level	Procurement/ Construction	IT/Non- IT	MAOL	FY 2017 Enacted	FY 2018 President's Budget	FY 2019 OMB Submission
MEA Based VADER	-	-	Procurement	Non-IT	No	-	\$11,000	(b)(5)





### **Overall Investment Funding**

	Prior Years	FY 2017 Enacted	FY 2018 President's Budget	FY 2019 Request
Operations and Support		_		(h) (5)
Procurement, Construction, and Investments		-	\$11,000	(b)(5)
Research and Development		-	-	
Project Funding	-	-	\$11,000	
Obligations	-	-		
Expenditures	-	_		

## U.S. Customs and Border Protection <u>Contract Information (Current/Execution Year, Budget Year)</u>

Contract Number	Contractor	Туре	Award Date (mo/yr)	Start Date (mo/yr)	End Date (mo/yr)	EVM in Contract	Total Value
N/A							

### Significant Changes to Investment since Prior Year Enacted

None

### Investment Schedule

This program is still in a development, and in a test environment. The investment schedule will depend on the performance and outcome of this test.

#### **Procurement, Construction, and Improvements**

# Construction and Facility Improvements – PPA Budget Comparison and Adjustments

# **Comparison of Budget Authority and Request**

<b>Organization</b> (Dollars in Thousands)	FY 2017 Enacted	FY 2018 President's Budget	FY 2019 OMB Submission	FY 2018 to FY 2019 Total Changes
Border Patrol Facilities	\$6,000	\$45,000		
OFO Facilities	\$14,775	\$14,775		
Total	\$20,775	\$59,775		
Discretionary - Appropriation	\$20,775	\$59,775		

## Construction and Facility Improvements – PPA Budget Authority and Obligations

<b>Budget Authority</b> (Dollars in Thousands)	FY 2017	FY 2018	FY 2019
	\$20.775	<b>\$50.775</b>	(1)
Enacted/Request Carryover and/or Recoveries (Actual/Estimates/Projections)	\$20,775	\$59,775	())())
Rescissions to Current Year/Budget Year	-		
Net Sequestered Resources			-
Supplementals		_	
Total Budget Authority	\$20,775	\$59,775	
Collections – Reimbursable Resources	-	-	
Total Budget Resources	\$20,775	\$59,775	
Obligations (Actual/Projections/Estimates)	-	\$3,000	
Personnel: Positions and FTE			
Enacted/Request Positions	-	-	
Enacted/Request FTE	-	-	
Onboard and Actual FTE; Includes Collections - Reimbursable Resource	ees		
Onboard (Actual/Estimates/Projections)	-		
FTE (Actual/Estimates/Projections)	-	-	

#### **Procurement, Construction, and Improvements**

## Construction and Facility Improvements – PPA Summary of Budget Changes

<b>Budget Formulation Activity</b> (Dollars in Thousands)		Positions	FTE	Amount
FY 2017 Enacted		-		- \$20,775
FY 2018 President's Budget		-		- \$59,775
	(b)(5)			

# **Construction and Facility Improvements – PPA**

## Non Pay Budget Exhibits


## Non Pay by Object Class

<b>Non-Pay Object Classes</b> (Dollars in Thousands)	FY 2017 Enacted	FY 2018 President's Budget	FY 2019 OMB Submission	FY 2018 to FY 2019 Change
32.0 Land and Structures	\$20,775	\$59,775	(b)	(5)
Total - Non Pay Object Classes	\$20,775	\$59,775	(U)	(J)

## **Non Pay Cost Drivers**

Leading Non Pay Cost Drivers Dollars in Thousands	FY 2017 Enacted	FY 2018 President's Budget	FY 2019 OMB Request	FY 2018 to FY 2019 Total Changes
Planning, Design and Engineering Services	\$6,000	\$6,000		
Real Estate Acquisition and Environmental Assessment		\$6,000		
Construction and Furniture, Fixtures and Equipment		\$33,000		
Furniture, Fixtures, and Equipment	\$14,775	\$14,775		
Total - Non Pay Cost-Drivers	\$20,775	\$59,775		





#### **Procurement, Construction, and Improvements**

# Construction and Facility Improvements – PPA Capital Investments Exhibits

# **Capital Investments**

<b>Investment</b> (Dollars in Thousands)	Unique Item Identifier	Acquisition Level	Procurement/ Construction	IT/Non IT	MAOL	FY 2017 Enacted	FY 2018 President's Budget	FY 2019 OMB Submission
Border Patrol Facilities	N024-000005113	1	Construction	Non-IT	No	\$6,000	\$45,000	(b)(5)
OFO Facilities	N024-000005173	2	Construction	Non-IT	No	\$14,775	\$14,775	(0)(3)

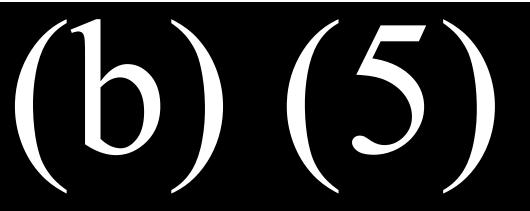
## Border Patrol Facilities – Investment Capital Investments Exhibits

## **Procurement/Acquisition Programs**


### **Border Patrol Facilities**

### Procurement, Construction, and Improvements Funding

<b>Investment</b> (Dollars in Thousands)	Unique Item Identifier	Acquisition Level	Procurement/ Construction	IT/Non- IT	MAOL	FY 2017 Enacted	FY 2018 President's Budget	FY 2019 OMB Submission
Border Patrol Facilities	N024-000005113	1	Construction	Non-IT	No	\$6,000	\$45,000	(b)(5)



#### **Procurement, Construction, and Improvements**



### **Overall Construction Funding**

	Prior Years	FY 2017 Enacted	FY 2018 President's Budget	FY 2019 Request
Operations and Support		-	-	$(1_{2})$ (5)
Procurement, Construction, and Investments		_		(b)(5)
Research and Development		-	-	
Project Funding	-	-	-	
Obligations	-	-		
Expenditures	-	-		

### Contract Information (Current/Execution Year, Budget Year)

Contra	act Number	Contractor	Туре	Award Date (mo/yr)	Start Date (mo/yr)	End Date (mo/yr)	EVM in Contract	Total Value
TBD								

 $\frac{\textbf{Significant Changes to Construction since Prior Year Enacted}}{N/A}$ 

**Construction Schedule** 

Description	Design	Work	Project	t Work
	Initiated	Completed	Initiated	Completed

Procurement, Construction, and Improvements	<b>Construction and Facility Improvements - PPA</b>
	FY 2019
	(b)(5)

# OFO Facilities – Investment Capital Investments Exhibits

# **Procurement/Acquisition Programs**


### **OFO Facilities**

Procurement, Construction, and Improvements Funding

<b>Investment</b> (Dollars in Thousands)	Unique Item Identifier	Acquisition Level	Procurement/ Construction	IT/Non IT	MAOL	FY 2017 Enacted	FY 2018 President's Budget	FY 2019 OMB Submission
OFO Facilities	N024-000005173	2	Construction	Non-IT	No	\$14,775	\$14,775	(b)(5)



#### **Procurement, Construction, and Improvements**



#### **Overall Construction Funding**

	Prior Years	FY 2017 Enacted	FY 2018 President's Budget	FY 2019 Request
Operations and Support		-	-	(1, ) (5)
Procurement, Construction, and Investments		\$14,775	\$14,775	(D)(D)
Research and Development		-	-	
Project Funding	-	\$14,775	\$14,775	

BW23 FOIA CBP 009364

Page 2423 of 3090

#### **Procurement, Construction, and Improvements**

**Construction and Facility Improvements - PPA** 

Obligations	\$14,677	\$6,094	(h)(5)
Expenditures	\$7,192	-	(0)(3)

### Contract Information (Current/Execution Year, Budget Year)



Significant Changes to Construction since Prior Year Enacted

N/A

#### **Construction Schedule**

Description	Desi	gn Work	Project Work				
010 <sup>0</sup>	Initiated Completed		Initiated	Completed			
		FY 2017					
Alexandria Bay, NY LPOE Phase I		11/2016	08/2017				
Calexico West, CA LPOE Phase II	12/2016	04/2017					
Columbus, NM LPOE			02/2017				
San Ysidro, CA LPOE Phase II		05/2017					
San Ysidro, CA Re-routing I-5			09/2017	09/2017			
	FY 2018						
Lewiston-Quuenston, NY LPOE		11/2017	06/2018				
Alexandria Bay, NY LPOE Phase II	01/2018	06/2018					
San Ysidro, CA LPOE Parking Garage			09/2018	2 			
	FY 2019						
	(b) (	5)					

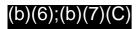


This is the before and after on a deadman using the expansive grout. You do need some high power hammer drills and about 12 hours for it to work but it does

## (b)(6);(b)(7)(C)

**BPAM Project Manager** 

LMI Contractor



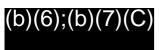
BW23 FOIA CBP 009366



# (b) (7)(E)

From: To:	(b)(6);(b)(7)(C)
Cc: Bcc: Subject: Date: Attachments:	RE: Border Wall Mock-up and Prototype Test Plan Fri Dec 01 2017 17:03:19 EST

thx



From: (b)(6);(b)(7)(C) Sent: Friday, December 01, 2017 4:59 PM

To: (b)(6);(b)(7)(C)

Subject: RE: Border Wall Mock-up and Prototype Test Plan

I'll send you the formal one as soon as they finalize it next week :-)

#### (b) (6), (b) (7)(C)

Deputy Associate Chief Counsel - Trade & Finance

Office of the Chief Counsel

U.S. Customs and Border Protection

1300 Pennsylvania Avenue, Suite 4.4-B

Washington, D.C. 20229

Tel: (b)(6);(b)(7)(C) Cell: (b)(6);(b)(7)(C) Fax: (b)(6);(b)(7)(C)

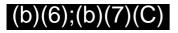
Email: (b)(6);(b)(7)(C)

From: (b)(6);(b)(7)(C)

Sent: Friday, December 01, 2017 4:55 PM To: (b)(6);(b)(7)(C)

Subject: RE: Border Wall Mock-up and Prototype Test Plan

If I get an invite -



#### (b) (6), (b) (7)(C)

From: (b)(6);(b)(7)(C) Sent: Friday, December 01, 2017 4:31 PM To: (b)(6);(b)(7)(C) Subject: RE: Border Wall Mock-up and Prototype Test Plan
Are you swinging by our office for some of our nasty punch?
(b)(6);(b)(7)(C)
Deputy Associate Chief Counsel - Trade & Finance
Office of the Chief Counsel
U.S. Customs and Border Protection
1300 Pennsylvania Avenue, Suite 4.4-B
Washington, D.C. 20229
Tel: (b)(6);(b)(7)(C) Cell: (b)(6);(b)(7)(C) Fax: (b)(6);(b)(7)(C)
Email: (b)(6);(b)(7)(C)
From:       (b)(6);(b)(7)(C)         Sent: Friday, December 01, 2017 2:46 PM         To:       (b)(6);(b)(7)(C)         (b)(6);(b)(7)(C)       (b)(6);(b)(7)(C)         (b)(6);(b)(7)(C)       (b)(6)
(b)(6);(b)(7)(C)
Subject: RE: Border Wall Mock-up and Prototype Test Plan
As long as we get an invite no problem
b)(6);(b)(7)(C)
From: (b)(6);(b)(7)(C) Sent: Friday, December 01, 2017 2:41 PM
To:         (b)(6);(b)(7)(C)           (b)(6);(b)(7)(C)         ;         (b)(6);(b)(7)(C)
(b)(6);(b)(7)(C)
Subject: RE: Border Wall Mock-up and Prototype Test Plan

Good afternoon, everyone – would it be possible to move this to the week of the 18th? We have our OCC holiday open house on the 15th, which will make it difficult to hold a meeting.

Page 2431 of 3090

## (b)(6);(b)(7)(C)

Deputy Associate Chief Counsel - Trade & Finance

Office of the Chief Counsel

U.S. Customs and Border Protection

1300 Pennsylvania Avenue, Suite 4.4-B

Washington, D.C. 20229

Tel: (b)(6);(b)(7)(C) Cell: (b)(6);(b)(7)(C) Fax: (b)(6);(b)(7)(C)

## Email: (b)(6);(b)(7)(C)

-----Original Appointment-----

From: (b)(6);(b)(7)(C) Sent: Friday, December 01, 2017 2:38 PM To: (b)(6);(b)(7)(C) ; (b) (6) ; (b)(6);(b)(7)(C) (b)(6);(b)(7)(C)

Subject: Border Wall Mock-up and Prototype Test Plan When: Friday, December 15, 2017 1:30 PM-2:30 PM (UTC-05:00) Eastern Time (US & Canada). Where (b)(7)(E) Phone: (b)(6); (b)(7)(C)Pin: (b)(7)(E)

Call requested in the attached email.

<< Message: RE: Border Wall Mock-up and Prototype Test Plan - final signed copy >>

From: To:	(b)(6);(b)(7)(C)
Cc: Bcc: Subject: Date: Attachments:	RE: Border Wall Mock-up and Prototype Test Plan Fri Dec 01 2017 16:58:59 EST

I'll send you the formal one as soon as they finalize it next week :-)

# (b)(6);(b)(7)(C)

Deputy Associate Chief Counsel - Trade & Finance

Office of the Chief Counsel

U.S. Customs and Border Protection

1300 Pennsylvania Avenue, Suite 4.4-B

Washington, D.C. 20229

Tel: (b)(6);(b)(7)(C) Cell: (b)(6);(b)(7)(C) Fax: (b)(6);(b)(7)(C)

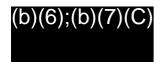
Email: (b)(6);(b)(7)(C)

From: (b)(6);(b)(7)(C)

Sent: Friday, December 01, 2017 4:55 PM To: (b)(6);(b)(7)(C)

Subject: RE: Border Wall Mock-up and Prototype Test Plan

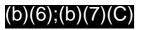
If I get an invite -

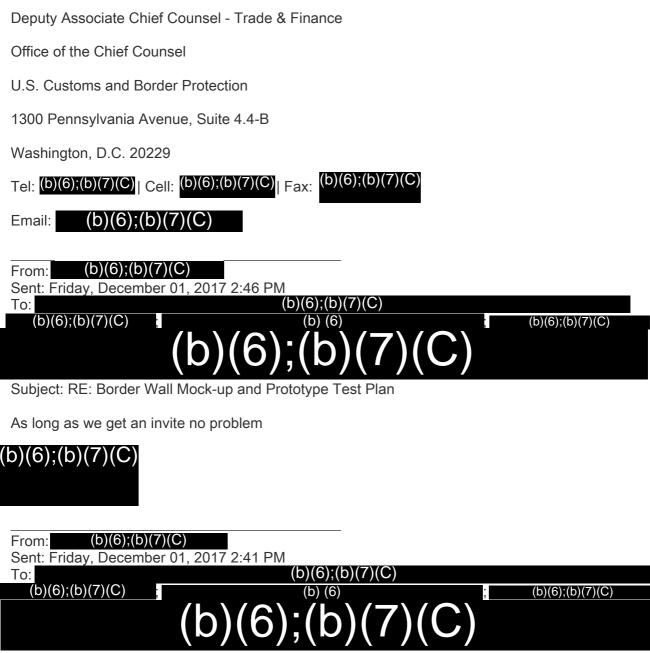


From: (b)(6);(b)(7)(C) Sent: Friday, December 01, 2017 4:31 PM To: (b)(6);(b)(7)(C)

Subject: RE: Border Wall Mock-up and Prototype Test Plan

Are you swinging by our office for some of our nasty punch?





Subject: RE: Border Wall Mock-up and Prototype Test Plan

Good afternoon, everyone – would it be possible to move this to the week of the 18th? We have our OCC holiday open house on the 15th, which will make it difficult to hold a meeting.

### (b)(6);(b)(7)(C)

Deputy Associate Chief Counsel - Trade & Finance

Office of the Chief Counsel

U.S. Customs and Border Protection

1300 Pennsylvania Avenue, Suite 4.4-B

Washington, D.C. 20229

Tel: (b)(6);(b)(7)(C) Cell: (b)(6);(b)(7)(C) Fax: (b)(6);(b)(7)(C)

Email: (b)(6);(b)(7)(C)

-----Original Appointment-----

 From:
 (b)(6);(b)(7)(C)

 Sent: Friday, December 01, 2017 2:38 PM

 To:
 (b)(6);(b)(7)(C)

 (b)(6);(b)(7)(C)

 (b)(6);(b)(7)(C)

 (b)(6);(b)(7)(C)

 Subject: Border Wall Mock-up and Prototype Test Plan

 When: Friday, December 15, 2017 1:30 PM-2:30 PM (UTC-05:00) Eastern Time (US & Canada).

 Where
 (b)(7)(E) Phone:

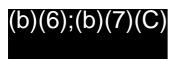
 (b)(6); (b)(7)(C) Pin:
 (b)(7)(E)

Call requested in the attached email.

<< Message: RE: Border Wall Mock-up and Prototype Test Plan - final signed copy >>

From: To:	(b)(6);(b)(7)(C)
Cc: Bcc: Subject: Date: Attachments:	RE: Border Wall Mock-up and Prototype Test Plan Fri Dec 01 2017 16:54:44 EST

If I get an invite -



From: (b)(6);(b)(7)(C)Sent: Friday, December 01, 2017 4:31 PM (b)(6);(b)(7)(C)To:

Subject: RE: Border Wall Mock-up and Prototype Test Plan

Are you swinging by our office for some of our nasty punch?

## (b)(6);(b)(7)(C)

Deputy Associate Chief Counsel - Trade & Finance

Office of the Chief Counsel

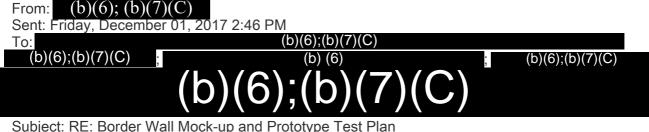
U.S. Customs and Border Protection

1300 Pennsylvania Avenue, Suite 4.4-B

Washington, D.C. 20229

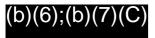
Tel: (b)(6);(b)(7)(C) Cell: (b)(6);(b)(7)(C) Fax: (b)(6);(b)(7)(C)

Email: (b)(6):(b)



Subject: RE: Border Wall Mock-up and Prototype Test Plan

As long as we get an invite no problem



From: (b)(6);(b	b)(7)(C)			
Sent: Friday, Decem	<u>ıber 01, 2017 2:41 F</u>			
To:		(b)(6);(b)(7)(C)		
(b)(6);(b)(7)(C)	- ,	(b) (6)	; .	(b)(6);(b)(7)(C)
	(b)(6)	);(b)(7)	(C)	
Subject: RE: Border	Wall Mock-up and	Prototype Test Plan		

Good afternoon, everyone – would it be possible to move this to the week of the 18th? We have our OCC holiday open house on the 15th, which will make it difficult to hold a meeting.

## (b)(6);(b)(7)(C)

Deputy Associate Chief Counsel - Trade & Finance

Office of the Chief Counsel

U.S. Customs and Border Protection

1300 Pennsylvania Avenue, Suite 4.4-B

Washington, D.C. 20229

Tel: (b)(6);(b)(7)(C) Cell: (b)(6);(b)(7)(C) Fax: (b)(6);(b)(7)(C)

Email: (b)(6);(b)(7)(C)

-----Original Appointment-----

 From:
 (b)(6);(b)(7)(C)

 Sent: Friday, December 01, 2017 2:38 PM

 To:
 (b)(6);(b)(7)(C)

 (b)(6);(b)(7)(C)
 (b)(6)

 (b)(6);(b)(7)(C)

 (b)(6);(b)(7)(C)

 (b)(6);(b)(7)(C)

 (b)(6);(b)(7)(C)

 Subject: Border Wall Mock-up and Prototype Test Plan

 When: Friday, December 15, 2017 1:30 PM-2:30 PM (UTC-05:00) Eastern Time (US & Canada).

Where: (b)(7)(E) Phone:(b)(6); (b)(7)(C) Pin: (b)(7)(E)

Call requested in the attached email.

<< Message: RE: Border Wall Mock-up and Prototype Test Plan - final signed copy >>

From:	(b)(6); (b)(7)(C)
To:	
Cc:	
Bcc: Subject: Date: Attachments:	Euless or San Diego Thu Nov 30 2017 16:01:31 EST

(bior the big visit on the 7th?

### (b)(6); (b)(7)(C)

**BPAM Project Manager** 

LMI Contractor

(b)(6); (b)(7)(C)

From:	(b)(6); (b)(7)(C)	
То:		
Cc:		
Bcc:		
Subject:	RE: Mockup cleanup	
Date: Attachments:	Mon Nov 27 2017 12:25:27 EST	

### (b) (5)

From: (b)(6); (b)(7)(C) Sent: Monday, November 27, 2017 11:55:36 AM To: (b)(6); (b)(7)(C) Subject: Mockup cleanup

Prototype includes cleanup following test. Given timing, I don't see this as realistic until Jan. Since all 6 CTRs need to come out and they have 14 days to remove, (b) (5)

thanks

(b)(6); (b)(7)(C)

**BPAM Project Manager** 

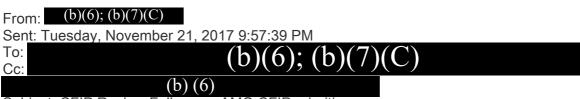
LMI Contractor

(b)(6); (b)(7)(C)

From:	$(h)(6) \cdot (h)(7)(C)$
To:	(b)(6); (b)(7)(C)
Cc:	
	(b)(6); (b)(7)(C) (b) (6)
	(b) (6)
Bcc:	
Subject: Date: Attachments:	RE: CFIP Review Follow up: AMO CFIP priorities Tue Nov 21 2017 17:02:40 EST

Great Will keep us right on schedule





Subject: CFIP Review Follow up: AMO CFIP priorities

(b)(6); (b)(7)(C) and I met with AMO staff today (including (b)(6); (b)(7)(C) and they committed to get back to us in a week on their CFIP project priorities.

### (b)(6); (b)(7)(C) PE, PMP

Director, Facilities Management & Engineering

Office of Facilities and Asset Management

Cell Phone: (b)(6); (b)(7)(C)

Email: (b) (6), (b) (7)(C)

From:	$(h)(6) \cdot (h)(7)(C)$
То:	(b)(6); (b)(7)(C)
Cc:	
Bcc:	FY18 TI_Towers Acquisition Plan (all)
Subject: Date: Attachments:	Fri Dec 01 2017 15:05:06 EST BPAM-TI _Tower FY18 Acquisition Plan_01DEC17.xlsx

Attached is the master list-draft (everything together I've sent out earlier).

Once all the info is synced between all various groups/teams, I'll connect with FMB and PMA to discuss and sync next-steps.

In hopes to help mitigate growing confusion, (b)(6); (b)(7)(C) are leading the build of the Facilities Acquisition Plan; I'm leading the build of the TI/Towers Acquisition Plan. Both efforts will sync into the comprehensive PMO Execution Plan you have heard word of already (more on this at the PMR). I/We are not in anyway "taking over" or removing anyone's "control" of their requirements. We are simply (not-so-much) building a "TOOL" for you all that shows the entire portfolio. I do hope you will see the value it will bring.

Happy Friday and December 1st.

Time to Jump.

out.

INITIATIVE	SECTOR(s)	ТҮРЕ	PO# PR#
MILDEP	DRT	ROAD	(b) (5), (b) (7)(E)
MILDEP	EPT	ROAD	
MILDEP	TCA	ROAD	
STAFF	HQ	SUPPORT	
Deobligation	HQ	SUPPORT	
STAFF	HQ	RE/ENV	
STAFF	HQ	SUPPORT	
STAFF	HQ	SUPPORT	
SYSTEMS	HQ	SUPPORT	
Deobligation	HQ	SUPPORT	
SYSTEMS	HQ	SUPPORT	
Deobligation	HQ	SUPPORT	
LEGAL	HQ	SUPPORT	
LEGAL	HQ	SUPPORT	
LEGAL	HQ	SUPPORT	

TMRP	SPW	TOWERS	(b) (5), (b) (7)(E)
TMRP	SPW	TOWERS	
Deobligation	TCA (RE/ENV)	TOWERS	
TWR PROJ	LRT	TOWERS	
Deobligation	RGV	TOWERS	
Deobligation	HQ	TOWERS	
TMRP	HQ	TOWERS	
TWR PROJ	TCA	TOWERS	
TWR PROJ	TCA	TOWERS	
Deobligation	HQ	TOWERS	
Deobligation	HQ	TOWERS	
TMRP	HQ	TOWERS	
Deobligation	SPW	TOWERS	
TIMR & CON	HQ	RE/ENV	
TIMR & CON	HQ	RE/ENV	
Deobligation	HQ	RE/ENV	
TIMR	LRT	RE/ENV	
TIMR	YUM/TCA	RE/ENV	
TIMR	YUM/TCA	RE/ENV	
TIMR	ELC/SDC	RE/ENV	
Deobligation	DRT/LRT/RGV	RE/ENV	

TIMR	DRT/LRT/RGV	RE/ENV	(b) (5), (b) (7)(E)
TIMR	YUM	RE/ENV	
TIMR	ELC	RE/ENV	
TIMR	SDC	RE/ENV	
TIMR	SDC	RE/ENV	
TIMR	SDC	RE/ENV	
Deobligation	BBT	ROAD	
Deobligation	BBT	ROAD	
TIMR	BBT	ROAD	
TIMR	TCA	ROAD	
Deobligation	TCA	RE/ENV	
Deobligation	TCA	ROAD	
TIMR	TCA	ROAD	
TIMR	BLW	ROAD	
Deobligation	SPW	ROAD	
TIMR	SPW	ROAD	
TIMR	ELC/SDC YUM/TCA	RENTAL	
TIMR	ELC/SDC	CTIMR	
TIMR	EPT/BBT	CTIMR	
TIMR	SOFTWARE	CTIMR	
TIMR	EPT/BBT	CTIMR	

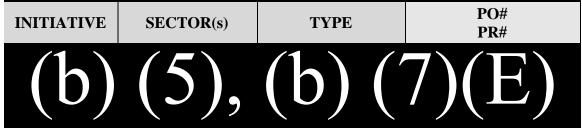
	[		
TIMR	EPT/BBT	CTIMR	b) (5), (b) (7)(E)
TIMR	DRT/LRT/RGV	CTIMR	
TIMR	YUM/TCA	CTIMR	
TIMR	YUM/TCA	CTIMR	
TIMR	YUM	CTIMR	
TIMR	TCA	CTIMR	
TIMR	YUM/TCA	AUDIT	
TIMR	ELC/SDC	CTIMR	
Deobligation	LRT/YUM	ROAD	
Deobligation	HQ	BRIDGES	
Deobligation	HQ	FENCE ROADS	
Deobligation	HQ	FENCE ROADS	
TI PROJ	RGV	BOAT RAMP	
TI PROJ	RGV	BOAT RAMP	
TI PROJ	RGV	BOAT RAMP	
TI PROJ	RGV	BOAT RAMP	
TI PROJ	RGV	BOAT RAMP	
TI PROJ	RGV	BOAT RAMP	
TI PROJ	RGV	BOAT RAMP	
TI PROJ	RGV	BOAT RAMP	
TI PROJ	RGV	BOAT RAMP	

TI PROJ	RGV	BOAT RAMP	(b) (5), (b) (7)(E)
TI PROJ	BBT	RE/ENV	
TI PROJ	EPT	BRIDGES	_
TI PROJ	YUM	ROAD	_
Deobligation	TCA	ROAD	_
TI PROJ	TCA	ROAD	_
TI PROJ	SDC	RE/ENV	
TI PROJ	SDC	RE/ENV	
TI PROJ	SDC	FENCE	
TI PROJ	SDC	ROAD	
TI PROJ	SDC	ROAD	
TI PROJ	SDC	ROAD	
TI PROJ	SDC	RE/ENV	
TI PROJ	ELC	ROAD	
TI PROJ	ELC	VEGETATION	
TI PROJ	ELC	FENCE	
TI PROJ	ELC	RE/ENV	
TI PROJ	ELC	RE/ENV	
ROAD CON	EPT	ROAD	
ROAD CON	LRT	ROAD	
ROAD CON	LRT	ROAD	

ROAD CONLRTROAD(b) (5), (bROAD CONLRTROADROAD CONRGVROAD	9) (7)(E)
ROAD CON     RGV     ROAD	
ROAD CONRGVROAD	
Deobligation N/A RE/ENV	
Deobligation N/A RE/ENV	
Deobligation N/A RE/ENV	
WALL HQ FENCE	
WALL HQ FENCE	
WALL RGV GATES	
WALL YUM ROAD	
WALL TCA FENCE	
WALL ELC FENCE	
WALL SDC FENCE	
WALL SDC ELECTRICAL	
WALL SDC FENCE	
WALL SDC LIGHTING	
WALL SDC LIGHTING	

WALL	SDC	ELECTRICAL	(b) (5), (b) (7)(E)
WALL	SDC	ELECTRICAL	

## FURTHER RESEARCH REQUIRED:



BW23 FOIA CBP 009388

Page 1530 of 2396

#### REQUIREMENT

# (b)(5),(b)(7)(E)

BW23 FOIA CBP 009389

Page 1531 of 2396

Page 1532 of 2396

BW23 FOIA CBP 009391

Page 1533 of 2396

BW23 FOIA CBP 009392

Page 1534 of 2396

BW23 FOIA CBP 009393

Page 1535 of 2396

BW23 FOIA CBP 009394

Page 1536 of 2396




REQUIREMENT



BW23 FOIA CBP 009395

Page 1537 of 2396



# (b) (5), (b)(6); (b)(7)(C)


BW23 FOIA CBP 009397

Page 1539 of 2396

# (b) (5), (b)(6); (b)(7)(C)

BW23 FOIA CBP 009398

Page 1540 of 2396



Page 1541 of 2396

# (b) (5), (b)(6); (b)(7)(C)

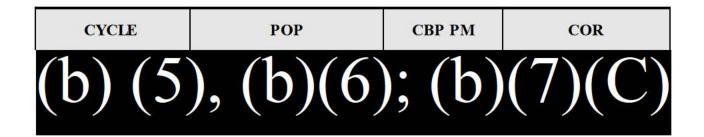
BW23 FOIA CBP 009400

Page 1542 of 2396




Page 1543 of 2396





Page 1544 of 2396



BW23 FOIA CBP 009404

Page 1546 of 2396

BW23 FOIA CBP 009405

Page 1547 of 2396

BW23 FOIA CBP 009406

Page 1548 of 2396

BW23 FOIA CBP 009407

Page 1549 of 2396

BW23 FOIA CBP 009408

Page 1550 of 2396



\$ PLANNED FY18	ACTUAL	BP Priority	PRR#	CS
		N/A		
		N/A		

Page 1551 of 2396

СО	Date Plan Finalized	Date ACQ Pkg Docs Determined
(b)(6); (b)(7)(C)		

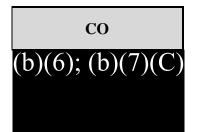
(b)(6); (b)(7)(C)	

(b)(6); (b)(7)(C)	


(b)(6); (b)(7)(C)		

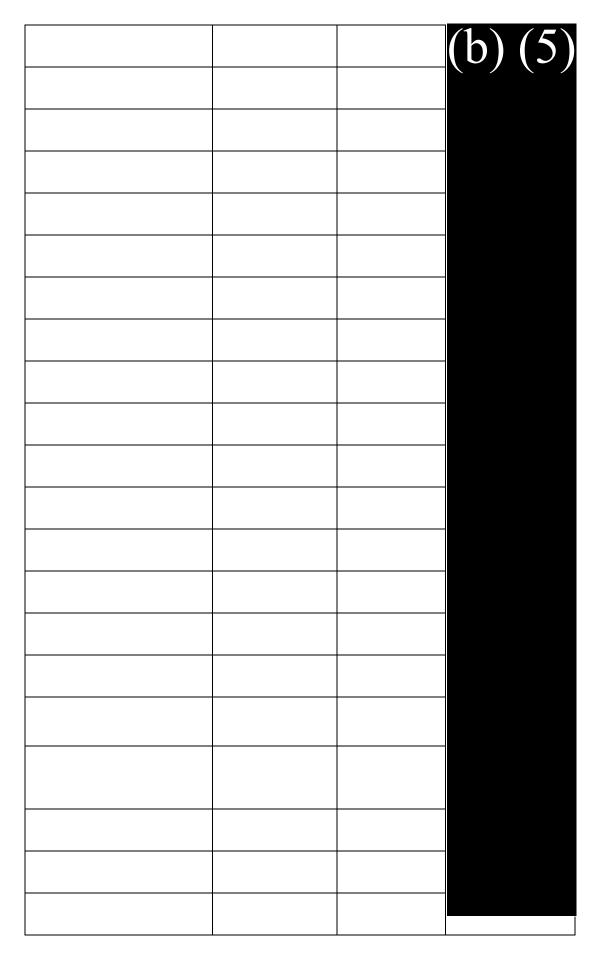
(b)(6); (b)(7)(C)	

(b)(6); (b)(7)(C)		



Date ACQ Pkg Rqmts Distributed	Date PRD Review Initiated	Date PRD Signed	PROJ# TRIRIGA#
			(b) (5)

	(b)(5)



	(b)(5)

	(b)(5)

	(b)(5)

	(b)(5)

Date ACQ PKG Completed	Date PRR Approved	Date PR Released	Date Vendor Notified (modifications)



Date RFP Posted (new)	Date Proposals (or quote) Received	Date Tech Eval Completed

	· ]

	1

1	

Date Reviews Completed	Date CN Issued (new)	Planned Award Date	Actual Award Date (NTP)

L	1	1	


\$ NEED-BY MONTH/QTR	ACTUAL	COST CENTER	ORDER	FUND
	\$782,606.00			

<u> </u>		

1 442 910 92		
-1,443,819.82		


	r	
TBD		

	1	

FUNCTIONAL AREA	FUNDS CENTER	SPID

## HQ (NON-SECTORSPECIFIC) TI PROJ FY18 ACQUISIT

INITIATIVE	SECTOR(s)	ТҮРЕ	PO# PR#
Deobligation	HQ	STEEL	(b) (5), (b) (7)(E)
Deobligation	HQ	BRIDGES	
Deobligation	HQ	FENCE ROADS	
Deobligation	HQ	FENCE ROADS	
Deobligation	HQ	ROAD	

#### WESTERN CORRIDOR TI PROJ FY18 ACQUISITION R

INITIATIVE	SECTOR(s)	ТҮРЕ	PO# PR#
Deobligation	TCA	ROAD	(b) (5), (b) (7)(E)
MILDEP	EPT	ROAD	
MILDEP	TCA	ROAD	
TI PROJ	YUM	ROAD	
TI PROJ	TCA	ROAD	
TI PROJ	SDC	FENCE	
TI PROJ	SDC	ROAD	
TI PROJ	SDC	ROAD	
TI PROJ	SDC	ROAD	
TI PROJ	ELC	ROAD	
TI PROJ	ELC	VEGETATION	
TI PROJ	ELC	FENCE	

## **EASTERN CORRIDOR TI PROJ FY18 ACQUISITION RE**

INITIATIVE	SECTOR(s)	ТҮРЕ	PO# PR#
TI PROJ	RGV	BOAT RAMP	(b) $(5), (b) (7)(E)$
TI PROJ	RGV	BOAT RAMP	
TI PROJ	RGV	BOAT RAMP	
TI PROJ	RGV	BOAT RAMP	-
TI PROJ	RGV	BOAT RAMP	-
TI PROJ	RGV	BOAT RAMP	
TI PROJ	RGV	BOAT RAMP	
TI PROJ	RGV	BOAT RAMP	
TI PROJ	RGV	BOAT RAMP	
TI PROJ	RGV	BOAT RAMP	
MILDEP	DRT	ROAD	
TI PROJ	EPT	BRIDGES	

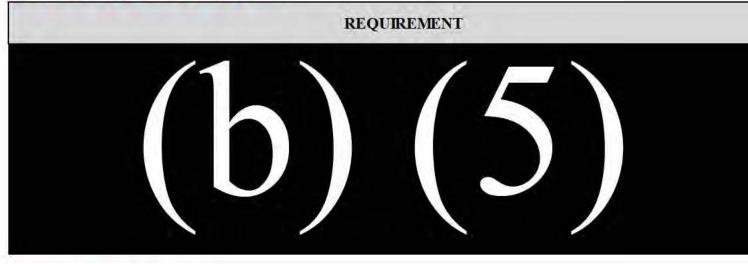
#### **TI PROJ FY18 RE/ENV ACQUISITION REQUIREMENTS**

TI PROJ	BBT	RE/ENV	(b)(5)
TI PROJ	SDC	RE/ENV	(0) $(3)$
TI PROJ	SDC	RE/ENV	
TI PROJ	SDC	RE/ENV	-
TI PROJ	ELC	RE/ENV	

TI PROJ	ELC	RE/ENV	(b)(5)
---------	-----	--------	--------

Page 1617 of 2396

## **ION REQUIREMENTS:**



## **EQUIREMENTS:**

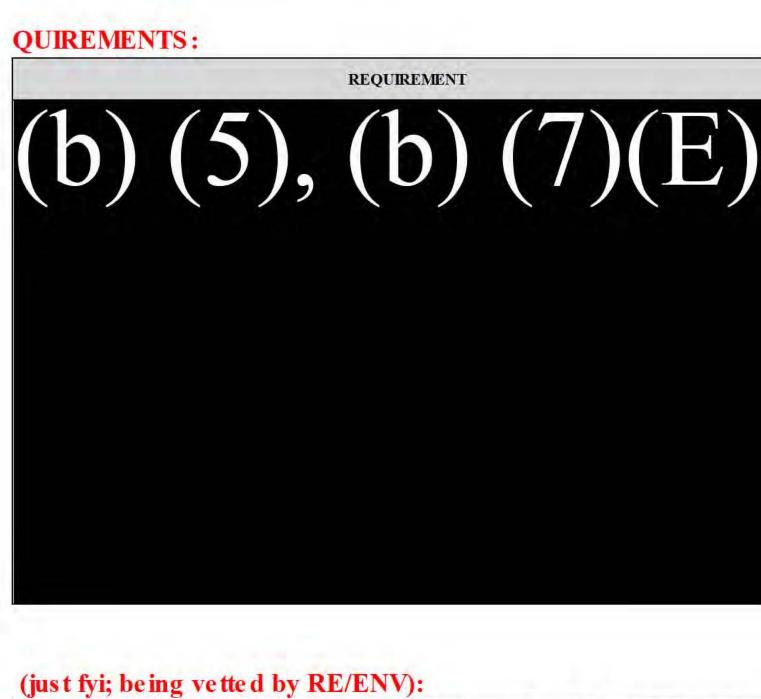
REQUIREMENT

## (b) (5), (b) (7)(E)

## (b) (5), (b) (7)(E)

BW23 FOIA CBP 009455

Page 1618 of 2396



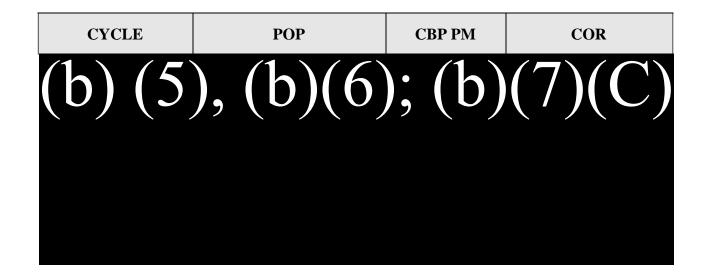
# (b)(5),(b)(7)(E)

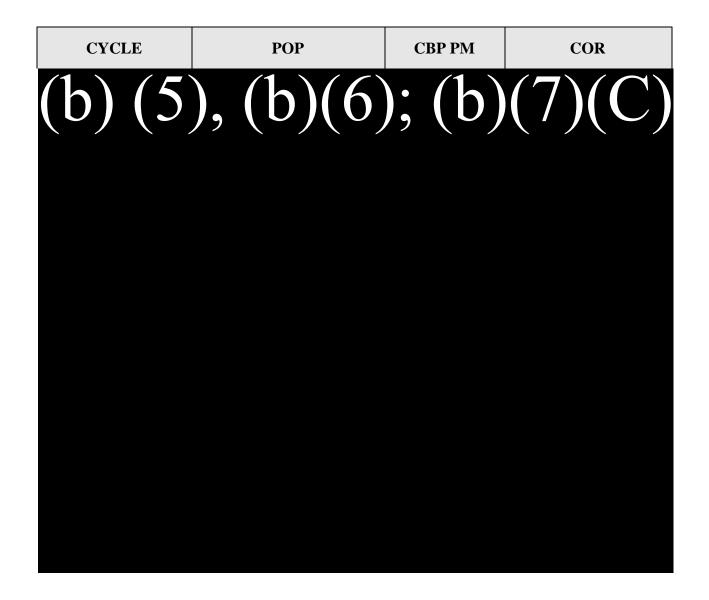
BW23 FOIA CBP 009456

Page 1619 of 2396




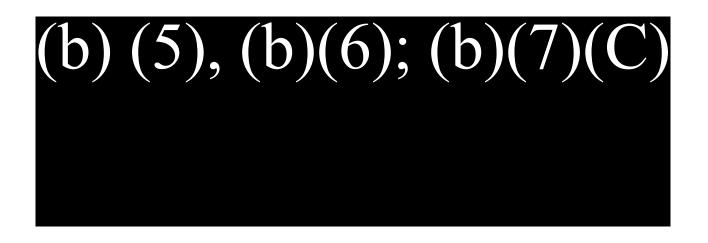
Page 1620 of 2396





Page 1621 of 2396





Page 1622 of 2396



Page 1623 of 2396

ESTIMATE	ACTUAL	BP Priority
(b)(5)		N/A
		N/A

ESTIMATE	ACTUAL	BP Priority
(b)(5)		(b) (5)

ESTIMATE	ACTUAL	BP Priority
(b)(5)		(b)(5)

(b)(5)	(b)(5)

Page 1625 of 2396





Page 1626 of 2396

## HQ (NON-SECTORSPECIFIC) RE/ENV FY18 ACQUISIT

INITIATIVE	SECTOR(s)	ТҮРЕ	PO# PR#
Deobligation	HQ	RE/ENV	(b) (5), (b) (7)(E)
Deobligation	N/A	RE/ENV	
Deobligation	N/A	RE/ENV	
Deobligation	N/A	RE/ENV	
STAFF	HQ	RE/ENV	
TIMR & CON	HQ	RE/ENV	
TIMR & CON	HQ	RE/ENV	

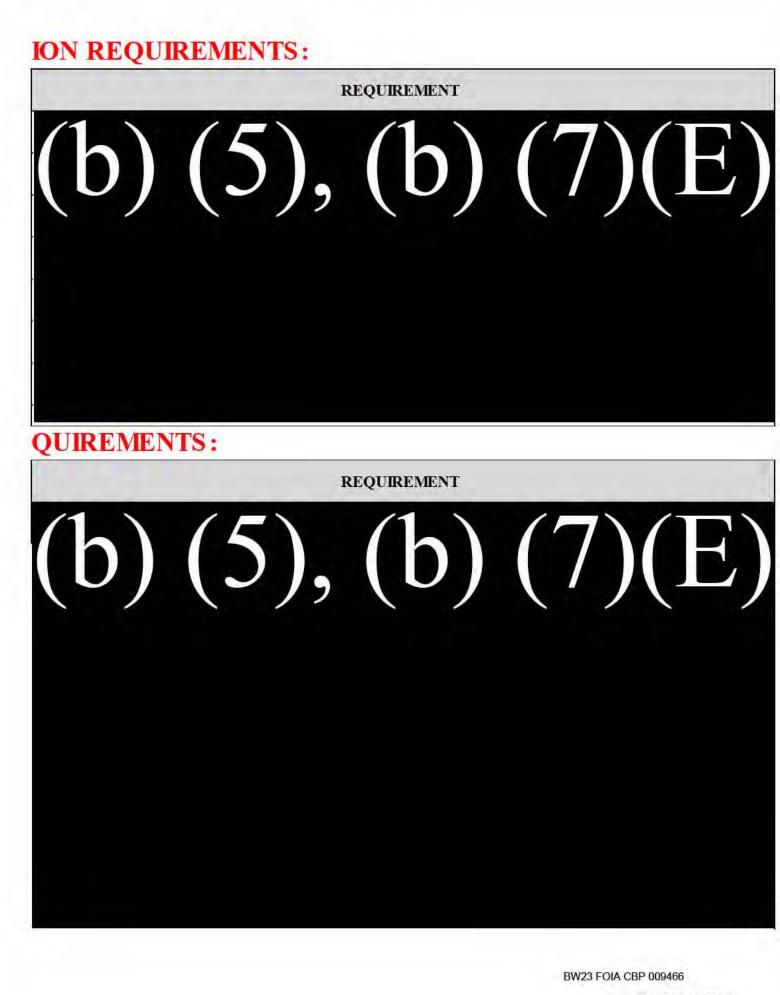
## WESTERN CORRIDOR RE/ENV FY18 ACQUISITION RE

INITIATIVE	SECTOR(s)	ТҮРЕ	PO# PR#
Deobligation	TCA	RE/ENV	(b) (5), (b) (7)(E)
Deobligation	TCA	TOWERS	
TIMR	YUM	RE/ENV	
TIMR	YUM/TCA	RE/ENV	
TIMR	YUM/TCA	RE/ENV	
TIMR	ELC/SDC	RE/ENV	
TIMR	ELC	RE/ENV	
TIMR	SDC	RE/ENV	
TIMR	SDC	RE/ENV	
TIMR	SDC	RE/ENV	

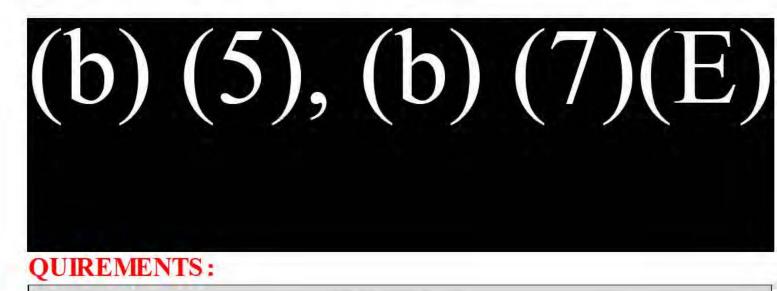
TI PROJ	ELC	RE/ENV	(b)(5)
TI PROJ	ELC	RE/ENV	(D)(J)
TI PROJ	SDC	RE/ENV	
TI PROJ	SDC	RE/ENV	
TI PROJ	SDC	RE/ENV	

## EASTERN CORRIDOR RE/ENV FY18 ACQUISITION RE

INITIATIVE	SECTOR(s)	ТҮРЕ	PO# PR#
Deobligation	DRT/LRT/RGV	RE/ENV	(b) (5), (b) (7)(E)
TI PROJ	BBT	RE/ENV	
TIMR	DRT/LRT/RGV	RE/ENV	
TIMR	LRT	RE/ENV	



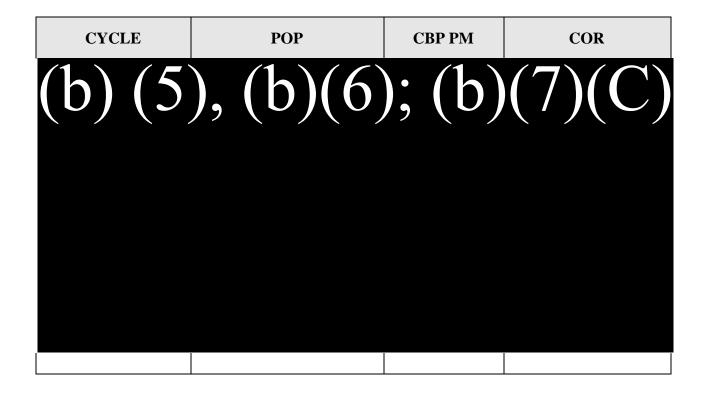
Page 1644 of 2396

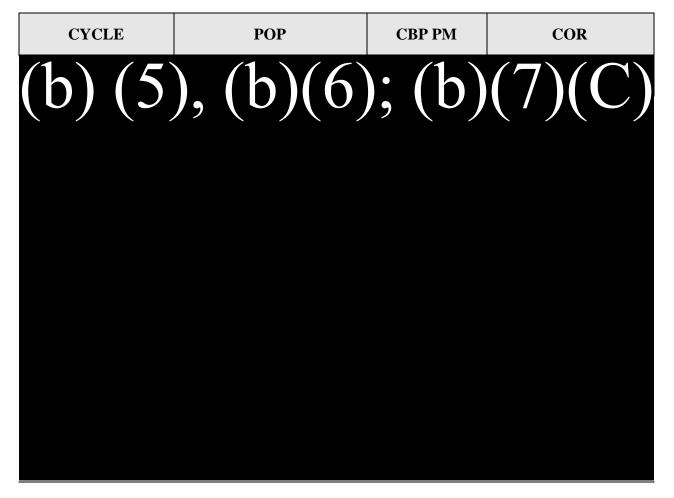


(b) (5), (b) (7)(E)

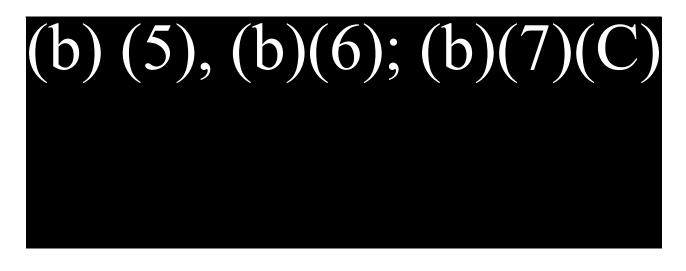
BW23 FOIA CBP 009467

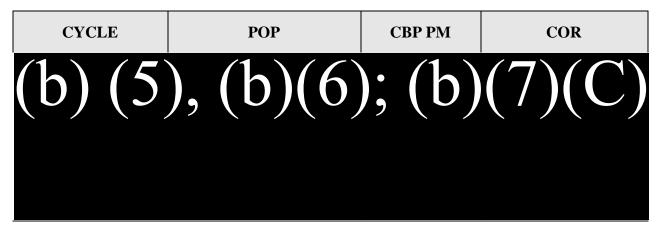
Page 1645 of 2396





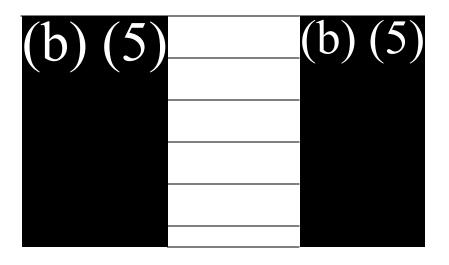
Page 1646 of 2396





ACTUAL	BP Priority
	(b)(5)

ESTIMATE	ACTUAL	BP Priority
(b)(5)		(b) (5)



ESTIMATE	ACTUAL	BP Priority
(b)(5)		(b)(5)

## HQ (NON-SECTORSPECIFIC) "WALL" FY18 ACQUISIT

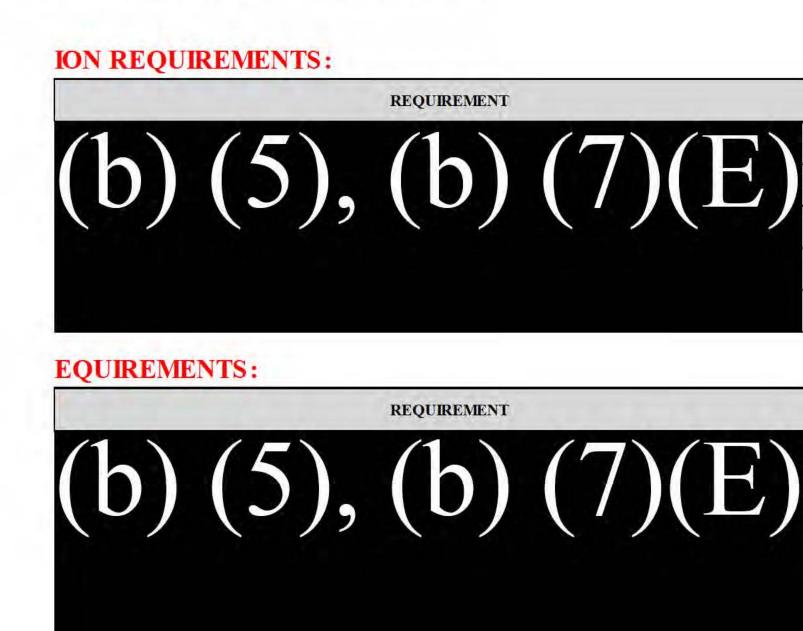
INITIATIVE	SECTOR(s)	ТҮРЕ	PO# PR#
Deobligation	N/A	RE/ENV	(b) (5), (b) (7)(E)
Deobligation	N/A	RE/ENV	
Deobligation	N/A	RE/ENV	
WALL	HQ	FENCE	
WALL	HQ	FENCE	

## WESTERN CORRIDOR "WALL" FY18 ACQUISITION R

INITIATIVE	SECTOR(s)	ТҮРЕ	PO# PR#
ROAD CON	EPT	ROAD	(b)(5)
WALL	YUM	ROAD	(0) $(3)$
WALL	TCA	FENCE	
WALL	ELC	FENCE	
WALL	SDC	FENCE	
WALL	SDC	ELECTRICAL	
WALL	SDC	FENCE	
WALL	SDC	LIGHTING	
WALL	SDC	LIGHTING	
WALL	SDC	ELECTRICAL	
WALL	SDC	ELECTRICAL	

EASTERN CORRIDOR "WALL" FY18 ACQUISITION R

INITIATIVE	SECTOR(s)	ТҮРЕ	PO# PR#
WALL	RGV	GATES	(b)(5)
ROAD CON	LRT	ROAD	(0)(3)
ROAD CON	LRT	ROAD	
ROAD CON	LRT	ROAD	
ROAD CON	LRT	ROAD	
ROAD CON	RGV	ROAD	
ROAD CON	RGV	ROAD	
ROAD CON	RGV	ROAD	
ROAD CON	RGV	ROAD	
ROAD CON	RGV	ROAD	

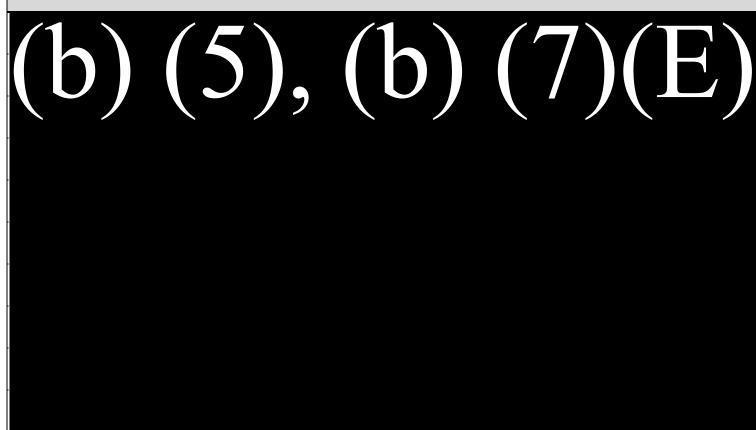


**EQUIREMENTS:** 

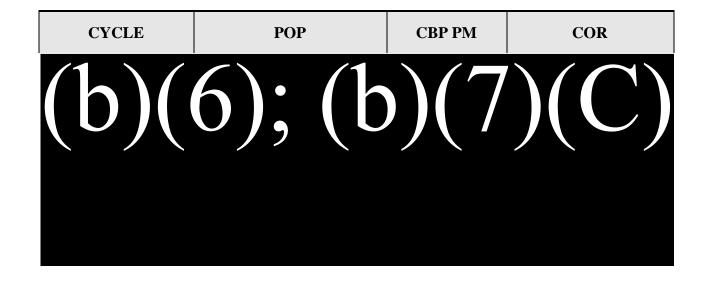
BW23 FOIA CBP 009474


Page 1662 of 2396



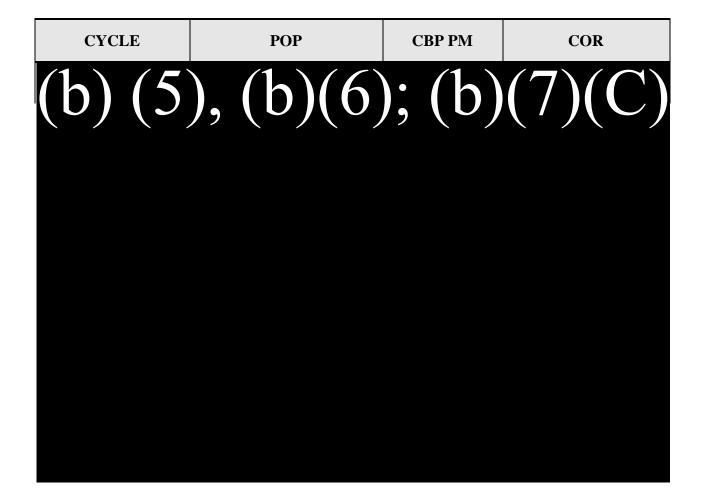


Page 1663 of 2396





Page 1664 of 2396



ESTIMATE	ACTUAL	BP Priority
		N/A
		N/A
		N/A
	TBD	N/A
		N/A

ESTIMATE	ACTUAL	BP Priority
(b)(5)		(b) (5)

ACTUAL	BP Priority
	(b)(5)

# HQ (NON-SECTORSPECIFIC) TOWER FY18 ACQUISIT

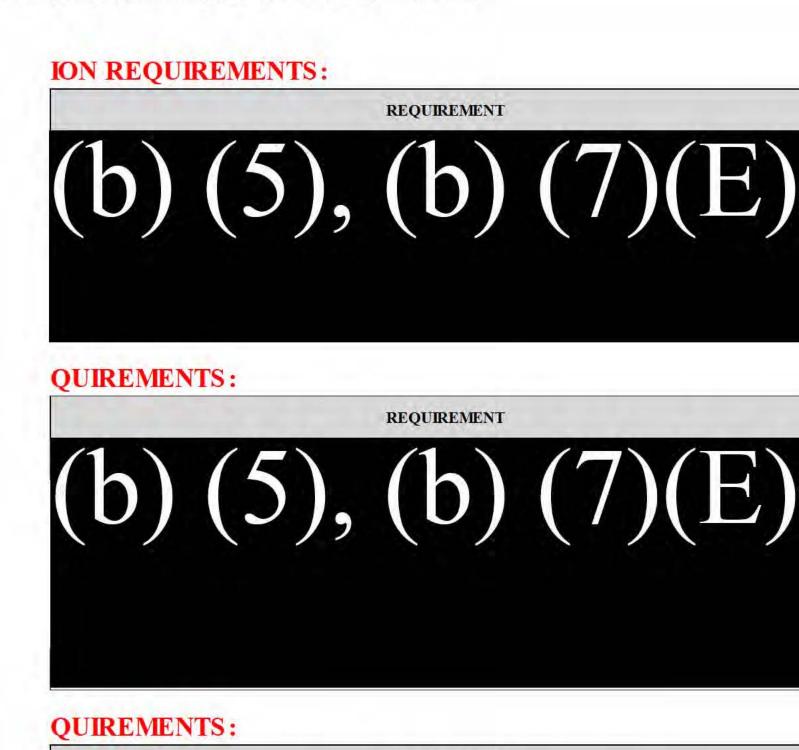
INITIATIVE	SECTOR(s)	ТҮРЕ	PO# PR#
Deobligation	HQ	TOWERS	(b) (5), (b) (7)(E)
Deobligation	HQ	TOWERS	
Deobligation	HQ	TOWERS	
TMRP	HQ	TOWERS	
TMRP	HQ	TOWERS	

# WESTERN CORRIDOR TOWER FY18 ACQUISITION RE

INITIATIVE	SECTOR(s)	ТҮРЕ	PO# PR#
Deobligation	SPW	TOWERS	(b)(5)
Deobligation	TCA	TOWERS	(0) $(3)$
TMRP	SPW	TOWERS	
TMRP	SPW	TOWERS	
TWR PROJ	TCA	TOWERS	
TWR PROJ	TCA	TOWERS	

# **EASTERN CORRIDOR TOWER FY18 ACQUISITION RE**

INITIATIVE	SECTOR(s)	ТҮРЕ	PO# PR#
Deobligation	RGV	TOWERS	(h)(5)
TWR PROJ	LRT	TOWERS	(0)

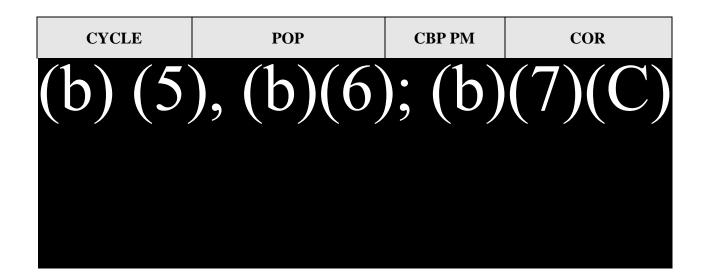


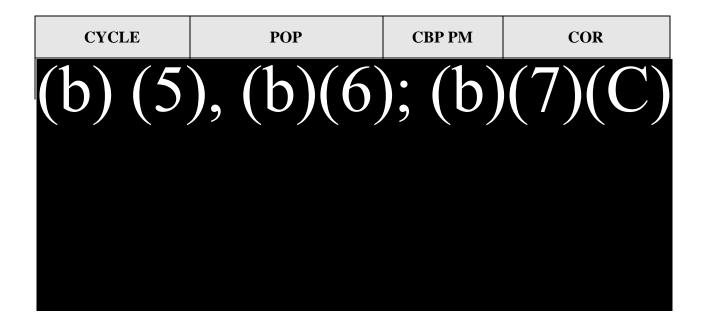
REQUIREMENT

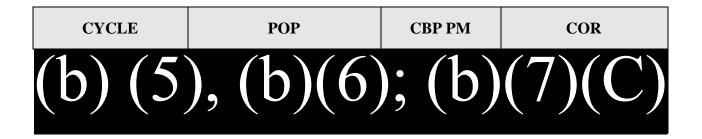
# (b) (5), (b) (7)(E)

BW23 FOIA CBP 009481

Page 1673 of 2396








Page 1674 of 2396

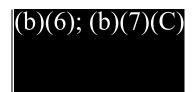
ESTIMATE	ACTUAL	BP Priority		
(b)(5)		N/A	<sub>N/A</sub> (b)(6); (b)(7)(	C)
$(\cdot)$ $(\cdot)$		N/A	N/A	
		N/A	N/A	
		N/A	N/A	
		N/A	N/A	

ES TIMATE	ACTUAL	BP Priority		
(b) (5)		N/A	N/A	(b)(6); (b)(7)(C)
$(\circ)$ $(\circ)$		N/A	N/A	

ES TIMATE	ACTUAL	BP Priority		A land and the land
(b)(5)	-1,443,819.82	N/A	N/A	(b)(6); (b)(7)(C)
$(\circ)$ $(\circ)$		N/A	N/A	

(b)(6); (b)(7)(C)	

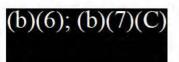




Page 1676 of 2396

From:	$(h)(6) \cdot (h)$	(7)(C)
То:	(b)(b); (b)(b)(b)(b)(b)(b)(b)(b)(b)(b)(b)(b)(b)(	()(C)
Cc:		
Bcc: Subject: Date: Attachments:	RE: Protest Intel Fri Dec 01 2017 13:13:58 EST	

thx



From: (b)(6); (b)(7)(C)

Sent: Friday, December 01, 2017 1:11 PM To:

(b)(6); (b)(7)(C)

Subject: Protest Intel

Just checked with Sector and there is no Intel indicating any planned protest activity right now

(b)(6); (b)(7)(C)

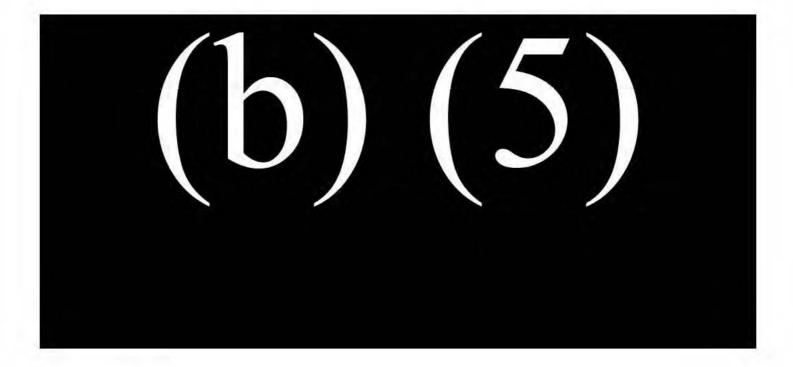
BPAM Project Manager

LMI Contractor

(b)(6); (b)(7)(C)

From:	(b)(6); (b)(7)(C)	
То:		
Cc:	(b) (6)	
Bcc: Subject: Date: Attachments:	SDC Fri Dec 01 2017 10:50:48 EST	

I have the following concerns:

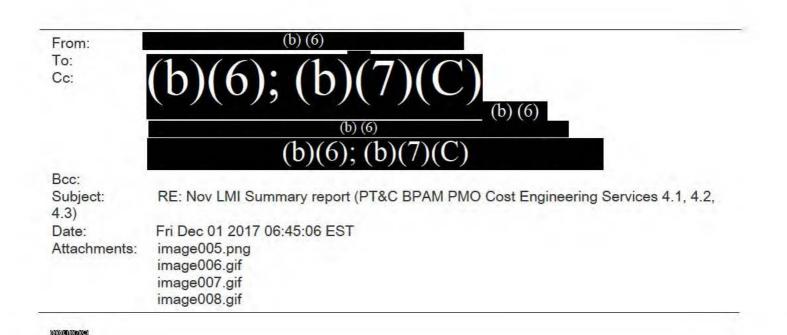


(b)(6); (b)(7)(C)

**BPAM Project Manager** 

LMI Contractor

(b)(6); (b)(7)(C)



Excellent; I will include those in weekly reports to USACE that I am sending out today.

Thanks,

(b) (6)

(b) (6) , P.E., C.C.P., P.M.P. Senior Professional Engineer	
PT&C Office: Mobile: Fax: (b) (6) www.ptcinc.com	
From: (b) (6), (b) (7)(C) Sent: Friday, December 1, 2017 3:44 AM	
To: (b) (6) Cc: (b)(6); (b)(7)(C) (b) (6)	(b)(6); (b)(7)(C) (b)(6)
Subject: Nov LMI Summary report (PT&C BPAM	PMO Cost Engineering Services 4.1, 4.2, 4.3)



Provided below is a summary of the tasks we have performed for the period of performance from November 1-30, 2017.

\*On November 6 and 7, participated in site visits including helicopter tour of El Paso's proposed FY17 "new" roads. Worked with BPAM PM and SMEs to identify optimum road alignments and pavement types.

\*On November 14, attended (b) (7)(E) Fence Replacement Project Design-Build kick-off meeting in (b) (7)(E) CA.

\*On November 28th and 29th, participated in site visits including helicopter tour of RGV's proposed FY 17 "new" roads and "new" border alignments RGV-

\*Participated in Border Wall Prototype Assessments as an Engineering SME member. Provided CBP and USACE analysis and observations relative to the eight prototypes.

\*Reviewed the "final" design for the (b) (7)(E) Boat Ramp and Pier Improvements Project. \*Provided engineering recommendations to BPAM PM relative to pavement and slope stabilization repairs at the (b) (7)(E) BPS.

\*Participated in weekly "new roads" program/project meetings.

\*Participated in the weekly fence replacement meetings/calls including El Paso downtown, (b) (7)(E) (b) (7)(E) and San Diego.

\*Participated in the weekly RGV wall system and Phase 2 gate meetings/calls.

Please let me know if you have any questions or require additional information.

Best,

(b)(6); (b)(7)(C) PE

Program Director, Infrastructure, Energy & Environment

7940 Jones Branch Drive, Tysons, VA 22102

Office: (b)(6); (b)(7)(C) | Cell: (b)(6); (b)(7)(C)

Learn more at www.lmi.org or follow us on: | |

From:	(b)(6); (b)(7)(C)
То:	
Cc: Bcc:	
Subject: Date: Attachments:	RE: Barriers Thu Nov 30 2017 14:31:11 EST
This was at th	e checkpoint at intersection of (b) (7)(E)
(b)(6); (b)(7)(C	
BPAM Project LMI Contracto	pr
(b)(6); (b)(7)(C)	
Original N	lessage
From: (b)(6);	
To:	(b)(6); (b)(7)(C)
Subject: RE: I	Barriers
Where is this?	?
(b)(6); (b)(7)(C)	
Border Patrol	ness Operations Division & Air and Marine Program Management Office Facilities Management and Engineering ities and Asset Management (b)(7)(C)
	lessage (b)(7)(C)

Sent: Thursday, November 30, 2017 2:26 PM To: (b)(6); (b)(7)(C)

Subject: FW: Barriers

FYI, an agent managed to hit the barrier last night/this morning. He pushed most of one side up about 10 feet. Heard that the jeep is history.

#### (b)(6); (b)(7)(C)

**BPAM Project Manager** 

#### LMI Contractor (b)(6); (b)(7)(C)

-----Original Message-----From: (b)(6); (b)(7)(C) Sent: Thursday, November 30, 2017 2:05 PM To: (b)(6); (b)(7)(C) Subject: Barriers

From: To:	(b)(6); (b)(7)(C)
Cc: Bcc: Subject: Date: Attachments:	FW: Barriers Thu Nov 30 2017 14:25:42 EST ATT00001.txt ATT00002.txt ATT00004.txt IMG_1334.JPG IMG_1335.JPG IMG_1336.JPG IMG_1337.JPG

FYI, an agent managed to hit the barrier last night/this morning. He pushed most of one side up about 10 feet. Heard that the jeep is history.

#### (b)(6); (b)(7)(C)

BPAM Project Manager LMI Contractor (b)(6); (b)(7)(C)

-----Original Message-----From: (b)(6); (b)(7)(C) Sent: Thursday, November 30, 2017 2:05 PM To: (b)(6); (b)(7)(C) Subject: Barriers

Page 1845 of 2396

# (b) (7)(E)

BW23 FOIA CBP 009494

Page 1847 of 2396

# (b) $(7)(E)^{**}$

BW23 FOIA CBP 009495

Page 1849 of 2396

# (b)(7)(E)

BW23 FOIA CBP 009496

Page 1851 of 2396

From: To:	(b)(6); (b)(7)(C)	
Cc:		
Bcc: Subject: Date: Attachments:	FW: 8 am prep - read me Thu Nov 30 2017 08:04:42 EST Wall RR 11302917.docx	

#### (b)(6); (b)(7)(C)

Director, Business Operations Division

Border Patrol & Air and Marine Program Management Office

Facilities Management and Engineering

Office of Facilities and Asset Management

Mobile: (b)(6); (b)(7)(C)

#### From: (b)(6); (b)(7)(C)

Sent: Wednesday, November 29, 2017 8:47 PM

To:

(b)(6); (b)(7)(C)

Subject: 8 am prep - read me

I. Meeting Purpose:

\*\*\*\*\*\*\*\*\* Consensus on general framework to move forward with Border Infrastructure PMO (BI PMO).

\*\*\*\*\*\*\*\* Strategize options to backfill positions that will move to BI PMO.

\*\*\*\*\*\*\*\*\*\* Decision on when this will happen

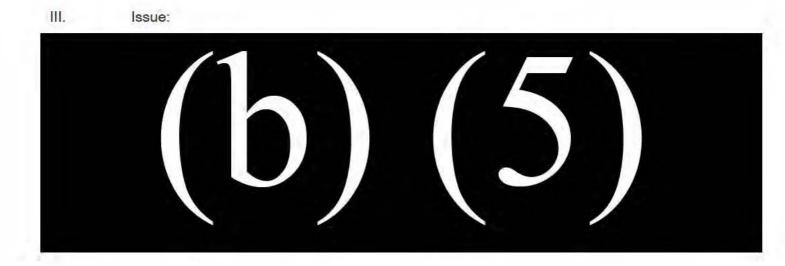
BW23 FOIA CBP 009497

Page 1892 of 2396

\*\*\*\*\*\*\*\*\* Agreed upon phased approach

II. Guiding Principle:

\*\*\*\*\*\*\*\* Need to create a BI PMO that supports the Executive Order while not creating gaps within the BPAM PMO.



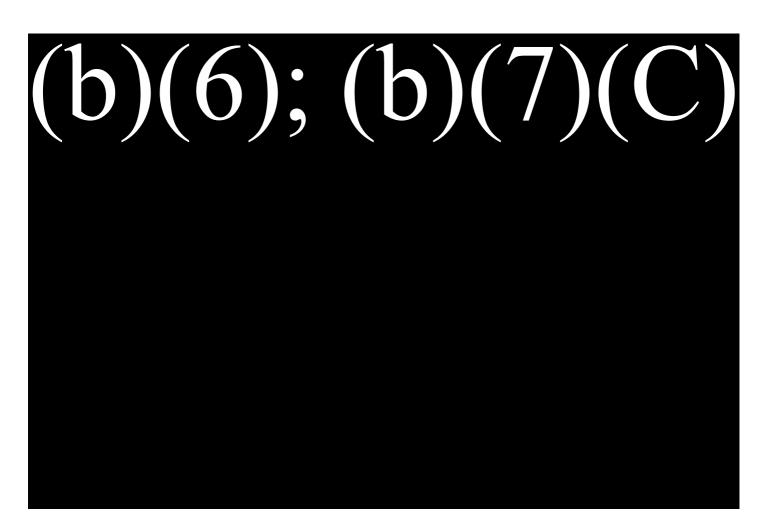
IV. Approach:

\*\*\*\*\*\*\*\*\* Phase I (by January 1):

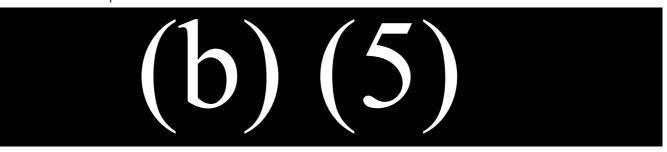
# (b) (5), (b)(6); (b)(7)(C)

BW23 FOIA CBP 009498

Page 1893 of 2396



V. Next Steps



#### (b)(6); (b)(7)(C)

Director, Business Operations Division

Border Patrol & Air and Marine Program Management Office

Facilities Management and Engineering

Office of Facilities and Asset Management

Mobile:(b)(6); (b)(7)(C)

## (b)(6); (b)(7)(C)

#### Wall Program Manager (Level IIII)

Responsible for all aspects of the Wall Program including budget, schedule, and risk Primary point of contact for giving all stakeholder briefings (internal and external) Risk Manager

#### TBD

#### Wall Executive Officer

Serves as the primary advisor to the Wall Program Manager, serves as a liaison to external stakeholders and business partners, and communicates with officials in other Federal agencies

Oversees wall projects throughout their lifecycles, from planning to construction to maintenance to disposal; ensures requirements and solutions are identified, and that support is in place for project execution

Evaluates, directs, and coordinates with the various Wall Program leads, delegating the execution of tasks to ensure the complex mission of the Wall Program is met Manages the development, assignment, and execution of goals and objectives Travels to sites across the country to meet with managers and employees, inspects construction, and reviews construction plans in conjunction with Project Managers and engineers

#### TBD

#### Master Scheduler (BPAM)

Responsible for Wall Program Integrated Master Schedule (IMS) Develops and communicates project schedule status and issues based on schedule reviews and analysis, in coordination with the appropriate stakeholders and service providers

#### (b)(6); (b)(7)(C)

#### Lead Engineer (BPAM)

Assist with planning, design review and construction oversight of the most challenging/complex wall segments

## (b)(6); (b)(7)(C)

#### Project Manager (BPAM)

Responsible for oversight and acquisition of steel, including timeline, cost and risk management

Responsible for leading Integrated Logistics Support Plan (ILSP) Assists with Wall Program Risk Management Plan Assists with the Acquisition Plan

#### TBD

#### Communications Lead (BPAM)

Responsible for creating, tracking, and providing quality assurance to all internal and external communications requests

Ensures consistency in data, messaging, and all communications to stakeholders Leads the Wall Information Sharing team and is responsible for ensuring that stakeholders have the most up to date information, briefings, etc.

Primary point of contact for wall related information (for OPA, OCA, OCC, USBP, USACE); including coordination with USACE and local field support

Responsible for providing organizational design support to wall program (organizational chart, roles and responsibilities, etc.)

# (b)(6); (b)(7)(C)

#### Communications Support (BPAM)

Supports Communications Lead in all aspects

Provides subject matter expertise regarding strategy for responding to Congress, media, etc.

Drafts responses (briefs, fact sheets, papers, etc.) to internal and external requests from CBP, OFAM, Congress, the media, and other stakeholders (focus on external)

## (b)(6); (b)(7)(C)

#### **Business Operations Lead**

Manages the team of Wall Analysts Leads the coordination with the USACE Operations Cell Leads the coordination with USBP regarding wall requirements Serves as primary point of contract with USBP Leads all analysis aspects of wall program, including data quality and assurance Assists with Wall Program Risk Management Plan Oversees release of all map and GIS products Responsible for all metrics and measures for reporting purposes Leads a team (Baker) responsible for managing geospatial data, to include coordinating the collection of new data, incorporating GPS data from field visits, preparing metrics reports, and generating maps

Leads the coordination with USBP GIS team

Leads the team available for the production of maps and graphics

Coordinates the inclusion of Real Estate and Environmental clearance data within the GIS and document management system

Coordinates interface with Facilities & Infrastructure Tracking Tool (FITT

#### (b)(6); (b)(7)(C)

#### Project Analyst

Assists in the creation of Project Requirement Documents (PRDs) Responsible for tracking all wall projects Responsible for making updates in FITT Supports Lead Analyst

## (b)(6); (b)(7)(C)

#### Acquisition/ADM (BPAM)

Responsible for all aspects of Acquisition Decision Memorandum (ADM) Serves as liaison between Procurement Directorate and BPAM PMO Responsible for the Interagency Acquisition Agreement with USACE Contracting Officer's Representative on the Supply Chain Management Contract (Steel)

#### (b)(6); (b)(7)(C)

#### Finance Management Analyst (BPAM)

Responsible for updating and maintaining the wall related cost spreadsheets and development of relevant Rough Orders of Magnitude (ROMs) Responsible for project Lifecycle Cost Estimates (LCCEs) Responsible for tracking tactical infrastructure funds related to wall

#### (b)(6); (b)(7)(C)

#### Environmental and Real Estate Lead

#### Responsible for:

Determination of environmental planning efforts to be conducted for each wall segment Determination of environmental impacts from individual wall projects and development of appropriate mitigation (in consultation with internal and external stakeholders) Development of procurement schedule and budget for environmental support contracts Coordination with Office of Chief Counsel (OCC) on development and issuance of waiver language and wall segments

Management and oversight of environmental support contracts

Development of environmental due diligence and environmental planning schedule for individual wall projects

Management/oversight of environmental planning surveys and reports required to clear individual wall projects

Close coordination with Real Estate (Jamie Roth and USACE) on schedule for access to land and land acquisition

Coordination with internal and external stakeholders (e.g. federal land managers, state lands, private organizations) regarding known environmental conditions, presence of endangered species/habitat, or cultural resources and the level of environmental planning effort

Coordination with OCC and Federal land managers regarding any planned mitigation on each wall project

Tracking progress of environmental requirements until completion and ensuring schedules are updated and documents are entered into FITT

Coordination with CBP and USACE Project Managers on implementation of BMPs during construction

Oversight of BMP implementation and corrective measures where needed; Provide status reporting on BMP implementation as needed

Providing guidance as needed on remediation issues (if encountered) during construction Obtain permits for access to Federal lands (if not covered by waiver)

# (b)(6); (b)(7)(C)

#### Real Estate Support

Responsible for:

Overall real estate planning, coordination, issue resolution, and quality control Consolidated tracking of progress associated with all real estate acquisition activities, including condemnation

Contributing toward and final review over all real estate related tasker responses Acting as a RE point person for Eric Eldridge (or whomever is assigned as the PMO's Program Manager), point for OCC, and point for the DOJ Land Acquisition Section; Serving as a mirror to Blake Bryant (or whomever is in the position of USACE real estate lead) to develop strategy and to troubleshoot particularly complex RE transaction issues and RE personnel issues;

Running point with HQ-level issues pertaining to other government agencies' land management issues and running point with USIBWC from a RE standpoint Pulling together real estate related decision and progress briefs for CBP/DHS leadership and for delivering the RE components of larger briefs as necessary Educating PMs for individual wall projects on the real estate process Obtaining permits for access to Federal lands (if not covered by waiver)

From:	(b)(6): (b)(7)(C)
To:	(b)(6); (b)(7)(C)
Co	
Cc: Bcc: Subject:	RE: Kalen Work Order

Yes

From: (b)(6); (b)(7)(C) Sent: Thursday, November 30, 2017 1:10:46 AM To: (b)(6); (b)(7)(C) Subject: FW: Kalen Work Order

Before I send the approval below, I wanted to check with you on one last option. (b)(6); (b)(7)(C)

From (b)(6); (b)(7)(C)


Sent: Wednesday, November 29, 2017 3:20 PM

To: (b)(6); (b)(7)(C)

Subject: LMI 1017F00149, WO 07: Wall Replacement and RGV Gates Mid Level SME Support Importance: High

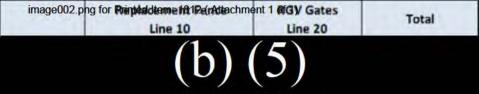
The attached work order is ready for your review and approval. Once you have reviewed, please copy me on the approval. (b) (5)

The POC's are as follows:



#### (b)(6); (b)(7)(C)

Senior Management Analyst RE, Env. & Leasing Division (REEL) Strategic Analysis, Inc. Border Patrol and Air and Marine (BPAM) Program Management Office (PMO) Facilities Management and Engineering Office: (b)(6); (b)(7)(C) Cell: (b)(6); (b)(7)(C)



From:	$(h)(6) \cdot (h)(7)(C)$
То:	(b)(6); (b)(7)(C)
Cc:	
Bcc:	
Subject:	RE: Kalen Work Order
Date: Attachments:	Thu Nov 30 2017 07:02:13 EST image001.png

I vote yes for this. (b)(6); (b)(7)(0

#### (b)(6); (b)(7)(C)

Director, Business Operations Division

Border Patrol & Air and Marine Program Management Office

Facilities Management and Engineering

Office of Facilities and Asset Management

Mobile: (b)(6); (b)(7)(C)

From: (b)(6); (b)(7)(C) Sent: Thursday, November 30, 2017 1:11 AM

To:

(b)(6); (b)(7)(C)

Subject: FW: Kalen Work Order Importance: High

Before I send the approval below, I wanted to check with you on one last option. (b) (5), (b)(6); (b)(7)(C)

From: (b)(6); (b)(7)(C)

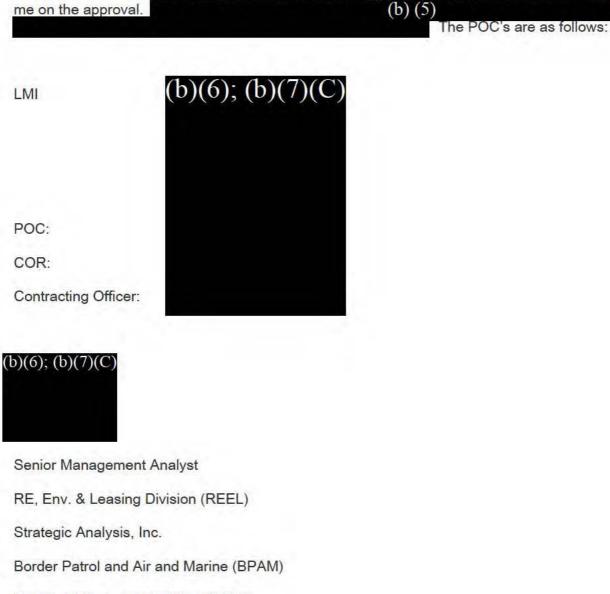
Sent: Wednesday, November 29, 2017 3:20 PM

To: (b)(6); (b)(7)(C)

Subject: LMI 1017F00149, WO 07: Wall Replacement and RGV Gates Mid Level SME Support Importance: High

BW23 FOIA CBP 009507

Page 1915 of 2396



The attached work order is ready for your review and approval. Once you have reviewed, please copy

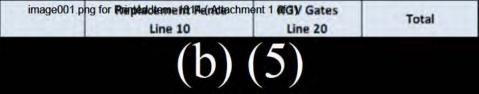
Program Management Office (PMO)

Facilities Management and Engineering

Office: (b)(6); (b)(7)(C)

Cell: (b)(6); (b)(7)(C)

(b)(6); (b)(7)(C)



From: To:	(b)(6); (b)(7)(C)
Cc:	FW: Kalen Work Order
Bcc:	Thu Nov 30 2017 01:10:46 EST
Subject:	image002.png
Date:	LMI Price Proposal WO 07.pdf
Attachments:	WO 07 SOW Mid Level SME Support_Wall Replacement_Gates_LMI.pdf

Before I send the approval below, I wanted to check with you on one last option. (b) (5), (b)(6); (b)(7)(C)

From: (b)(6); (b)(7)(C)

Sent: Wednesday, November 29, 2017 3:20 PM


To: (b)(6); (b)(7)(C)

Subject: LMI 1017F00149, WO 07: Wall Replacement and RGV Gates Mid Level SME Support Importance: High

### (b)(6): (b)(7

The attached work order is ready for your review and approval. Once you have reviewed, please copy me on the approval. (b) (5) The POC's are as follows:

LMI

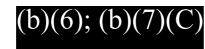


POC:

BW23 FOIA CBP 009510

Page 1920 of 2396

COR:



Contracting Officer:

## (b)(6); (b)(7)(C)

Senior Management Analyst

RE, Env. & Leasing Division (REEL)

Strategic Analysis, Inc.

Border Patrol and Air and Marine (BPAM)

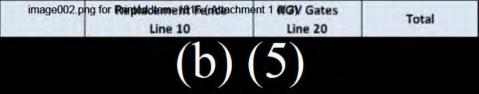
Program Management Office (PMO)

Facilities Management and Engineering


Office: ((b)(6); (b)(7)(C)

Cell: (b)(6); (b)(7)(C)


(b)(6); (b)(7)(C)



LMI Price Proposal WO 07 pdf for Printed Item: 1816 (Attachment 2 of 3)



# (b)(3), (b)(5)



From: To:	(b)(6); (b)(7)(C)
Cc: Bcc: Subject: Date: Attachments:	RE: 8 am prep - read me Wed Nov 29 2017 21:03:55 EST

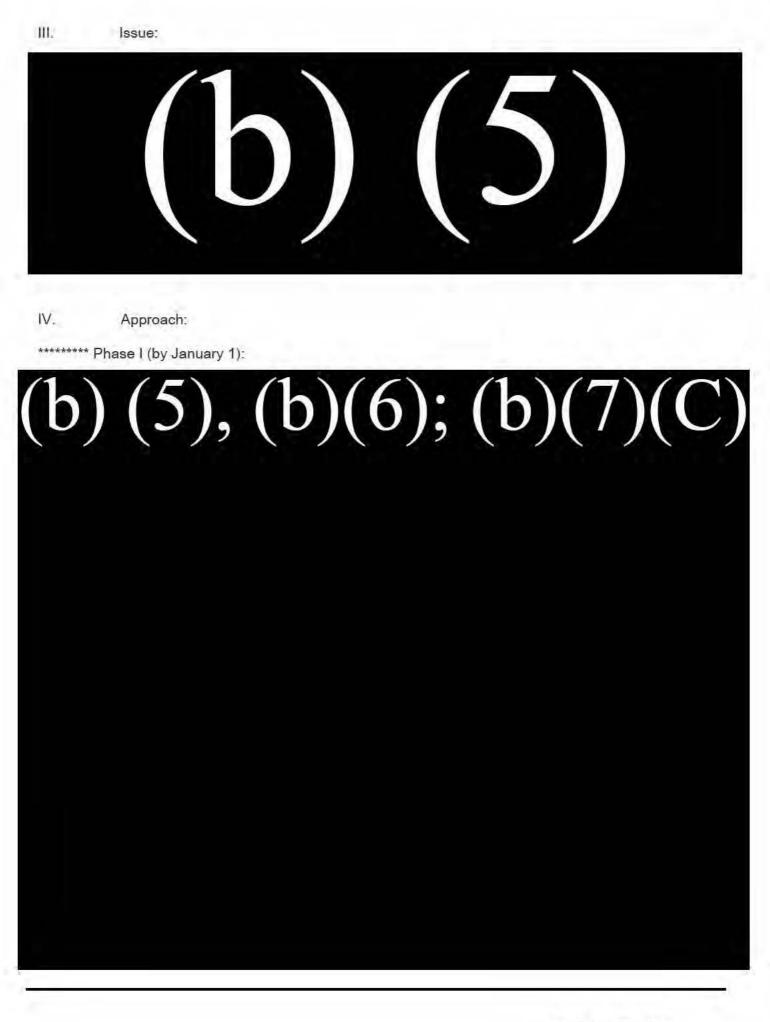
Your are assume. thx

From: (b)(6); (b)(7)(C) Sent: Wednesday, November 29, 2017 8:47:26 PM To: (b)(6); (b)(7)(C) Subject: 8 am prep - read me

Ok here is what I have so far for our 8 am tomorrow with I did NOT create an org chart just yet. Only so many hours in the day and I am going bleary eyed. Please review and let me know of any edits. (If I wasn't sure if someone needed a backfill – like I erred on the side of yes, they do). Also, attached is a very draft RR document – not so much for I was but for us to start thinking through. Also, if we do want to make I erred on the suggest she transition her project to I erred to I erred

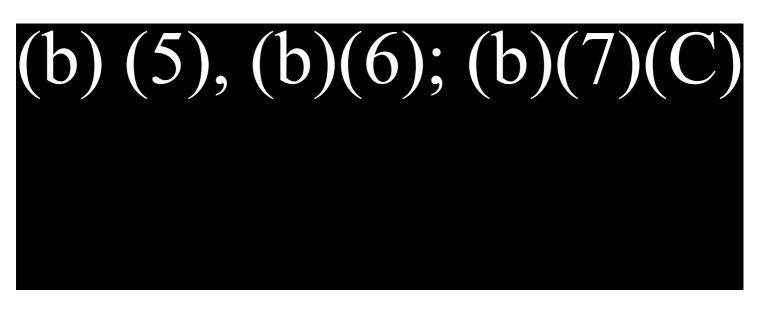
- I. Meeting Purpose:
- \*\*\*\*\*\*\*\*\* Consensus on general framework to move forward with Border Infrastructure PMO (BI PMO).
- \*\*\*\*\*\*\*\*\* Strategize options to backfill positions that will move to BI PMO.
- \*\*\*\*\*\*\*\*\* Decision on when this will happen
- \*\*\*\*\*\*\*\* Agreed upon phased approach
- II. Guiding Principle:

\*\*\*\*\*\*\*\* Need to create a BI PMO that supports the Executive Order while not creating gaps within the BPAM PMO.




BW23 FOIA CBP 009517

Page 1930 of 2396



V. Next Steps



#### (b)(6); (b)(7)(C)

Director, Business Operations Division

Border Patrol & Air and Marine Program Management Office

Facilities Management and Engineering

Office of Facilities and Asset Management

Mobile:(b)(6); (b)(7)(C)

From:	(b)(6); (b)(7)(C)
To:	
Cc:	
Bcc:	
Subject: Date: Attachments:	Order request from climbers (b) (7)(E) Wed Nov 29 2017 17:18:18 EST image001.jpg

(b) (5), (b) (7)(E) run it by you. Thoughts? so before I ok the order I wanted to

#### (b)(6); (b)(7)(C)

**BPAM Project Manager** 

LMI Contractor

(b)(6); (b)(7)(C)

#### image001.jpg for Printed Item: 1823 (Attachment 1 of 1)



From:	(b)(6); (b)(7)(C)
То:	
Cc:	
Bcc:	
Subject: Date: Attachments	RE: EAC Kolbe inquiry Wed Nov 29 2017 16:59:03 EST

They need to communicate better because neither I nor (From USACE), knew the info until (00:000) sent it and neither of us knows if there is reason to believe anything will change.

#### (b)(6); (b)(7)(C)

**BPAM Project Manager** 

LMI Contractor

(b)(6); (b)(7)(C)

To:	(b)(6); (b)(7)(C)	
Cc:	(0)(0), (0)(7)(C)	
	(b)(6); (b)(7)(C)	

We are still pursuing the dual track

#### From: (b)(6); (b)(7)(C)

Sent: Wednesday, November 29, 2017 4:46:41 PM b (6):

To: Cc:

Cc:

Subject: RE: EAC Kolbe inquiry

(b)(6); (b)(7)(C)	going back and looking at the	information from USACE,	it is missing a critical piece:
based on the fee	d back they got from the NON-I	BIDDERS,	(b) (5)

(b)(6); (b)(7)(C) **BPAM Project Manager** LMI Contractor (b)(6); (b)(7)(C)

-----Original Message-From: (b)(6); (b)(7)(C Sent: Wednesday, November 29, 2017 7:08 AM (b)(6); (b)(7)(C) To:

Subject: FW: EAC Kolbe inquiry

(b)(6); (b)(7)(C) - (This email will require reading - don't skim please). Can you take a look at this attachment? It is in response to EAC Kolbe's questions re: SDC.

(b)(6); (b)(7)(C)

It is A LOT of information.

(b)(5)

# (b) (5), (b)(6); (b)(7)(C); (b)(7)(E)

(b)(6); (b)(7)(C)

Director, Business Operations Division Border Patrol & Air and Marine Program Management Office Facilities Management and Engineering Office of Facilities and Asset Management Mobile: (b)(6); (b)(7)(C)

-----Original Message--From:

(b)(6)

Sent: Tuesday, I To:	November 28, 2017 6:47 PM (b)(6); (b)(7)(C)	(b) (6)
Cc: Subject: RE: EA	(b)(6); (b)(7)(C)	) (6) (b) (6)
12 mile SDC sch at the bottom of	C @@@@Q&A doc is attached for yo nedules that BPAM provided up yo this document. I have indicated v rs so if you have any follow up qu	our review. Please note that I do not have the 2 and our chain of command, so please insert your schedule where in large red font. Also, I am going to be offline uestions, please text me at (b) (6) Thanks~
Original Mes From: Sent: Tuesday, I To: Cc:	(b)(6); (b)(7)(C) November 28, 2017 1:45 PM (b)	) (6) (b) (6)

Subject: [EXTERNAL] RE: EAC Kolbe inquiry

Thank you sir. We will be held to the suspense, so much appreciated.

#### (b)(6); (b)(7)(C)

Director, Business Operations Division

Border Patrol & Air and Marine Program Management Office Facilities Management and Engineering Office of Facilities and Asset Management

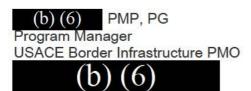
Mobile:(b)(6); (b)(7)(C)

rom:	(b)	(6)		
Sent: Tuesda	ay, November 28, 2017 2:44 PM			
o:	(b)(6); (b)(7)(C)			
c:		b) $(\overline{6})$		
	(b)(6); (b)(7)(C)		(b) (6)	

Subject: RE: EAC Kolbe inquiry

Glad to help. we are hoping to incorporate some new information being garnered today, but will provide the most complete response we can in any event to meet the suspense. We'll advise.

V/r

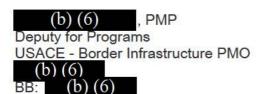


NOTICE: Do not release under the Freedom of Information Act, 5 U.S.C. § 552 (FOIA). This message

[or document] contains personal and confidential information for the intended recipients and contains pre-decisional advice or information which is protected from disclosure under FOIA. Do not copy or release without prior authorization from the originator. Any review or distribution without consent is strictly prohibited. If you have received this information in error, please notify the sender immediately.

Original N	Vlessage		
From:	(b)(6); (b)(7)(C)		
	ay, November 28, 2017 11:52 Al		
To		(b) (6)	
Cc:		(b) (6)	(0X0); (0
Subject: [EX	TERNAL] RE: EAC Kolbe inquiry	У	
Thank you	(b) (6) - much appre	eciated.	
Border Patro	iness Operations Division I & Air and Marine Program Mar ilities and Asset Management	nagement Office	Facilities Management and Engineering
Original N	Vlessage		
From:		(b) (6)	
Sent: Tuesda To	ay, November 28, 2017 11:43 Al	(b) (6)	2 2
10		(0)(0)	
Cc:	(b)(6); (b)(7)(C)		(b) (6)
Subject: FW:	EAC Kolbe inquiry		
(b) (6) ,			
Can you plea	ase draft a response to these? N	Need today	
Thank you,			

(b) (6)



NOTICE: Do not release under the Freedom of Information Act, 5 U.S.C. § 552 (FOIA). This message [or document] contains personal and confidential information for the intended recipients and contains pre-decisional advice or information which is protected from disclosure under FOIA. Do not copy or release without prior authorization from the originator. Any review or distribution without consent is strictly prohibited. If you have received this information in error, please notify the sender immediately.

-----Original Message-----

From:	(b)(6); (b)(7)(C)	
Sent: Tuesday,	lovember 28, 2017 10:32 AM	
To:	(b) (6)	
Subject: [EXTE	NAL] EAC Kolbe inquiry	
	acment Drainet (14 miles): N/A taday Last work L requested	

San Diego Replacement Project (14 miles): N/A today Last week, I requested follow-up with the Corps of Engineers to provide additional feedback and understanding of the specific issues related to the inability to award this work, (b) (5)

should be summarized asap (today or tomorrow), to provide to C1/C2 & DHS leadership.

#### (b)(6); (b)(7)(C)

Director, Business Operations Division

Border Patrol & Air and Marine Program Management Office

Facilities Management and Engineering

Office of Facilities and Asset Management

Mobile (b)(6); (b)(7)(C)

BW23 FOIA CBP 009525

All of the above

From:	$(1)(6) \cdot (1)(7)(0)$
То:	(b)(6); (b)(7)(C)
Cc:	
Bcc:	
Subject: Date:	RE: Daily Wall Update (UNCLASSIFIED) Wed Nov 29 2017 14:31:07 EST
Attachments:	

thx

# (b)(6); (b)(7)(C)

### From: (b)(6); (b)(7)(C)

Sent: Wednesd	ay, November 29, 2017 1:58 PM (b)(6); (b)(7)(6	2)		
Cc:	(b)(6); (b)(7)(C)		(b) (6)	
	4	(b)(6); (b)(7	7)(C)	

Subject: RE: Daily Wall Update (UNCLASSIFIED)

Will do!

Best Regards,

(b)(6); (b)(7)(C), MBA, PMP

Program Manager, Energy Initiatives

Border Patrol & Air and Marine Program Management Office (BPAM PMO)

Facilities Management and Engineering

24000 Avila Road Suite 5020

Laguna Niguel, CA 92677

Office (b)(6); (b)(7)(C)

BB: (b)(6); (b)(7)(C)

#### (b)(6); (b)(7)(C)

Excel as a trusted strategic partner enhancing Border Patrol's proud legacy

From: (b)(6); (b)(7)( Sent: Wednesday, Nover	C)			
To:	(b)(6); (b)(7)	(C)		
Cc:	(b)(6); (b)(7)(C)	;	(b) (6)	
	1	(b)(6); (b)(7)	)(C)	
Subject: RE: Daily Wall U	Jpdate (UNCLASSIFIED)			
Thanks, Let us know	v as you have any updates and	we'll include in the d	aily.	
From: (b)(6); (b)(7)(C) Sent: Wednesday, Nover	nber 29, 2017 1:25:29 PM			
	(b); (b)(7)(C)	(b) (6)		
Subject: FW: Daily Wall U	(b)(6); (b)(7)(C)			
(b)(6); (b)(7)(C)				

For (b)(7)(E) Wall:

#### Bonds:

- Submitted by DB KTR to USACE on 11/17
- 11/24 bonds submitted to OCC for review still at OCC CAO today, 11/29

- Options 3 and 4 are undergoing cost analysis prior to award - (b)(6) has rallied support from Fort Worth District Office

- Goal is NTP and all options awarded by Friday, 12/1

Best Regards,

#### (b)(6); (b)(7)(C) MBA, PMP

Program Manager, Energy Initiatives

Border Patrol & Air and Marine Program Management Office (BPAM PMO) Facilities Management and Engineering 24000 Avila Road Suite 5020 Laguna Niguel, CA 92677

 $O_{\text{ffice:}}(b)(6); (b)(7)(C)$ BB: (b)(6); (b)(7)(C) (b)(6); (b)(7)(C)

Excel as a trusted strategic partner enhancing Border Patrol's proud legacy

rom	(b) (6)	
ent: Wednesday, N	ovember 29, 2017 9:31 AM	
o: (b	b)(6); (b)(7)(C)	
Cc:	(b) (6)	

Subject: RE: Daily Wall Update (UNCLASSIFIED)

#### (b)(6); (b)(7)(C)

We have not awarded any of the option yet. We are working on a technical/cost analysis of the proposed prices for the former options 3 and 4. Since they are related to the options we are waiting to award together.

#### (b)(6)

Contracting Officer Fort Worth District Directorate of Contracting

Building Strong U.S. Army Corps of Engineers (b) (6)

Visit our Interactive Customer Evaluation (ICE) Website at http://ice.disa.mil/index.cfm? fa=card&s=856&sp=110785&dep=\*DoD

From: (b)	(6); (b)(7)(C)	
Sent: Wednesday, Novemb		
To:	(b) (6)	
Cc	(b) (6)	

Have any options been awarded (the other options outside of 3 and 4)?

Best Regards,

#### (b)(6); (b)(7)(C)MBA, PMP

Program Manager, Energy Initiatives

Border Patrol & Air and Marine Program Management Office (BPAM PMO) Facilities Management and Engineering 24000 Avila Road Suite 5020 Laguna Niguel, CA 92677

Office: (b)(6); (b)(7)(C) BB: (b)(6); (b)(7)(C) (b)(6); (b)(7)(C)

Excel as a trusted strategic partner enhancing Border Patrol's proud legacy

Original Message		
From:	(b) (6)	
Sent: Wednesday, Novembe	er 29, 2017 9:21 AM	
To:	(b) (6)	
Cc	(b) (6)	
Subject: RE: Daily Wall Upda	ate (UNCLASSIFIED)	
CLASSIFICATION: UNCLAS	SIFIED	

I am still working on option 3 and 4 cost analysis.

-----Original Message-----

From:	(b)(6); (b)(7)(C)	
Sent: Wednes	day, November 29, 2017 9:14 AM	
To: Cc:	(b) (	6)
	(b) (6)	(b)(6); (b)(7)(C)

Subject: [EXTERNAL] FW: Daily Wall Update

#### Hi (b) (6)

Have the options for Wall been awarded and if not, do you have a feeling on when this might be complete? I am being asked this same question (please see below) from my Program Team.

Thank you!

Best Regards,

(b)(6); (b)(7)(C), MBA, PMP

Program Manager, Energy Initiatives

Border Patrol & Air and Marine Program Management Office (BPAM PMO)

Facilities Management and Engineering

24000 Avila Road Suite 5020

Laguna Niguel, CA 92677

Office: (b)(6); (b)(7)(C)

BB: (b)(6); (b)(7)(C)<sup>(b)</sup>

(b)(6); (b)(7)(C)

Excel as a trusted strategic partner enhancing Border Patrol's proud legacy

From: (b)(6); (b)(7)(C) Sent: Wednesday, November 29, 2017 9:10 AM

To: (b)(6); (b)(7)(C) Subject: RE: Daily Wall Update

Gates: continuing on completing RE.

#### (b)(6); (b)(7)(C)

**BPAM Project Manager** 

LMI Contractor

#### (b)(6); (b)(7)(C)

From: (b)(6); (b)(7) Sent: Wednesday, Nov	(C) ember 29, 2017 12:09 PM	
To:	(b)(6); (b)(7)(C)	
Cc: Subject: Daily Wall Upo	(b)(6); (b)(7)(C)	

Hey guys - do you have any updates for the daily wall update? The below is what I have below.

- do you have dates for SSEB for your project?

- have all options been awarded? If so do you have dates of award?

- anything for Gates?

• anything other than the RGV<sup>(b)(0)</sup>; (b)(7)(C)</sup> updates?

All else look good?

Programmatic updates:

USACE FOIA Release: N/A today

Media interest/inquiries:

N/A today

Congressional interest/inquiries:


- N/A today

#### FY 2017 Replacement Projects

- El Centro Replacement Project Miles)- N/A today
- El Paso VF Replacement Project (<sup>Marende</sup> Miles) N/A today
- El Paso PF Replacement Projec Miles) N/A today
- San Diego Replacement Project (14 Miles) N/A today
- Gates N/A today

#### FY 2018 Border Wall Projects

- Green light has been received for \$3.5M
- Tracking the following dates



-	RGV <sup>(b) (7)(E)</sup> miles in (b) (7)(E) Station AOR): N/A today
-	RGV miles in (b) (7)(E) Station AOR): Targeting RGV- (b) (7)(E) on 06 & 07 Dec 2017
-	RGV miles in (b) (7)(E) Station AOR): N/A today
-	RGV miles in (b) (7)(E) Station AORs): N/A today
-	RGV miles in (b) (7)(E) AOR):(b) (7)(E) scheduled for 05 Dec 2017

Border Wall Prototype T&E

- Project is on track as of COB 11/28/2017
- Teams conducted test protocol training to baseline expectations of test team and operators

Planned activities for today are orientation at (b) (7)(E) and prototype site, (b) (7)(E)

#### (b)(6); (b)(7)(C)

Financial Management Analyst, Business Operations Division

Border Patrol Facilities & Air and Marine Program Management Office (BPAM PMO)

Facilities Management & Engineering

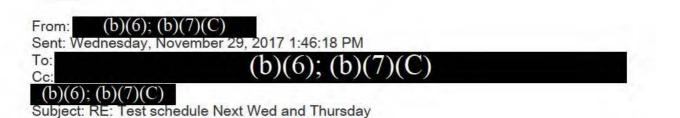
#### BB: (b)(6); (b)(7)(C)

#### (b)(6); (b)(7)(C)

CLASSIFICATION: UNCLASSIFIED

From:	$(h)(6) \cdot (h)(7)(C)$
To:	(b)(6); (b)(7)(C)
Cc:	
Bcc: Subject:	FW: Test schedule Next Wed and Thursday
Date:	Wed Nov 29 2017 13:54:18 EST
Attachments:	MnP_TestExecutionSchedule_20171129.xlsx

Pls print



See attached.

	ovember 29, 2017 8:24 AM	
To: Cc:	(b)(6); (b)(7)(C)	
	(b)(6); (b)(7)(C)	

I am updating the schedule and will send out shortly.

From: (b)(6); (b)	<b>)(7)(C)</b> ay, November 29, 2017 8:06 AM		
To:	(b)(6); (b)(7)(C)	(b) (6)	
Cc:	(b)(6); (b)(7)(6	C)	

(b)(6); (b)(7)(C): I need your help. It looks like we will have EAC Kolbe, AC Calvo and possibly AC Borkowski visiting on December 7 to observe the T&E. I know that we plan to have scaling going on at the prototypes themselves, but I don't have the specific schedule on (b)(7)(E) testing. Can I get that sent to me?

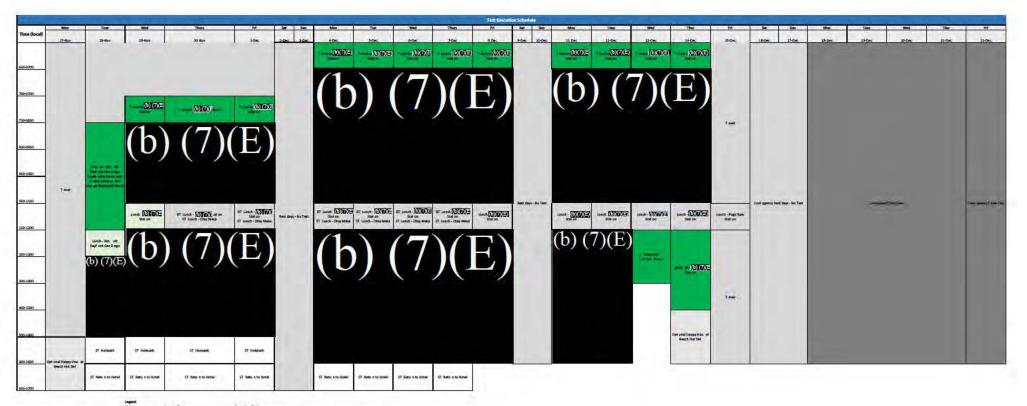
Thanks

(b)(6); (b)(7)(C)

**BPAM Project Manager** 

LMI Contractor

(b)(6); (b)(7)(C)



aned Schedule of Event 3/23/2019 Text Data to for Data Inf



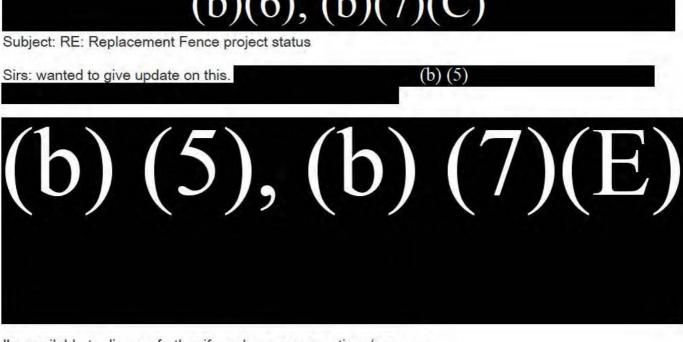
BW23 FOIA CBP 009536

Page 2012 of 2396

From:	$(h)(6) \cdot (h)(7)(0)$
To:	(b)(6); (b)(7)(C)
Cc:	
Bcc: Subject: Date: Attachments:	RE: Replacement project status Wed Nov 29 2017 13:06:22 EST
Thx	
(b)(6); (b)(7	7)(C)
Original Me	essage
Sent: Wedness To:	essage (b)(7)(C) day, November 29, 2017 12:26 PM (b)(6); (b)(7)(C)

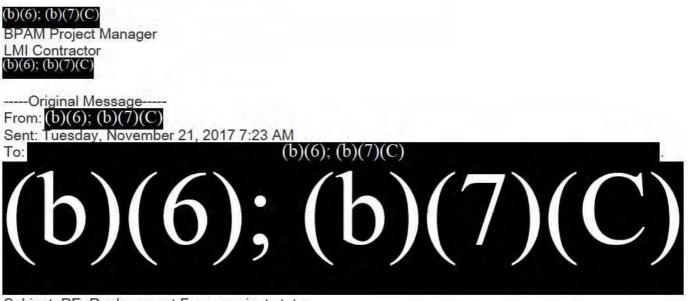
BW23 FOIA CBP 009537

Page 2089 of 2396




I'm available to discuss further if you have any questions/concerns.

Thanks



Subject: RE: Replacement Fence project status

Sirs: here is a summary of our action plan for the replacement project



Let me know if you have any questiins6

BW23 FOIA CBP 009538

Page 2090 of 2396

From: (b)(6); (b)(7)(C) Sent: Monday, November 2	0 2017 6-59-07 DM
To:	(b)(6); (b)(7)(C)
Cc:	(b)(6); (b)(7)(C)
Subject: RE: Replacement	Fence project status
Thanks the second	
(b)(6); (b)(7)(C)	
Division Chief San Diego Sector	
U.S. Border Patrol	
Office: (b)(6); (b)(7)(C)   Mob	ile: (b)(6); (b)(7)(C)
Original Message From:(b)(6); (b)(7)(C)	
Sent: Monday, November 2	
To:	(b)(6); (b)(7)(C) (b)(6); (b)(7)(C)
Cc:	(b)(6); (b)(7)(C)
(b)(	6); (b) $(7)(C)$
Subject: RE: Replacement	Fence project status
Sirs: I should have update	for you by COB today.
Thanks	
From: (b)(6); (b)(7)(C)	
Sent: Friday, November 17	
To: Cc:	(b)(6); (b)(7)(C)
	(b)(6); (b)(7)(C)
Subject: RE: Replacement	Fence project status
(b)(5: (b)( 2	
Your professional estimation	on of the delay? (b) (5)
(b)(6); (b)(7)(C)	
Division Chief San Diego Sector	
U.S. Border Patrol	
Office: (b)(6); (b)(7)(C)   Mob	(0)(0), (0)(7)(C)
Original Message From:(b)(6);(b)(7)(C)	
Sent: Friday, November 17	
To:	(b)(6); (b)(7)(C)

BW23 FOIA CBP 009539

Page 2091 of 2396



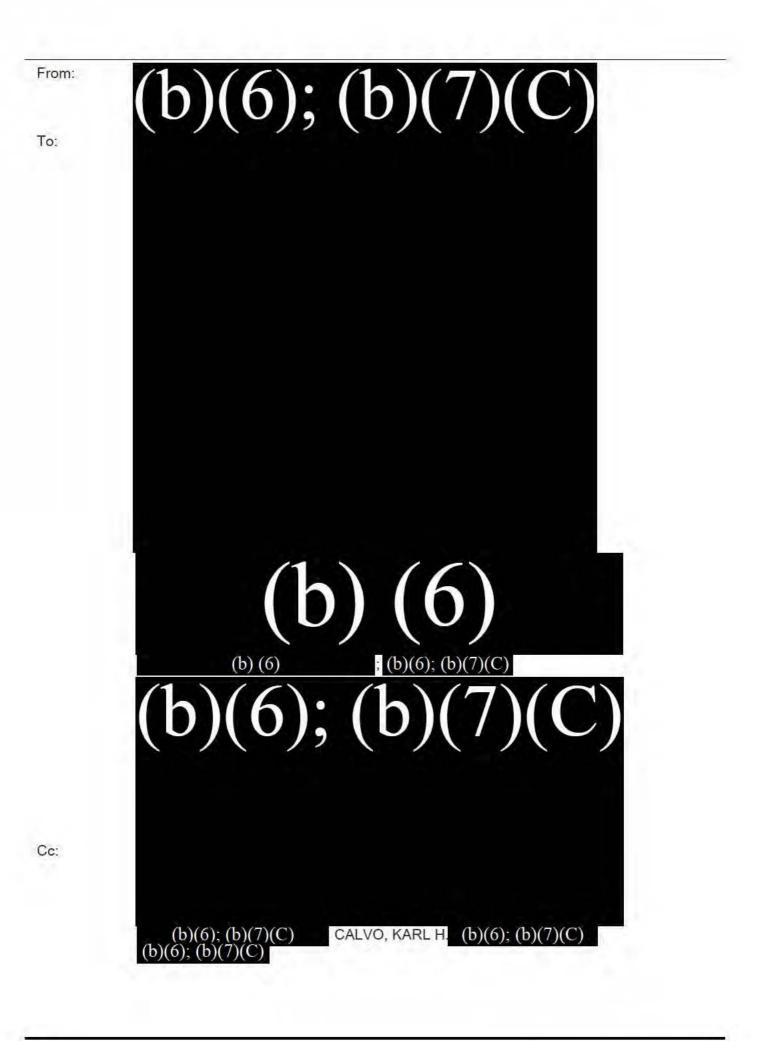
Subject: Replacement Fence project statusr

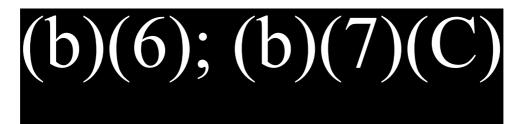
Sirs: I just found out this morning that the 4 bidders for the replacement project all "No bid". The (b)(5)immediate impact is the project will be delayed. Your input on higher priority areas would be welcome.

(b)(5)

I know there are a lot of questions but i don't have any more details now and am about to fly back east. I will share details as it is developed.

Thanks



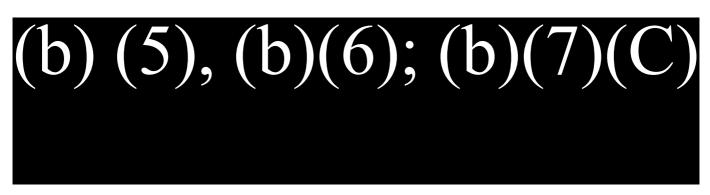


Bcc: Subject: Date: Attachments:

RE: RGV Gates Weekly Update Tue Nov 28 2017 15:00:31 EST

Meeting Minutes 11-28

Design:



Real Estate:

confirmed the initial gates will be from as previously discussed

Meeting Thursday to discuss meeting with Cameron County regarding public roads

Comms

Meeting on Thursday to discuss outreach strategy for the 3 packages

ACTIONS:

1. (b)(6); (b)(7)(C) to review schedule to ID if predecessors need to be updated for A/E

on visit

- 2. (b)(6); (b)(7)(C)
- 3. USACE to review bandwidth of PM

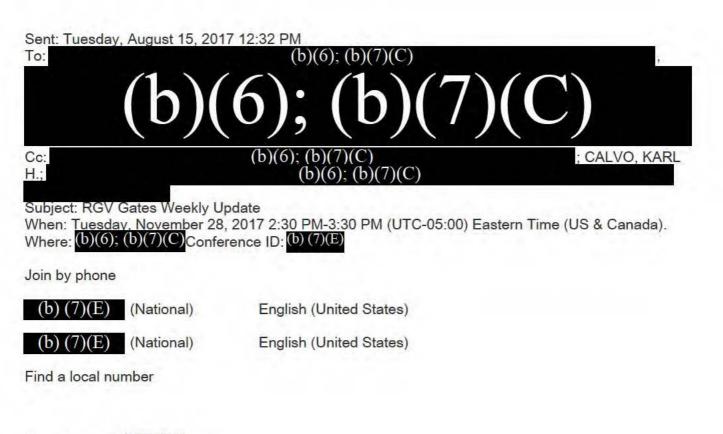
#### (b)(6); (b)(7)(C)

**BPAM Project Manager** 

LMI Contractor

#### (b)(6); (b)(7)(C)

-----Original Appointment-----From: (b)(6); (b)(7)(C)



Conference ID: (b) (7)(E)

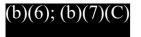
From:

To:

(b)(6); (b)(7)(C)

Cc: Bcc: Subject: RE: [EXTERNAL] RE: Cig Ops Date: Tue Nov 28 2017 13:17:04 EST Attachments:

 $Copy - \frac{(b)(6); (b)(7)(C)}{-join us us tonite}$ 



From:	(b)(6); (b)(7)(C)	
Sent: Tuesda	ay, November 28, 2017 12:38 PM	
To:	(b)(6); (b)(7)(C)	
Subject: Re:	[EXTERNAL] RE: Cig Ops	

About to meet the new RGV TI AChief. I'll call you after that

Sent from my iPhone-please excuse my typos, misspellings, etc

On Nov 28, 2017, at 11:31 AM, wrote:

(b)(6); (b)(7)(C)

Are you avail to talk

From: (b)(6); (b)(7)(C) Sent: Tuesday, November 28, 2017 12:26:18 PM To: (b)(6); (b)(7)(C) Subject: Cig Ops

Hope you have a crappy time with tonight-tell him my feelings were hurt I wasn't invited :)

Also-did you see the T&E assessment outline I sent you yesterday morning?

Sent from my iPhone-please excuse my typos, misspellings, etc

From:	$(h)(6) \cdot (h)(7)(C)$
То:	(b)(6); (b)(7)(C)
Cc: Bcc:	
Subject: Date:	FW: Wall Prototype Decision Support Matrix for input to Design Standard Tue Nov 28 2017 13:14:26 EST
Attachments:	Color_Prototype_Wall_Evaluation_Groups.pdf Color_Prototype_Wall_Evaluation_Groups.xlsx

# (b)(6); (b)(7)(C)

-----Original Message----

From: (b)(6); (b)(7)(C) Sent: Tuesday, November 28, 2017 11:36 AM

(b)(6); (b)(7)(C)

(b)(6); (b)(7)(C)

Subject: FW: Wall Prototype Decision Support Matrix for input to Design Standard

Don't know if this helps but it shows how the different areas are being evaluated.

#### (b)(6); (b)(7)(C)

To

Cc:

BPAM Project Manager LMI Contractor (b)(6); (b)(7)(C)

#### -----Original Message-----

From:	(b)(6)	
Sent: Tuesday, October	31, 2017 5:46 PM	
To:	(b)(6); (b)(7)(C)	
Cc:	(b) (6)	

Subject: Wall Prototype Decision Support Matrix for input to Design Standard

All,

Proposed Decision Support Matrix populated with collection strategies for your comment and use.

Next steps:

(b) (5)

BW23 FOIA CBP 009546

Page 2160 of 2396

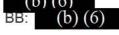


Let me know if we should discuss.

Thank you (b) (b) for pulling this together!

(b) (6)

(b) (6) , PMP Deputy for Programs USACE - Border Infrastructure PMO (b) (6)



NOTICE: Do not release under the Freedom of Information Act, 5 U.S.C. § 552 (FOIA). This message [or document] contains personal and confidential information for the intended recipients and contains pre-decisional advice or information which is protected from disclosure under FOIA. Do not copy or release without prior authorization from the originator. Any review or distribution without consent is strictly prohibited. If you have received this information in error, please notify the sender immediately.

PROTOTYPE WALL EVALUATION GROUPS  $(\mathbf{D})$ D)LEGEND FEEDBACK LF - Leadership UF - User MF - Maintainer **TESTING & EVALUATION** TE AS - Aesthetics TE CR - Constructability Review TE DR - Design Review (b) (7)(E) ENGINEERING EXPERTISE EX CR - Constructability Review EX DR - Design Review OTHER



BW23 FOIA CBP 009548

Page 2163 of 2396

#### PROTOTYPE WALL EVALUATION GROUPS



#### LEGEND

FEEDBACK

UF - User

MF - Maintainer TESTING & EVALUATION

TE AS - Aesthetics TE CR - Constructability Review TE DR - Design Review

(b) (7)(E)

ENGINEERING EXPERTISE EX CR - Constructability Review EX DR - Design Review



Page 2165 of 2396

From:	(b)(6); (b)(7)(C)
To:	
Cc:	
Bcc:	
Subject: Date:	RE: PAG Border Wall Prototypes: TEST AND EVALUATION Tue Nov 28 2017 09:36:25 EST
Attachments:	image001.jpg
	image002.jpg
	image003.jpg
	image004.jpg image005.jpg
	image006.jpg
	PAG Border Wall Prototypes Test and Evaluation PAG - BPAM edits - OCA edits and
OCC edits - B	PAM edits v.2.1.doc

I made a few changes or clarifications but in general I agree with OCC's comments and revisions.

(b)(5)

(b)(6); (b)(7)(C)

**BPAM Project Manager** 

LMI Contractor

(b)(6); (b)(7)(C)

From: (b)(6); (b)(7)(C)Sent: Tuesday, November 28, 2017 8:50 AM

(b)(6); (b)(7)(C)

Cc: (b)(6); (b)(7)(C)

Subject: FW: PAG Border Wall Prototypes: TEST AND EVALUATION Importance: High

Hi

To:

(b) (5)

Let me know if you want to hop on a call to discuss further.

Thanks,

(6)(6): (6

(b)(6); (b)(7)(C)	
(b)(b); (b)(7)(C)	
	(b)(6); (b)(7)(C)

All-

Attached are OCC's comments.

Thanks-

(b)(6); (b)(7)(C)

Senior Attorney

Office of Assistant Chief Counsel, Indianapolis

Customs and Border Protection

### ph. (b)(6); (b)(7)(C)


## (b)(6); (b)(7)(C)

This communication might contain communications between attorney and client, communications that are part of the agency deliberative process, or attorney-work product, all of which are privileged and not subject to disclosure outside the agency or to the public. Please consult with the Office of Assistant Chief Counsel-Indianapolis, U.S. Customs and Border Protection before disclosing any information contained in this email.

From: (b)(6); (b)(7)(C) Sent: Wednesday, November 22, 2017 4:31 PM To: (b)(6); (b)(7)(C)	
Cc: (b)(6); (b)(7)(C)	
Subject: RE: PAG Border Wall Prototypes: TEST AND EVALUATION	
Thank you Sir. Next at bat, OCC.	
From: (b)(6); (b)(7)(C) Sent: Wednesday, November 22, 2017 4:29:33 PM To: (b)(6); (b)(7)(C) Cc: (b)(6); (b)(7)(C) Subject: RE: PAG Border Wall Prototypes: TEST AND EVALUATION	
Looks good. IPL clears. Happy Thanksgiving.	

ſ	Ŋ	(	)	k	(	ŝ

From:	(	b	)(	6	); (	$(\mathbf{b})$	)(7	)(C)	



Subject: RE: PAG Border Wall Prototypes: TEST AND EVALUATION


OCA edits coming shortly.

	vember 22, 2017 2:35 PM	
To:	(b)(6); (b)(7)(C)	
Cc:	(b)(6); (b)(7)(C)	

BW23 FOIA CBP 009553

Page 2188 of 2396

In that case, let's wait for OCA and IPL, thoughts?



I don't like cutting in line, but if you resend the latest version I can take alook. Likely early next week. With the understanding, of course, that if other offices make subsequent changes we will need to take another look.

Thanks-

### (b)(6); (b)(7)(C)

Senior Attorney

Office of Assistant Chief Counsel, Indianapolis

**Customs and Border Protection** 

### ph. (b)(6); (b)(7)(C)

### (b)(6); (b)(7)(C)

This communication might contain communications between attorney and client, communications that are part of the agency deliberative process, or attorney-work product, all of which are privileged and not subject to disclosure outside the agency or to the public. Please consult with the Office of Assistant Chief Counsel-Indianapolis, U.S. Customs and Border Protection before disclosing any information contained in this email.

From: (b)(6); (b)(7) Sent: Wednesday, N To:	lovember 22, 2017 2:31 PM (b)(6); (b)(7)(C)	
Cc:	(b)(6); (b)(7)(C)	
Subject: RE: PAG B	order Wall Prototypes: TEST AND EVALUATION	

That is correct. In the interest of time can OCC jump on the current version in my most recent email?

### From: (b)(6); (b)(7)(C)

Sent: Wednesday, November 22, 2017 2:28:23 PM

 To:
 (b)(6); (b)(7)(C)

 Cc:
 (b)(6); (b)(7)(C)

Subject: RE: PAG Border Wall Prototypes: TEST AND EVALUATION

Thank you With T&E starting Monday, any chance we can target wrapping up the PAG early next week? Looks like OCA, IPL and OCC still need to review.

### (b)(6); (b)(7)(C)

Director, Business Operations Division

Border Patrol & Air and Marine Program Management Office

Facilities Management and Engineering

Office of Facilities and Asset Management

Mobile:(b)(6); (b)(7)(C)

From: (b)(6); (b)(7)(C). Sent: Wednesday, November 22, 2017 2:21 PM To: (b)(6); (b)(7)(C)

(b)(6); (b)(7)(C)

Cc:

# (b)(6); (b)(7)(C)

Subject: RE: PAG Border Wall Prototypes: TEST AND EVALUATION

Is pending OCA review, check my latest email on the coord.

From: (b)(6); (b)(7)(C November 22, 2017 1:04:00 PM Sent: Wednesday, (b)(6); (b)(7)(C)To: (b)(6); (b)(7)(C)Cc: Subject: RE: PAG Border Wall Prototypes: TEST AND EVALUATION Hi all -- do we have a final copy of the T&E PAG? (b)(6); (b)(7)(C) Director, Business Operations Division Border Patrol & Air and Marine Program Management Office Facilities Management and Engineering Office of Facilities and Asset Management Mobile: (b)(6); (b)(7)(C) From: (b)(6); (b)(7)(C November 15, 2017 12:40 PM Sent: Wednesday, To: (b)(6); (b)(7)(C)

Cc:

(b)(6); (b)(7)(C)

Subject: RE: PAG Border Wall Prototypes: TEST AND EVALUATION

We'll make this available to others after the 4 offices included here have the opportunity to review.

OCA you can review the attached version.

### VR

### (6)(6): (6)

### (b)(6); (b)(7)(C)

Southwest Border Branch Chief

**Customs and Border Protection** 

Office of Public Affairs - Media Division

V

Office: (b)(6); (b)(7)(C)

Mobile: (b)(6); (b)(7)(C)

Email: (b)(6); (b)(7)(C)

Sent: Wednesday, No To:	vember 15, 2017 12:04 PM (b)(6); (b)(7)(C)	
Cc:	(b)(6); (b)(7)(C)	
Subject: RE: PAG Boi Importance: High	der Wall Prototypes: TEST AND EVALUATION	



Attached is a clean version with our edits to the PAG.

# (b) (5), (b)(6); (b)(7)(C)

BW23 FOIA CBP 009557

Page 2192 of 2396

(b) (5)	
Will USBP and/or Sector review this language as well?	
Please let us know if we need to discuss further.	
Thanks,	
From: (b)(6); (b)(7)(C) Sent: Tuesday, November 14, 2017 3:52 PM To: (b)(6); (b)(7)(C)	
Cc: (b)(6); (b)(7)(C) Subject: RE: PAG Border Wall Prototypes: TEST AND EVALUATION	L
Thanks, We will get our comments/edit to you first thing tomorrow morning.	
From: (b)(6); (b)(7)(C) Sent: Tuesday, November 14, 2017 1:41 PM To: (b)(6); (b)(7)(C)	
Cc: (b)(6); (b)(7)(C) Subject: PAG Border Wall Prototypes: TEST AND EVALUATION	L

Good afternoon folks,

Here's the latest draft for the T&E PAG. As in previous occasions I would like for you respective offices

BW23 FOIA CBP 009558

Page 2193 of 2396

to review and provide edits/comments.

The proposed sequence as follows.

OFAM

OCA

IPL

OCC

Please use this message chain to maintain, we would like to have this portion of the review complete by COB Thursday. Thank you in advance.

VR

### (b)(6); (b)(7)(C)

Southwest Border Branch Chief


**Customs and Border Protection** 

Office of Public Affairs - Media Division

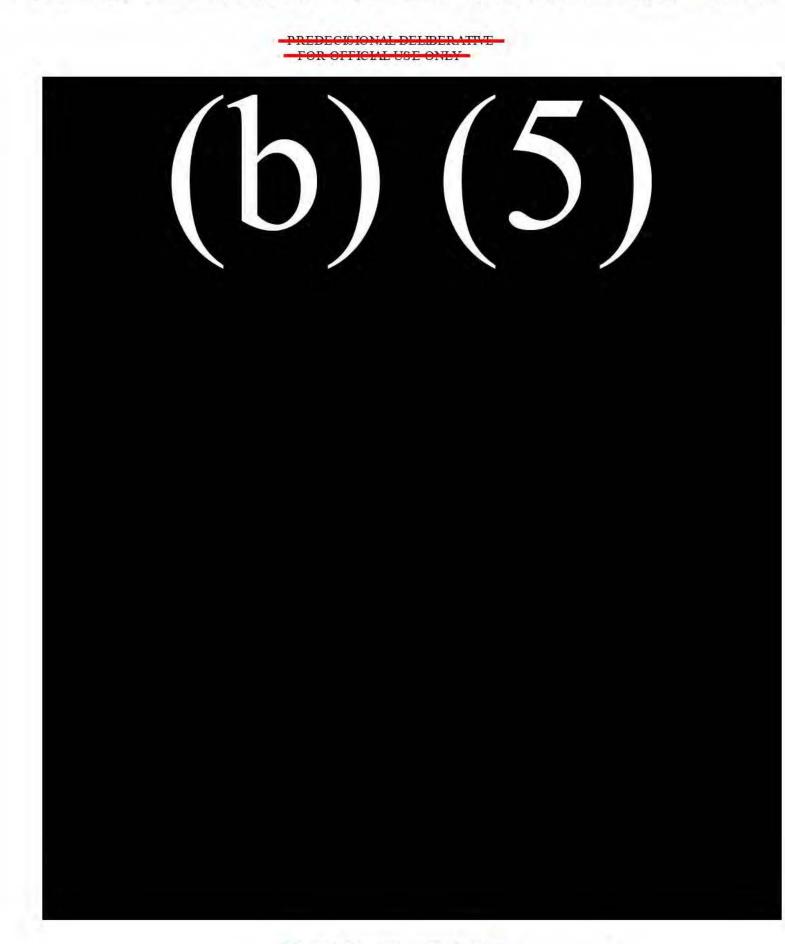
Office: (b)(6); (b)(7)(C)

Mobile: (b)(6); (b)(7)(C)

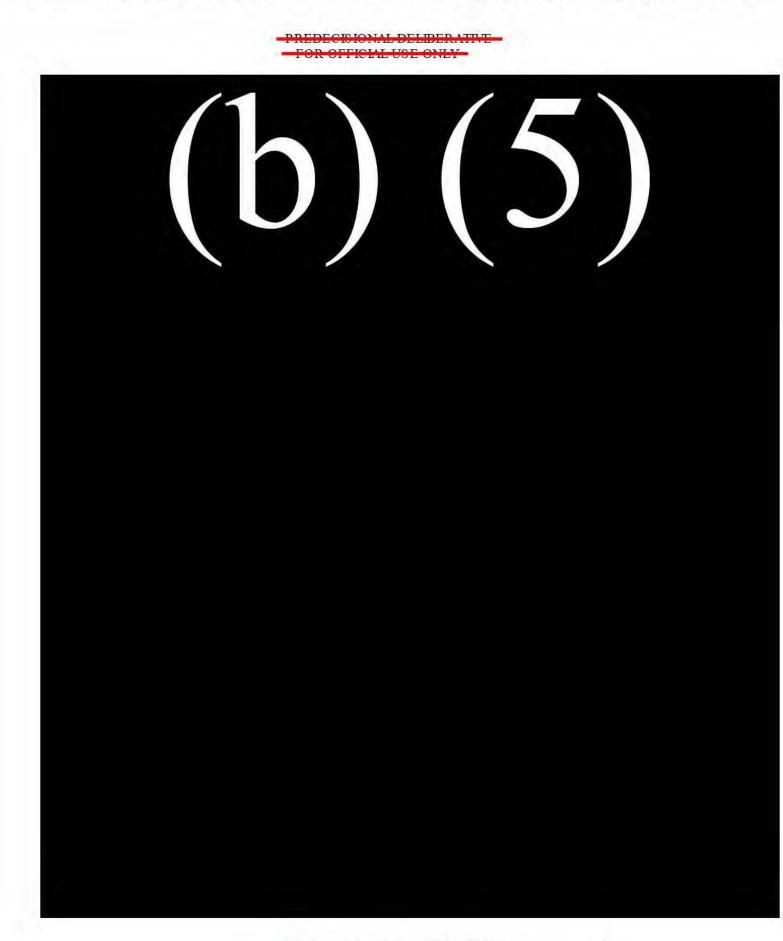
Email: (b)(6); (b)(7)(C)



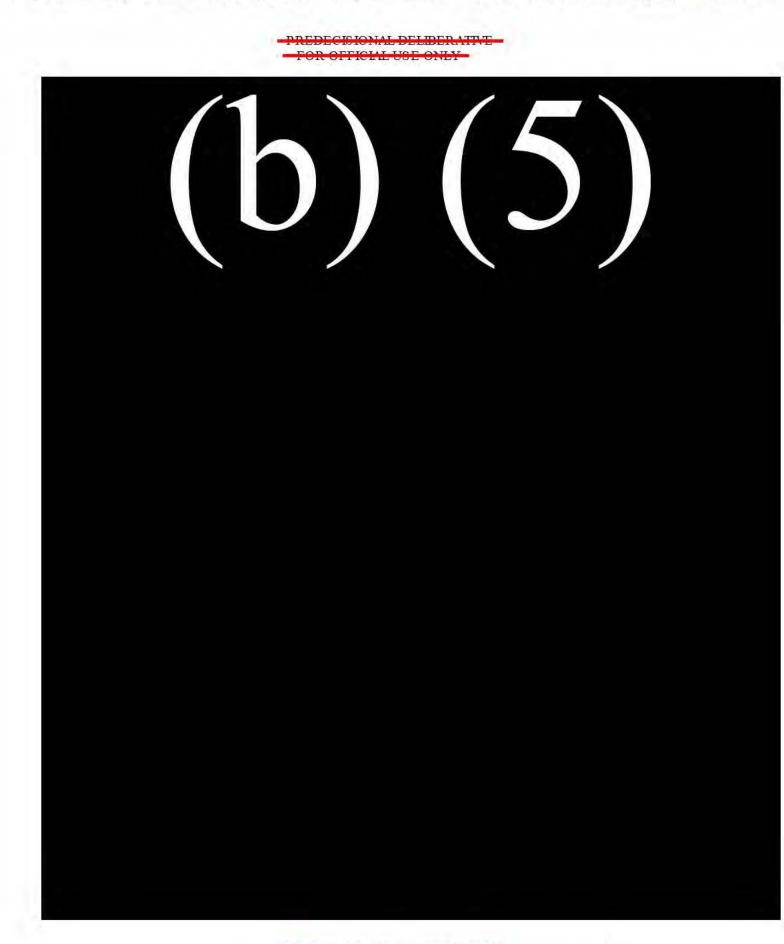
PREDECISIONAL DELIBERATIVE FOR OFFICIAL USE ONLY




PREDECISIONAL DELIDERATINE FOR OFFICIAL USE ONLY 2



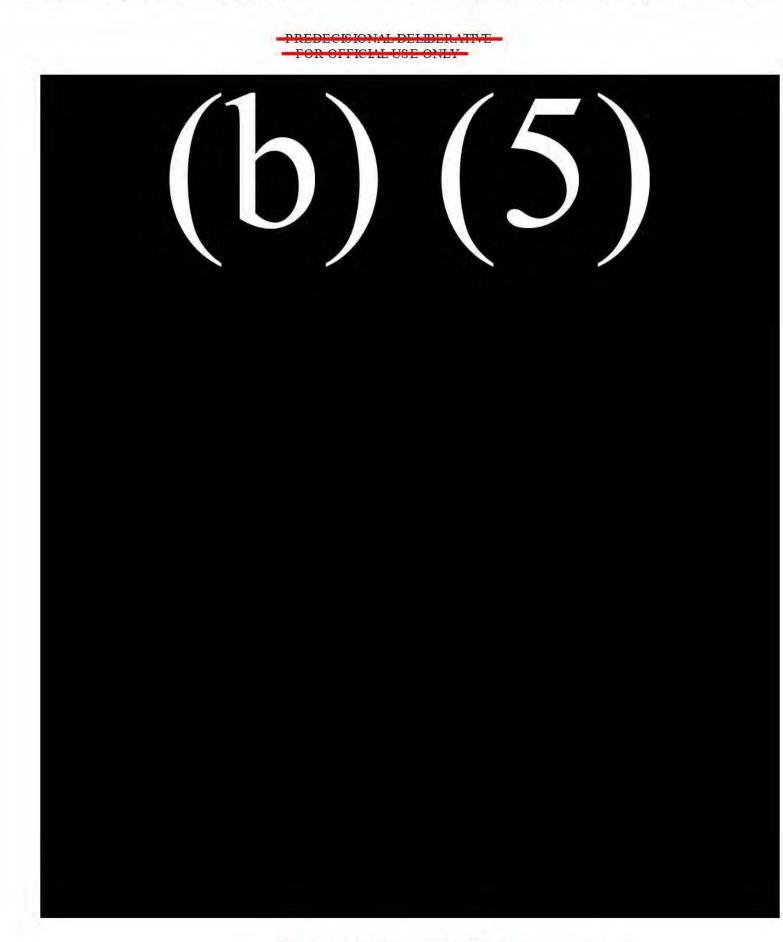
PREDECCIONAL DELIDERATINE FOR OFFICIAL USE ONLY 3



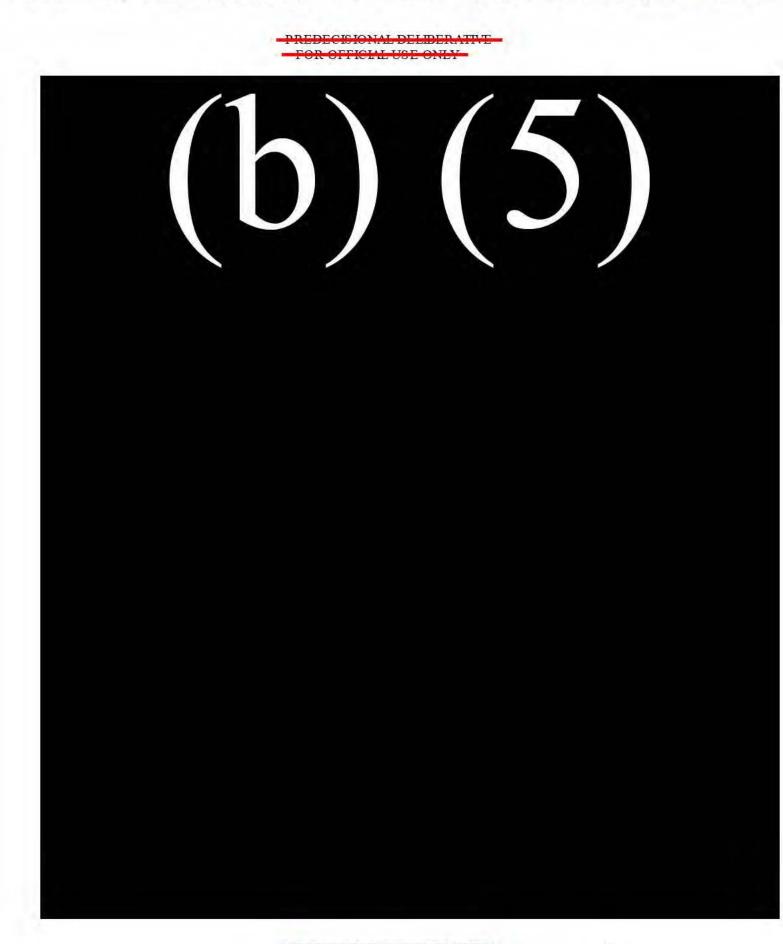
PREDECISIONAL DELIDERATIVE FOR OFFICIAL USE ONLY 4



FOR OFFICIAL USE ONLY



PREDECISIONAL DELIDERATINE FOR OFFICIAL USE ONLY 6



TOR OFFICIAL USE ONLY

7

From:	$(h)(6) \cdot (h)(7)(C)$
То:	(b)(6); (b)(7)(C)
Cc:	
Bcc:	
Subject:	RE: Mockup cleanup
Date: Attachments	Mon Nov 27 2017 16:11:03 EST

Your right mock ups I was thinking prototypes



# (b) (5), (b) (7)(E)

(b)(6); (b)(7)(C)

**BPAM Project Manager** 

LMI Contractor

(b)(6); (b)(7)(C)

From:	(b)(6); (b)(7)(C)	
Sent: N	londay, November 27, 2017 12:25 PM	
To:	(b)(6); (b)(7)(C)	
Cc:	(0)(0), (0)(1)(0)	
Subject	:: RE: Mockup cleanup	

(b) (5)

BW23 FOIA CBP 009567

Page 2215 of 2396

From: (b)(6); (b)(7)(C) Sent: Monday, November 27, 2017 11:55:36 AM To: Cc: (b)(6); (b)(7)(C) Subject: Mockup cleanup

# (b) (5), (b)(6); (b)(7)(C)

thanks

### (b)(6); (b)(7)(C)

**BPAM Project Manager** 

LMI Contractor

(b)(6); (b)(7)(C)

From:	(h)(G), (h)(7)(C)
To:	(b)(6); (b)(7)(C)
Cc:	
Bcc:	
Subject:	RE: Prototype Cost Per Mile
Date: Attachments:	Mon Nov 27 2017 12:31:09 EST

Agree!

But wait.

# (b) (5), (b)(6); (b)(7)(C)

### (b)(6); (b)(7)(C)

Director, Business Operations Division

Border Patrol & Air and Marine Program Management Office

Facilities Management and Engineering

Office of Facilities and Asset Management

Mobile: (b)(6); (b)(7)(C)

From: (b)(6); Sent: Monday, N	(b)(7)(C) November 27, 2017 12:26 PM	
То:	(b)(6); (b)(7)(C)	
Cc:	(b)(6); (b)(7)(C)	i

Subject: RE: Prototype Cost Per Mile

Agree

rom: (b)(6); (b)(7)(C) Sent: Monday, November 27, 2017 11:43:24 AM
$\begin{array}{cccccccccccccccccccccccccccccccccccc$
Part of the evaluation we have USACE helping with is determining costs of construction from the (b) (5)
recommendation: (b) (5)
b)(6); (b)(7)(C)
BPAM Project Manager
MI Contractor
b)(6); (b)(7)(C)
rom: (b)(6); (b)(7)(C) Sent: Monday, November 27, 2017 11:30 AM To: (b)(6); (b)(7)(C)
(b)(6); (b)(7)(C)
Subject: RE: Prototype Cost Per Mile
eam-
Before I go too far down this road, (b) (5), (b) (7)(E)

The estimate	(b) (5), (b) (7)(E)	
Per email,	(b) (5)	
Please let me know if you have a	any questions or comments.	
Best Regards,		
დ)(რ): (ტ)(7)(C) Analyst, Financial Management E	Branch	
Agile Group	Program Management Office (BPAM PMO)	
Facilities Management & Enginee Office: <mark>(b)(6); (b)(7)(C)</mark>		
Mobile: <sup>(b)(6); (b)(7)(C)</sup> (b)(6); (b)(7)(C)		
From: (b)(6); (b)(7)(C)		
Sent: Monday, November 27, 20 To: Cc: (b)(6); (b)(7)(C) Subject: RE: Prototype Cost Per	(b)(6); (b)(7)(C)	
Thanks,		

# (b)(6); (b)(7)(C)

From: (b)(6); (b)(7)(C) Sent: Monday, November 27, 2017 11:01 AM To: (b)(6); (b)(7)(C) Subject: RE: Prototype Cost Per Mile

(b)(5)

. That is part of the evaluation that is going on now

### (b)(6); (b)(7)(C)

**BPAM Project Manager** 

LMI Contractor

#### (b)(6); (b)(7)(C)

From: (b)(6); (b)(7)(C) Sent: Monday, November 27, 2017 11:01 AM To: (b)(6); (b)(7)(C) Subject: Prototype Cost Per Mile

Hey-

Kolbe is looking for the per mile cost for each of the prototypes. Do we have that info?

### (b)(6); (b)(7)(C)

Strategic Analysis, Inc.

Facilities Management & Engineering

Border Patrol & Air and Marine Program Management Office (BPAM PMO)

Portfolio Management and Analysis Branch

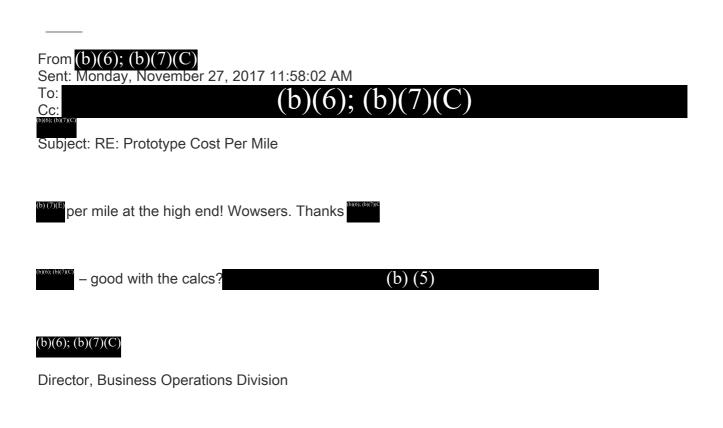
# (b)(6); (b)(7)(C)

## (b)(6); (b)(7)(C)

Excel as a trusted strategic partner enhancing Border Patrol's proud legacy.

From: To:	(b)(6); (b)(7)(C)
Cc:	
Bcc: Subject: Date: Attachments:	RE: Prototype Cost Per Mile Mon Nov 27 2017 12:20:13 EST

Yes good with calcu



Border Patrol & Air and Marine Program Management Office

Facilities Management and Engineering

Office of Facilities and Asset Management

Mobile (b)(6); (b)(7)(C)

 From:
 (b)(6); (b)(7)(C)

 Sent:
 Monday, November 27, 2017 11:56 AM

 To:
 (b)(6); (b)(7)(C)

 Cc:
 (b)(6); (b)(7)(C)

Subject: RE: Prototype Cost Per Mile

Team-

Attached are the prototype per mile costs per the award amount for each option.



Please let me know if you have any questions or comments.

Best Regards,

b)(6); (b)(7)

(b)(6); (b)(7)(C)

Analyst, Financial Management Branch

Agile Group

Border Patrol & Air and Marine Program Management Office (BPAM PMO)

Facilities Management & Engineering

Office: (b)(6); (b)(7)(C)

	13 3 1 15	(1) (-) (-)
Mahila	(h)(6)	(b)(7)(C)
MODILE.	(0)(0),	(0)(1)(0)

# (b)(6); (b)(7)(C)

From: (b)(6); (b)(7)(C) Sent: Monday, November 27, 20	17 11.42 AM
To:	(b)(6); (b)(7)(C)
Cc:	(b)(6); (b)(7)(C)
Subject: RE: Prototype Cost Per	Mile
Part of the evaluation we have U designs.	JSACE helping with is determining costs of construction from the (b) (5)
recommendation: (b) (	5)
(b)(6); (b)(7)(C)	
BPAM Project Manager	
LMI Contractor	
(b)(6); (b)(7)(C)	
From: (b)(6); (b)(7)(C) Sent: Monday, November 27, 20 To:	017 11:30 AM (b)(6); (b)(7)(C)
Cc:	(b)(6); (b)(7)(C)
Subject: RE: Prototype Cost Per	r Mile

Team-

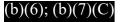
Before I	go	too	far	down	this	road.
	0	121711	1 2 1 2			

# (b) (5), (b) (7)(E)

The estimate	(b) (5), (b) (7)(E)	
Per <sup>www</sup> email,	(b) (5)	
Please let me know if you have	any questions or comments.	
Best Regards,		
ତ(ତ: ତ(ମ)		
(b)(6); (b)(7)(C)		
Analyst, Financial Management	Branch	
Agile Group		
Border Patrol & Air and Marine I	Program Management Office (BPAM PMO)	
Facilities Management & Engine	eering	
Office: (b)(6); (b)(7)(C)		
Mobile: (b)(6); (b)(7)(C)		
(b)(6); (b)(7)(C)		
From: (b)(6); (b)(7)(C) Sent: Monday, November 27, 20	017 11:02 AM	
To: Cc:	(b)(6); (b)(7)(C)	
(b)(6); (b)(7)(C) Subject: RE: Prototype Cost Per	Mile	



<sup>(b)(6); (b)(7)(C)</sup>- there's your answer.



(b)(6); (b)(7)(C)

From: (b)(6); (b)(7)(C) Sent: Monday, November 27, 2017 11:01 AM To: (b)(6); (b)(7)(C) Subject: RE: Prototype Cost Per Mile

(b)(5)

That is part of the evaluation that is going on now

### (b)(6); (b)(7)(C)

**BPAM Project Manager** 

LMI Contractor

(b)(6); (b)(7)(C)

From: (b)(6); (b)(7)(C) Sent: Monday, November 27, 2017 11:01 AM To: (b)(6); (b)(7)(C) Subject: Prototype Cost Per Mile

Hey-

Kolbe is looking for the per mile cost for each of the prototypes. Do we have that info?

### (b)(6); (b)(7)(C)

Strategic Analysis, Inc.

Facilities Management & Engineering

Border Patrol & Air and Marine Program Management Office (BPAM PMO)

Portfolio Management and Analysis Branch

## (b)(6); (b)(7)(C)

### (b)(6); (b)(7)(C)

Excel as a trusted strategic partner enhancing Border Patrol's proud legacy.

From:	(b)(6); (b)(7)(C)
To:	
Cc:	
Bcc: Subject:	RE: SDC Secondary
Date: Attachments:	Mon Nov 27 2017 12:04:57 EST

Sounds good for now.

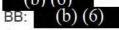
(b)(6); (b)(7)(C) BPAM Project Manager LMI Contractor (b)(6); (b)(7)(C)

Original Message From:	(b) (6)	
Sent: Monday, November 27, 20	017 11:18 AM	
To: Cc:	(b)(6); (b)(7)(C)	
(b)(6); (b)(7)(C)		
Subject: RE: SDC Secondary		
6)(6): (6)(		
7		

Sounds good--w/o 15 or 22 JAN look good at present

(b) (6)

(b) (6) , PMP Deputy for Programs USACE - Border Infrastructure PMO (b) (6)



NOTICE: Do not release under the Freedom of Information Act, 5 U.S.C. § 552 (FOIA). This message [or document] contains personal and confidential information for the intended recipients and contains pre-decisional advice or information which is protected from disclosure under FOIA. Do not copy or release without prior authorization from the originator. Any review or distribution without consent is strictly prohibited. If you have received this information in error, please notify the sender immediately.

-----Original Message-----From: (b)(6); (b)(7)(C)

Sent: Monday, November 27, 2017 10:12 AM

To:	(b) (6)	
Cc:	(b)(6); (b)(7)(C)	

### Subject: [EXTERNAL] SDC Secondary

<sup>(b)(6)</sup>: Following up on the discussion last Tuesday on moving forward with IDIQ for secondary wall, wanted to approach the path on addressing the following:

1. Construction oversight support from USACE on CBP contract. Do a functional process review to determine CBP led or USACE led operations. (b) (5), (b) (6) . Given current schedule, this would have to be done

in January to make sure we have plan in place as RFP is being developed.

2. RFP development: as we move forward, work with CBP AQ and Baker to ensure we get the appropriate clauses, submittals and quality checks in place for any TO moving forward.

Do we want to get something on schedule soon in early-mid Jan to address these?

thanks

(b)(6); (b)(7)(C)

**BPAM** Project Manager

LMI Contractor

(b)(6); (b)(7)(C)

From:	$(h)(6) \cdot (h)(7)(C)$
То:	(b)(6); (b)(7)(C)
. I	
Cc:	
4.3	
Bcc:	
Subject: Date:	RE: Prototype Cost Per Mile Mon Nov 27 2017 11:56:15 EST
Attachments:	Prototype Costs 11272017.xlsx
Team-	
Attached are t	he prototype per mile costs per the award amount for each option.

# (b) (5), (b) (7)(E)

Please let me know if you have any questions or comments.

Best Regards,

(b)(6); (b)(7)(C)

Analyst, Financial Management Branch

Agile Group

Border Patrol & Air and Marine Program Management Office (BPAM PMO)

Facilities Management & Engineering

Office: (b)(6); (b)(7)(C)

Mobile (b)(6); (b)(7)(C)

(b)(6); (b)(7)(C)

## From: (b)(6); (b)(7)(C)

(b)(6); (b)(7)(C)	
e	

designs.	(b) (5)	
recommendation: (b)	(5)	
(b)(6); (b)(7)(C)		
BPAM Project Manager		
LMI Contractor		
(b)(6); (b)(7)(C)		
From (b)(6); (b)(7)(C) Sent: Monday, November 27, 2	2017 11:30 AM	
To:	(b)(6); (b)(7)(C)	
Cc:	(b)(6); (b)(7)(C)	
Subject: RE: Prototype Cost Pe		

## Team-

Before I go too far down this road,	(b) (5), (b) (7)(E)	
The estimate	(b) (5), (b) (7)(E)	
Per <sup>watow</sup> email,	(b) (5)	
Please let me know if you have any que	estions or comments.	
Best Regards,		
(b)(6); (b)(7)(C) Analyst, Financial Management Branch		
Agile Group		
Border Patrol & Air and Marine Program	n Management Office (BPAM PMO)	
Facilities Management & Engineering		
Office: (b)(6); (b)(7)(C)		
Mobile: (b)(6); (b)(7)(C)		
(b)(6); (b)(7)(C)		

From: (b)(6); (b)(7)(C) Sent: Monday, November 27, 2017 11:02 AM

BW23 FOIA CBP 009584

Page 2245 of 2396

To: Cc:

# (b)(6); (b)(7)(C)

## (b)(6); (b)(7)(C)

Subject: RE: Prototype Cost Per Mile

Thanks,

(b)(6); (b)(7)(C) there's your answer.

(b)(6); (b)(7)(C)

From: (b)(6); (b)(7)(C) Sent: Monday, November 27, 2017 11:01 AM To (b)(6); (b)(7)(C) Subject: RE: Prototype Cost Per Mile

(b)(5)

. That is part of the evaluation that is going on now

(b)(6); (b)(7)(C)

**BPAM Project Manager** 

LMI Contractor

(b)(6); (b)(7)(C)

From: (b)(6); (b)(7)(C) Sent: Monday, November 27, 2017 11:01 AM To: (b)(6); (b)(7)(C) Subject: Prototype Cost Per Mile

Hey-

Kolbe is looking for the per mile cost for each of the prototypes. Do we have that info?

Strategic Analysis, Inc.

Facilities Management & Engineering

Border Patrol & Air and Marine Program Management Office (BPAM PMO)

Portfolio Management and Analysis Branch

## (b)(6); (b)(7)(C)

(b)(6); (b)(7)(C)

Excel as a trusted strategic partner enhancing Border Patrol's proud legacy.

Wall PRs	Awarded Amount	РО
HSBP1017R0022 Concrete Wall TO I	\$344,000.00	1017J00587
HSBP1017R0022 Concrete Wall TO 2	\$365,000.00	1017J00588
HSBP1017R0022 Concrete Wall TO 3	\$470,000.00	1017J00589
HSBP1017R0022 Concrete Wall TO 4	\$453,538.00	1017J00590
HSBP1017R0023 Other Wall TO I	\$320,000.00	1017J00619
HSBP1017R0023 Other Wall TO 2	\$486,411.00	1017J00620
HSBP1017R0023 Other Wall TO 3	\$458,103.00	1017J00621
HSBP1017R0023 Other Wall TO 4	\$406,318.57	1017J00622

Vendor	Per Mile Prototype Construction Cost	Planning, Design, RE, ENV, Enforcement Zone Cost Per Mile	Total Cost Per Mile
CADDELL CONSTRUCTION CO (DE) LLC	$(1_{-})$ (5	(1-)	$7 \setminus (\Gamma)$
FISHER SAND & GRAVEL CO		), (b) ( <sup>*</sup>	
TEXAS STERLING CONSTRUCTION CO			' / - /
WG YATES & SONS CONSTRUCTION CO			
CADDELL CONSTRUCTION CO (DE) LLC			
KWR CONSTRUCTION INC			
WG YATES & SONS CONSTRUCTION CO			
ELTA NORTH AMERICA INC			

From:	(b)(6); (b)(7)(C)
То:	
Cc:	
Bcc: Subject: Date: Attachments	RE: Prototype Cost Per Mile Mon Nov 27 2017 11:41:55 EST
	(b) (5)
	(b) (5)
(b)(6); (b)(7)(	
(b)(6); (b)(7)( BPAM Proje	C)
BPAM Proje LMI Contrac	C) ct Manager tor
	C) ct Manager tor
BPAM Proje LMI Contrac (b)(6); (b)(7)((	C) ct Manager tor
BPAM Proje LMI Contrac (b)(6); (b)(7)((	C) ct Manager tor
BPAM Proje LMI Contrac (b)(6): (b)(7)(0 From: (b)(6 Sent: Monda	C) ct Manager tor C) (b)(7)(C) ay, November 27, 2017 11:38 AM
BPAM Proje LMI Contrac (b)(6); (b)(7)(0 From: (b)(6) Sent: Monda To: Cc:	C ct Manager tor (b)(7)(C) ay, November 27, 2017 11:38 AM (b)(6); (b)(7)(C)

Page 2256 of 2396

Director, Business Operations Division

Border Patrol & Air and Marine Program Management Office

Facilities Management and Engineering

Office of Facilities and Asset Management

Mobile: (b)(6); (b)(7)(C)

From: (b)(6); (b)(7)(C Sent: Monday, November To:	) 27, 2017 11:30 AM (b)(6); (b)(7)(C)	
Cc:	(b)(6); (b)(7)(C)	
Subject: RE: Prototype Co	ost Per Mile	
Team-		
Before I go too far down th	nis road, (b) (5)	
The estimate	(b) (7)(E), (b) (5)	
Per <sup>warware</sup> email,	(b) (5), (b) (7)(E)	
Please let me know if you	have any questions or comments.	
Best Regards,		

Analyst, Financial Management Branch

Agile Group

Border Patrol & Air and Marine Program Management Office (BPAM PMO)

Facilities Management & Engineering

Office: (b)(6); (b)(7)(C)

Mobile: (b)(6); (b)(7)(C)

(b)(6); (b)(7)(C)

From: (b)(6); (b)(7)(C) Sent: Monday, November 27, 2017 11:02 Al	M
	); (b)(7)(C)
(b)(6); (b)(7)(C) Subject: RE: Prototype Cost Per Mile	

Thanks,

(b)(6); (b)(7)(C) - there's your answer.

#### (b)(6); (b)(7)(C)

(b)(6); (b)(7)(C)

From: (b)(6); (b)(7)(C) Sent: Monday, November 27, 2017 11:01 AM To: (b)(6); (b)(7)(C) Subject: RE: Prototype Cost Per Mile

(b)(5)

That is part of the evaluation that is going on now

**BPAM Project Manager** 

LMI Contractor

#### (b)(6); (b)(7)(C)

From: (b)(6); (b)(7)(C) Sent: Monday, November 27, 2017 11:01 AM To: (b)(6); (b)(7)(C) Subject: Prototype Cost Per Mile

Hey-

Kolbe is looking for the per mile cost for each of the prototypes. Do we have that info?

### (b)(6); (b)(7)(C)

Strategic Analysis, Inc.

Facilities Management & Engineering

Border Patrol & Air and Marine Program Management Office (BPAM PMO)

Portfolio Management and Analysis Branch

#### (b)(6); (b)(7)(C)

#### (b)(6); (b)(7)(C)

Excel as a trusted strategic partner enhancing Border Patrol's proud legacy.

From:	(b)(6); (b)(7)(C)
То:	
Cc:	
Bcc: Subject: Date: Attachments:	RE: Winning bidder submissions Mon Nov 27 2017 10:46:34 EST

Thanks. I appreciate it.

#### (b)(6); (b)(7)(C)

**BPAM Project Manager** 

LMI Contractor

(b)(6); (b)(7)(C)

rom: (b)(6); (b)(7)( ent: Monday, Novem	ber 27, 2017 10:46 AM	
o:	(b)(6); (b)(7)(C)	
Cc:	(b)(6); (b)(7)(C)	

3

Yes, we will forward the successful offeror proposals to you for both Concrete and Other. As (b) (6) mentioned, he will send you Other. I have asked to send Concrete to you as well.

Thanks,

#### (b)(6); (b)(7)(C)

**Contracting Officer** 

Facilities Contract Branch Chief, AFCD

(b)(6); (b)(7)(C)

From: (b)(6); (b)(7)( Sent: Monday, Novemb To:	ber 27, 2017 10:37 AM (b)(6); (b)(7)(C)	
Cc:	(b)(6); (b)(7)(C)	
Subject: RE: Winning b	idder submissions	
Will be forwarding Othe	er Wall proposals today.	

From (b)(6); Sent: Monday	(b)(7)(C) y, November 27, 2017 10:36 AM		
To: Cc:	(b)(6); (b)(7)(C) (b)(6); (b)(7)(C)	(b) (6)	
Subject: Winr	ning bidder submissions		

: in order to evaluate all the potential design aspects,

(b) (5), (b) (7)(E)

Is it possible that we get the details from their submissions that addressed these? If it isn't in there written proposals, is it possible to get copies (if made) of their oral presentations?

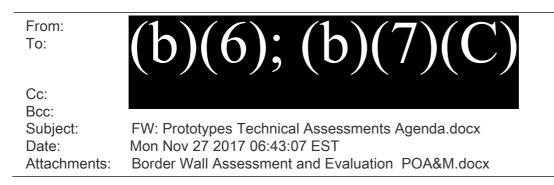
thanks

(b)(6); (b)(7)(C)

**BPAM Project Manager** 

LMI Contractor

(b)(6); (b)(7)(C)



Let me know if this is what you had in mind. Thanks

#### Border Wall Assessment and Evaluation 5 Feb 2018 – 5 Mar 2018

Purpose: Use results of Prototype Evaluation, Stakeholder Feedback and Engineering Evaluation to develop a design concept for the Border Wall.

#### **Pre-** Activity

18-22 December	Facilitator review and clarify Stakeholder Feedback and Engineering Expertise results
2-5 January	Facilitator review Quick Look Brief
8-12 January	Confirm with A/E team form of desired output

#### **Team Activity**

22-26 January	Send read ahead material to evaluators and hold 1 hour orientation teleconference
Week of 5 Feb	1 day in person meeting
12-16 February	Disseminate initial product, request feedback
19-23 February	Conference call/follow up meeting to gain consensus, as necessary
26 Feb- 2 March	Produce report

From: To:	(b)(6); (b)(7)(C)
Cc:	
Bcc:	
Subject: Date:	RE: Cost Proposal for (b) (6) Wed Nov 22 2017 10:57:59 EST
Attachments:	image001.png
	image002.gif image003.gif image004.gif
27 67 35	
Resending to I	pring to the top of <sup>(b(0); (b(0))C)</sup> inbox.
(b)(6); (b)(7)(C)	
Director, Busin	ness Operations Division

Border Patrol & Air and Marine Program Management Office

Facilities Management and Engineering

Office of Facilities and Asset Management

Mobile: (b)(6); (b)(7)(C)

 From:
 (b)(6); (b)(7)(C)

 Sent:
 Tuesday, November 21, 2017 7:04 AM

 To:
 (b)(6); (b)(7)(C)

 Cc:
 (b)(6); (b)(7)(C)

 Subject:
 RE:

 Cost Proposal for
 (b)(6)

Thanks	- this is a great run down. I do think we need a call to discuss our strategy here	UNLESS
(0)(0); (0)(7)(C)	(b) (5)	

- would you like a meeting?

Adding for awareness also.

#### (b)(6); (b)(7)(C)

Director, Business Operations Division

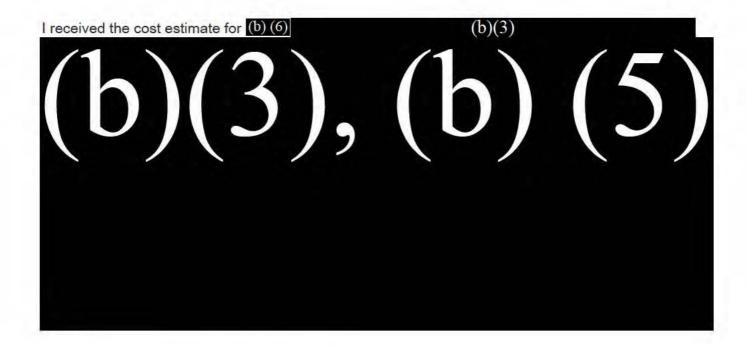
Border Patrol & Air and Marine Program Management Office

Facilities Management and Engineering

Office of Facilities and Asset Management

Mobile (b)(6); (b)(7)(C)

From: (b)(6); (b)(7)(C) Sent: Monday, November 20, 2017 8:07 PM To: (b)(6); (b)(7)(C) Subject: Cost Proposal for (b) (6)



Let me know if you want to have a quick call.

BW23 FOIA CBP 009598

Page 2329 of 2396

From: (b) (6) Sent: Monday, November 20, 2017 8:23 AM
To: Cc: $(b)(6); (b)(7)(C)$
(b)(6); (b)(7)(C) Subject: Proposal LMI 1017F00149, WO 07: Wall Replacement and RGV Gates Mid Level SME Support

Dear (b)(6); (b)(7)(C)

b)(3), (b)(5)

Thank you,

## (b)(6)

**Contract Administrator** 

7940 Jones Branch Drive, Tysons, VA 22102

Office: (b) (6)

Learn more at www.lmi.org or follow us on: | |

From:	(b)(6); (b)(7)(C)		
Sent: Wedn	esday, November 15, 2017 6:32 PM		
To:	(b)(6); (b)(7)(C)	(b) (6)	(b)(6); (b)(7)(C)
Cc:	(b)(6); (b)(7	)(C)	

Subject: [EXTERNAL] LMI 1017F00149, WO 07: Wall Replacement and RGV Gates Mid Level SME Support Importance: High

All -

Please provide a cost estimate for the attached Work Order. If you should have any questions, your POC is (b)(6); (b)(7)(C).

# (<del>b</del>)(6

#### (b)(6); (b)(7)(C)

Senior Management Analyst

RE, Env. & Leasing Division (REEL)

Strategic Analysis, Inc.

Border Patrol and Air and Marine (BPAM)

Program Management Office (PMO)

Facilities Management and Engineering

Office: (b)(6); (b)(7)(C)

Cell: (b)(6); (b)(7)(C)

(b)(6); (b)(7)(C)

From:	(b)(6); (b)(7)(C)
To:	
Cc:	
Bcc:	
Subject:	RE: Assessment & Evaluation Support
Date: Attachments:	Tue Nov 21 2017 13:05:47 EST

# (b) (5)

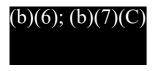
From:	(b)(6); (b)(7)(C)	
	luesday, November 21, 2017 9:57 AM	
To:	(b)(6); (b)(7)(C)	
Subjec	ct: Assessment & Evaluation Support	

(0)(0): (0)(0)) -	(b) (5)	- thx
(b)(6); (b)(	7)(C)	

From: To:	(b)(6); (b)(7)(C)
Cc: Bcc: Subject: Date: Attachments:	Assessment & Evaluation Support Tue Nov 21 2017 12:57:14 EST Border Wall Assessment and Evaluation 30 Oct 2017.docx

(b)(5)

- thx



The contractor will assist with the Assessment and Evaluation phase for the Border Wall Design Specification development effort. The desired output is a conceptual design standards that will be used by an architecture and engineering firm to develop final design standards and specifications.

In approximately the order listed below, the contractor will:

Gather the input for the Assessment and Evaluation phase, which consist of the results of the prototype testing, stakeholder surveys, and constructability analysis.

Validate that the input data are sufficiently comprehensive to allow for the Assessment and Evaluation phase to be successful. Solicit any additional data, as needed.

Meet with the Architect/Engineer team who will develop the final design standard to gain consensus on the envisioned output of the Assessment and Evaluation phase (which acts as the input for the Architect/Engineer team)

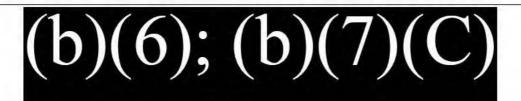
Analyze the input data and synthesize into a form suitable for the government to review. Circulate the information to government evaluators to review in advance of a facilitated session, along with a synopsis of the output envisioned.

Facilitate a 1-day in person session to develop the conceptual design specifications and an accompanying risk register. Use trade off analysis, decision support tools and facilitation techniques to gain consensus on appropriate attributes of the conceptual design specifications.

Develop a draft of the conceptual design standards for government review. Circulate and revise as necessary.

Develop a report to summarize the methods used and output of the Assessment and Evaluation phase.

From: To:



Cc: Bcc: Subject: FW: Assessment & Evaluation Support Tue Nov 21 2017 12:52:07 EST Date: Attachments: image001.png image002.gif image003.gif image004.gif

FYI

From: (b)(6); (b)(7)(C) Sent: Friday, November 3, 2017 9:41 AM To: (b)(6): (b)(7)(C)Subject: RE: Assessment & Evaluation Support

ROM estimate is \$ (b) (5) Our Wall Prototyping BPA should have sufficient capacity to cover.

Back-up plan

(b) (5), (b)(6); (b)(7)(C

From: (b)(6); (b)(7)(C)

Sent: Tuesday, October 31, 2017 8:43 AM

To:

(b)(6); (b)(7)(C)Subject: RE: Assessment & Evaluation Support

Updated white paper attached

From: (b)(6); (b)(7)(C Sent: Tuesday, October 31, 2017 7:06 AM To: (b)(6); (b)(7)(C)

Subject: Assessment & Evaluation Support

BW23 FOIA CBP 009604

Page 2346 of 2396

Please see attached white paper. I'll call you at 830 to discuss.

Best,



(b)(6); (b)(7)(C), PE

Program Director

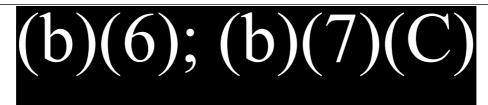
7940 Jones Branch Drive, Tysons, VA 22102

## Office: (b)(6); (b)(7)(C)

Cell: (b)(6); (b)(7)(C)

Learn more at www.lmi.org or follow us on: | |

From: To:



Cc: Bcc:	
Subject:	FW: Assessment & Evaluation Support
Date:	Tue Nov 21 2017 12:51:40 EST
Attachments:	Border Wall Assessment and Evaluation 30 Oct 2017.docx
	image001.png
	image002.gif
	image003.gif
	image004.gif

Per your request

From: (b)(6); (b)(7)(C) Sent: Tuesday, October 31, 2017 8:43 AM To: (b)(6); (b)(7)(C) Subject: RE: Assessment & Evaluation Support

Updated white paper attached

From: (b)(6); (b)(7)(C) Sent: Tuesday, October 31, 2017 7:06 AM To: (b)(6); (b)(7)(C) Subject: Assessment & Evaluation Support

Please see attached white paper. I'll call you at 830 to discuss.

Best,

(b)(6); (b)(7)(C

(b)(6); (b)(7)(C)<sub>, PE</sub>

**Program Director** 

7940 Jones Branch Drive, Tysons, VA 22102

Office: (b)(6); (b)(7)(C)



Learn more at www.lmi.org or follow us on: | |

The contractor will assist with the Assessment and Evaluation phase for the Border Wall Design Specification development effort. The desired output is a conceptual design standards that will be used by an architecture and engineering firm to develop final design standards and specifications.

In approximately the order listed below, the contractor will:

Gather the input for the Assessment and Evaluation phase, which consist of the results of the prototype testing, stakeholder surveys, and constructability analysis.

Validate that the input data are sufficiently comprehensive to allow for the Assessment and Evaluation phase to be successful. Solicit any additional data, as needed.

Meet with the Architect/Engineer team who will develop the final design standard to gain consensus on the envisioned output of the Assessment and Evaluation phase (which acts as the input for the Architect/Engineer team)

Analyze the input data and synthesize into a form suitable for the government to review. Circulate the information to government evaluators to review in advance of a facilitated session, along with a synopsis of the output envisioned.

Facilitate a 1-day in person session to develop the conceptual design specifications and an accompanying risk register. Use trade off analysis, decision support tools and facilitation techniques to gain consensus on appropriate attributes of the conceptual design specifications.

Develop a draft of the conceptual design standards for government review. Circulate and revise as necessary.

Develop a report to summarize the methods used and output of the Assessment and Evaluation phase.

From: To: Cc:	(b)(6); (b)(7)(C)
Bcc:	RE: ILSP inquiry
Subject:	Tue Nov 21 2017 12:51:03 EST
Date:	image001.png
Attachments:	Wall_ILSP_Signed_20171023.pdf

Joys of adobe, revised table plugged in.

We continue moving and grooving, pending ADA signature.

## (b)(6); (b)(7)(C)

Border Patrol & Air and Marine Program Management Office (BPAM PMO)

Facilities Management & Engineering

Office: (b)(6); (b)(7)(C)

Cell: (b)(6); (b)(7)(C)

(b)(6); (b)(7)(C)

From: (b)(6); (b)(7)(C) Sent: Tuesday, November 21, 2017 11:14 AM To: (b)(6); (b)(7)(C)

Subject: RE: ILSP inquiry

We will get it updated and fingers crossed not require signatures from folks that have already signed...

More to follow,

## (b)(6); (b)(7)(C)

Border Patrol & Air and Marine Program Management Office (BPAM PMO)

Facilities Management & Engineering

Office: (b)(6); (b)(7)(C)

Cell: (b)(6); (b)(7)(C)

(b)(6); (b)(7)(C)

From: (b)(6); Sent: Tuesda	; <b>(b)(7)(C)</b> ay, November 21, 2017 10:16 AM	
To:	(b)(6); (b)(7)(C)	
Cc:	(b)(6); (b)(7)(C)	
Subject: RE:	ILSP inquiry	
Thanks. <sup>৩৩; ৩০)</sup>	can you update. I don't have the final word document	
(b)(6); (b)(7)(C		
BPAM Projec	t Manager	
LMI Contracto	or	
(b)(6); (b)(7)(C		

o:	ber 21, 2017 11:15 AM (b)(6); (b)(7)(C)	
Co:	(b)(6); (b)(/)(C)	

#### Hi

Something must have happened on the copy and paste into the ISLP, because table doesn't match the CEBD. I updated the table in the attached to the following data which was sourced from the CEBD:

CLIN

Unit

Cleared

Uncleared

Total

Fence and Gates

Miles



**Roads and Bridges** 

Miles



Drainage and Grate Systems

Each



# (b) (7)(E)


Lighting and Electrical Systems

Each



Vegetation and Debris Removal

Acres



Please let me know if you have any questions.



#### (b)(6); (b)(7)(C)

Analyst, Financial Management Branch

Agile Group

Border Patrol & Air and Marine Program Management Office (BPAM PMO)

Facilities Management & Engineering

Office: (b)(6); (b)(7)(C)

Mobile: (b)(6); (b)(7)(C)

(b)(6); (b)(7)(C)

From: (b)(6); (b)(7)(C) Sent: Tuesday, November 21, 2017 10:53 AM To: (b)(6); (b)(7)(C)

BW23 FOIA CBP 009612

Page 2371 of 2396

Cc: (b)(6); (b)(7)(C) Subject: RE: ILSP inquiry

: this and all the financial numbers came from CEBD and other documents (I didn't create).

and is probably very similar to what was in


can you explain/address the issue below?

(b)(6); (b)(7)(C)

**BPAM Project Manager** 

LMI Contractor

(b)(6); (b)(7)(C)



Hey

Our ILSP is currently under review w DHS.

The table below is Table 1,

(b)(5)

Can you provide language that we can send forward?

Hoping to provide feedback before COB today, if possible.

## (b)(6); (b)(7)(C

Border Patrol & Air and Marine Program Management Office (BPAM PMO)

Facilities Management & Engineering

Office: (b)(6); (b)(7)(C)

Cell: (b)(6); (b)(7)(C)

(b)(6); (b)(7)(C)

CLIN	Unit	Cleared	Uncleared	Total
Fence and Gates <sup>1</sup>	Miles	(h)	(5) (h)	(7)(F)
Roads and Bridges	Miles		(5), (b)	
Drainage and Grate Systems	Each			
Lighting and Electrical Systems	Each			
Vegetation and Debris Removal	Acres			




Integrated Logistics Support Plan For Border Patrol Tactical Infrastructure Program


# OFFICE OF FACILITIES AND ASSET MANAGEMENT BORDER PATROL AND AIR AND MARINE PROGRAM MANAGEMENT OFFICE

Integrated Logistics Support Plan (Border Patrol Tactical Infrastructure Program)


Page 1


Wall\_ILSP\_Signed\_20171023.pdf for Printed Item: 1923 (Attachment 2 of 2)








Page 2379 of 2396
















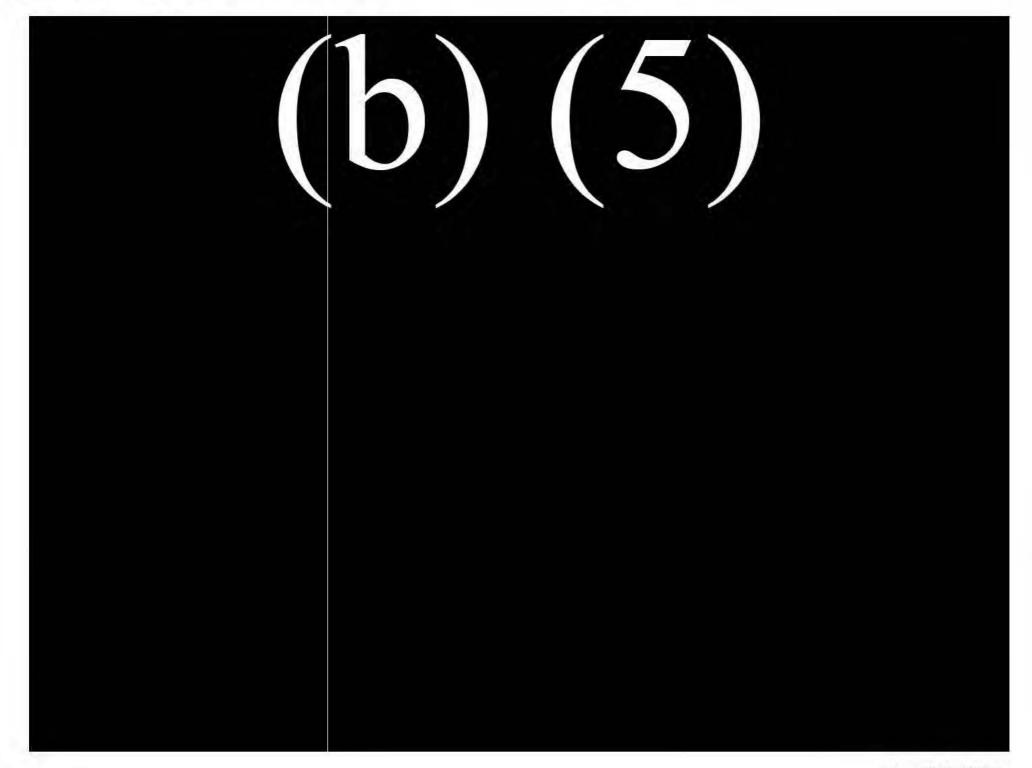


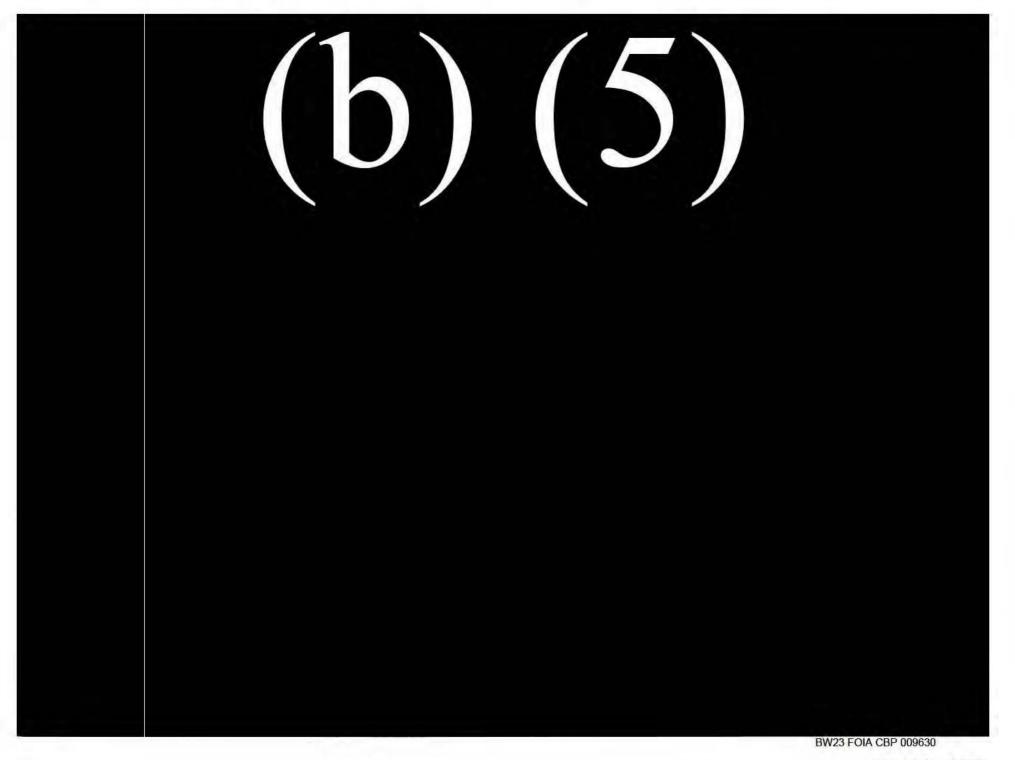















- <u>-</u> -

Wall\_ILSP\_Signed\_20171023.pdf for Printed Item: 1923 (Attachment 2 of 2)





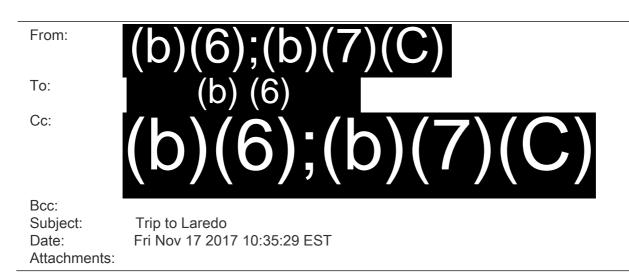


### Appendices

1. Acronyms

BPAM	Border Patrol and Air and Marine
CBP	U.S. Customs and Border Protection Contracting Officer's Representatives
CPFF	Cost Plus Fixed Fee
CTIMR	Comprehensive Tactical Infrastructure Maintenance and Repair
DHS	Department of Homeland Security
EO	Executive Order
FFP	Firm Fixed Price
	(b)(7)(E)
IBWC	International Boundary Water Commission
ILSP	Integrated Logistics Support Plan
LCCE	Life Cycle Cost Estimate
M&R	Maintenance and Repair
NEPA	National Environmental Policy Act
OJT	On-the-job Training
PM	Project Manager
PMO	Program Management Office
RGV	Rio Grande Valley
TI	Tactical Infrastructure
USBP	United States Border Patrol
WMS	Work Management System

Integrated Logistics Support Plan (Border Patrol Tactical Infrastructure Program) Page 17





I'm looking at being in LRD the week of the 27th to see the FY17 new roads and the roads you are evaluating for FY18. I'm assuming/hoping we could visit all of the roads in 1 day. Do you concur? If so, do you have a preference as to the specific day that week?

Thanks,

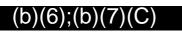
(b)(6);(b)(7)(C)

(b)(6);(b)(7)(C), P.E., PMP, Chief Engineer

Border Patrol & Air and Marine (BPAM) PMO

LMI Contractor

Mobile: (b)(6);(b)(7)(C)



From:	(b)(6);(b)(7)(C)
To:	
Cc: Bcc: Subject: Date: Attachments:	RE: San Diego Fri Nov 17 2017 10:19:30 EST
Yes-we are go	ing to look it
	P.E., PMP, Chief Engineer & Air and Marine (BPAM) PMO

(b)(6);(b)(7)(C)

Mobile: (b)(6);(b)(7)(C) (b)(6);(b)(7)(C)

-----Original Message-----From: (b)(6);(b)(7)(C)

(b)(6);(b)(7)(C)

Subject: San Diego

To:

Sent: Friday, November 17, 2017 10:10 AM

Not sure we want to go there but is IDIQ a possibility ?

From:

To:

# (b)(6);(b)(7)(C)

### (b)(6);(b)(7)(C)

# (b)(6);(b)(7)(C)

Cc:

Bcc: Subject: Date: Attachments: 17.xlsx

FY20-24 RAP Worksheet, Green Sheet forms Tue Nov 21 2017 12:41:25 EST FY20-24--RAP--RAP Worksheet Green Sheet--USBP--TALMEC Infrastructure--11-20-

FY20-24--RAP--RAP Worksheet Green Sheet--USBP--TALMEC USBP--11-20-17.xlsx FY20-24--RAP--RAP Worksheet Green Sheet--USBP--UGS and I-UGS--11-20-17.xlsx

20-17.xlsx	FY20-24RAPRAP Worksheet Green SheetUSBP-INVBlock 1 Maintenance11-
20-17.858	FY20-24RAPRAP Worksheet Green SheetUSBP-INVBPES11-20-17.xlsx
	FY20-24RAPRAP Worksheet Green SheetUSBP-INVCBTT11-20-17.xlsx
	FY20-24RAPRAP Worksheet Green SheetUSBP-INVFacilities11-20-17.xlsx
	FY20-24RAPRAP Worksheet Green SheetUSBP-INVIFT11-20-17.xlsx
	FY20-24RAPRAP Worksheet Green SheetUSBP-INVMobile Surveillance11-20-
17.xlsx	
	FY20-24RAPRAP Worksheet Green SheetUSBP-INV-
	FY20-24RAPRAP Worksheet Green SheetUSBP-INV-100000
	FY20-24RAPRAP Worksheet Green SheetUSBP-INVNB- <sup>(0) (7)(E)</sup> 11-20-17.xlsx
47	FY20-24RAPRAP Worksheet Green SheetUSBP-INV (b) (7)(E)11-21
-17.xlsx	
	FY20-24RAPRAP Worksheet Green SheetUSBP-INVRVSS11-20-17.xlsx
	FY20-24RAPRAP Worksheet Green SheetUSBP-INVSUAS11-20-17.xlsx
	FY20-24RAPRAP Worksheet Green SheetUSBP-INV (b) (7)(E)
	owers (TAS)11-20-17.xlsx FY20-24RAPRAP Worksheet Green SheetUSBP-INVTactical Infrastructure11-
20-17.xlsx	FY20-24RAPRAP Worksheet Green Sheet05BP-INVTactical IntrastructureTT-
20-17.XISX	FY20-24RAPRAP Worksheet Green SheetUSBP-INVTransportation11-20-17.
xlsx	rizo-24NAFNAF Worksheet Green Sheet03BF-INVTransportationTI-20-TT.
AISA	FY20-24RAPRAP Worksheet Green SheetUSBP-INVVehicle Replacements-
MAPMO11-2	
	USBP Rainbow ChartOS and PCI fundingincludes FY17 Enacted, FY18 CJ, FY19-
23 RAD11-2	

USBP Investment Programs (i.e. PMOD, OFAM, MAPMO Vehicles, TALMEC, BPES, UGS/I-UGS)

Attached are the pre-filled RAP Worksheet, and Green Sheet forms for your Programs. We did the best we could to pre-fill each Program's information so that all you need to do is update the RAP Worksheet numbers and the Green Sheet Descriptions/Justifications for FY20-24. (Some may have more info than others.)

Keep in mind a few things:

\*\*\*\*\*\*\*\* At this time we are only looking for you to provide your full funding requirement for each year.

(b)(5)

\*\*\*\*\*\*\*\*\* Totals from the RAP worksheet tab auto-populate the Green Sheet tab (the green highlighted part on the bottom)

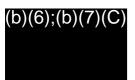
\*\*\*\*\*\*\*\*\* Call us any time to ask questions

\*\*\*\*\*\*\*\*\* The Rainbow Chart is included to provide additional context in case you need it (FY17-23 RAD numbers)

\*\*\*\*\*\*\*\* Please send your RAP Worksheet and Green Sheet (both tabs) to USBP Finance Division (b)(6);(b)(7)(C) by January 8, 2018. We will be reaching out to you next week to review this and answer your questions.

Thank you, and Happy Thanksgiving

USBP Budget Formulation Team



### FY20-24--RAP--RAP Worksheet Green Sheet--USBP--TALMEC Infrastructure--11-20-17.xlsx for Printed Item: 1926 (Attachment 1 of 20) RAP Worksheet--PMOD

TALMEC Infrastructure (forme	rly TACCOM Modernization)			FY 2020	FY 2021	FY 2022	FY 2023	FY 2024
Program Manager: <sup>(b)(6)</sup> : (b)(7)(C)			Total PC&I Request (\$K)	-	-	-	-	-
АРМВ: (b)(6); (b)(7)(C)			Total O&S Request (\$K)	-	-	-	-	-
Date			Total Gov. FTE Request					
Date			Total GOV. FIL Request					
Add rows as needed								
	Thousands, so examples: a.) 1 = \$1,000 b.) 15 = \$15,	.000 c.) 223 = \$223.000 d.) 30.015 = \$3	0.015.000					
Email this folder (RAP Worksheet, and Green S		(b)(6); (b)(7)(C)	.,					
		Above-Baseline/ Enhancement Request Needed if Not		FY 2020 (\$K)	FY 2021 (\$K)	FY 2022 (\$K)	FY 2023 (\$K)	FY 2024 (\$K)
PPA Description of Requirement	Comments or Assumptions		Pay or Non-Pay					
PC&I								
PC&I								
PC&I								
PC&I								
PC&I								
PC&I								
PC&I								
PC&I								
PC&I Total PC&I Request				S	- \$	- \$	· \$-	<b>^</b>
O&S				3	- 3	- 3	ð-	<u>3</u> .
0&S								
0&S								
0&S								
O&S								
O&S								
O&S								
O&S								
0&S								
Total O&S Request		·		\$	- \$	- \$	\$- \$	\$-

Page 7 of  $890^{1}$ 

		USBP RAP FY2	
	"Gree	n Sheet" (Program Baseli	ine Assessment Sheet)
	ogram Management Operations	Directorate/Program Managem	nent Division/TALMEC Infrastructure (formerly TAC-COM Modernization)
2A Description			
2C Instification		))	(5)
2C Justification			
		(b) (	(5)
2D Funding for FY 2019 - 2023	(\$K):		
Appropriation/Fee Account	PPA Level 1	PPA Level 2	FY 2019 FY 2020 FY 2021 FY 2022 FY 2023
USBP-INV (1101AAX00)	Border Security Operations	AB03 (500 O&S) - Pay	
USBP-INV (1101AAX00)	Infrastructure and Support	AB01 (530 O&S) - Non-Pay	
USBP-INV (1101AAX00)	Infrastructure and Support	AB20 (560 PC&I) - Non-Pay	
		Total	
		Number of FTE	
2E Requirement for FY 2020-20	024 (\$K)		
	024 (\$K) PPA Level 1	PPA Level 2	FY 2020 FY 2021 FY 2022 FY 2023 FY 202
	PPA Level 1		FY 2020         FY 2021         FY 2022         FY 2023         FY 202           \$-
Appropriation/Fee Account		PPA Level 2	\$- \$- \$- \$-
	PPA Level 1 Border Security Operations	PPA Level 2 O&S	

FY20-24--RAP--RAP Worksheet Green Sheet--USBP--TALMEC USBP--11-20-17.xlsx for Printed Item: 1926 (Attachment 2 of 20)

RAP Worksheet--PMOD


TAL	MEC USBP				FY 2020	FY 2021	FY 2022	FY 2023	FY 2024
Progra	um Manager <sup>(b)(6);</sup> (b)(7)(C)			Total PC&I Request (\$K)	-	-	-	-	-
	: (b)(6); (b)(7)(C)			Total O&S Request (SK)		_	-	-	-
	(0)(0), (0)(7)(C)								
Date				Total Gov. FTE Request					
Add ro	ows as needed								
		nds, so examples: a.) 1 = \$1,000 b.) 15 = \$15,00	$(0, c) 223 = \$223 000 d \ 30 015 = \$3$	0 015 000					
	this folder (RAP Worksheet, and Green Sheet) to		(b)(6); (b)(7)(C)	0,010,000					
	the folder (in a formelicet) and direct preety to								
			Above-Baseline/ Enhancement Request Needed if Not		FY 2020 (\$K)	FY 2021 (\$K)	FY 2022 (\$K)	FY 2023 (\$K)	FY 2024 (\$K)
РРА	Description of Requirement	Comments or Assumptions		Pay or Non-Pay					
PC&I									
PC&I									
PC&I									
PC&I PC&I									
PC&I									
PC&I									
PC&I									
PC&I									
Total I	PC&I Request				<b>\$</b> -	<b>.</b> \$-	- \$-	<b>\$</b> -	\$
O&S									
0&S									
0&S									
0&S									
0&S 0&S									
0&S									
0&S									
0&S									
	D&S Request				<b>\$</b> -	. <b>S</b>	- <u></u> \$-	<b>\$</b> -	\$

		USBP RAP FY	(20-24					
	"Gree	en Sheet" (Program Base		ment Sheet)				
1A Program Name U	SBP/Program Management Operations							
2A Description		<u> </u>						
2C Justification								
20 Justification								
2D Funding for FY 2019	- 2023 (\$K):							
Appropriation/Fee Acco	ount PPA Level 1	PPA Level 2	FY 2019	FY 2020	FY 2021	FY 2022	FY 2023	
USBP-INV (1101AA	X00) Border Security Operations	AB03 (500 O&S) - Pay		/1	$\sim$ /			
USBP-INV (1101AA		AB01 (530 O&S) - Non-Pay				$ \leq $		
USBP-INV (1101AA	X00) Infrastructure and Support	AB20 (560 PC&I) - Non-Pay		(b)				
		Total						
		Number of FTE						
2E Requirement for FY				[				
Appropriation/Fee Acco		PPA Level 2		FY 2020	FY 2021	FY 2022	FY 2023	FY 2024
USBP-INV (1101AA	, J 1	O&S		<u>\$</u> -	\$ -	\$ -	\$ -	\$ -
USBP-INV (1101AA	X00) Infrastructure and Support	PC&I		<u>\$</u> -	<u>\$</u> -	Ş -		\$ -
		Total		<u>\$</u> -	<b>\$</b> -	<b>\$</b> -	<b>\$</b> -	<b>\$</b> -
		Number of FTE		-	-	-	-	-

### FY20-24--RAP--RAP Worksheet Green Sheet--USBP--UGS and I-UGS--11-20-17.xlsx for Printed Item: 1926 (Attachment 3 of 20)

RAP Worksheet--PMOD

	(b)(7)(E)	????			FY 2020	FY 2021	FY 2022	FY 2023	FY 2024
Progr	am Manager: (b)(6); (b)(7)(C)			Total PC&I Request (SK)	-	-	-	-	-
	3: (b)(6); (b)(7)(C)			Total O&S Request (SK)	-	-	-	-	-
Date				Total Gov. FTE Request					
Date				Iotal Gov. III Inquest					
	ows as needed								
		ads, so examples: a.) $1 = \$1,000$ b.) $15 = \$15,000$ c.) $223 = \$$	223,000 d.) 30,015 =	\$30,015,000					
Emai	l this folder (RAP Worksheet, and Green Sheet) to	(b)(	6); (b)(7)(C)						
РРА	Description of Requirement	Comments or Assumptions	Funded? (Yes/No)	Pay or Non-Pay	FY 2020 (\$K)	FY 2021 (\$K)	FY 2022 (\$K)	FY 2023 (\$K)	FY 2024 (\$K)
PC&I PC&I									
PC&I									
PC&I									
PC&I									
PC&I									
PC&I									
PC&I									
PC&I									
	PC&I Request				\$	- <b>\$</b> -	- \$-	<b>\$</b> -	<b>\$</b> -
0&S									
0&S 0&S									
0&S									
0&S									
0&S									
0&S									
0&S									
0&S									
Total	O&S Request				\$	- <b>\$</b> -	- \$-	<b>\$</b> -	\$



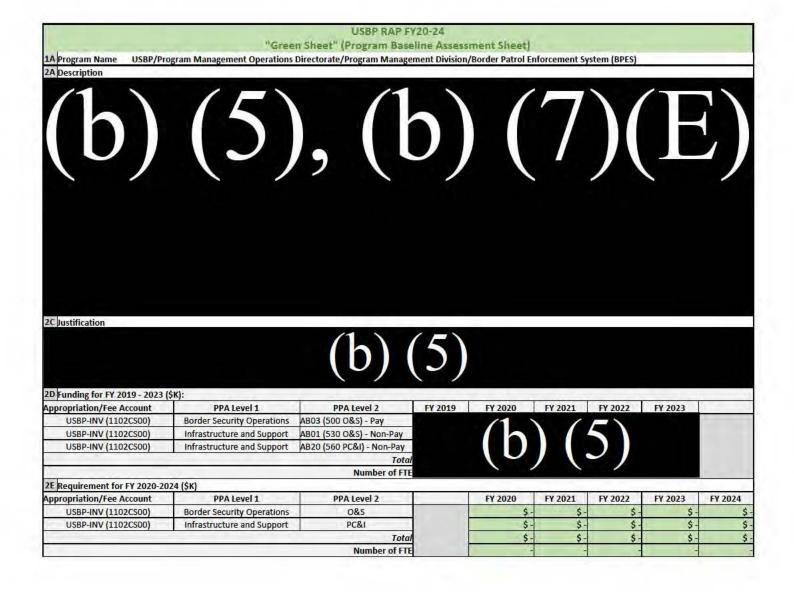
FY20-24--RAP--RAP Worksheet Green Sheet--USBP-INV--Block 1 Maintenance--11-20-17.xlsx for Printed Item: 1926 (Attachment 4 of 20) RAP Worksheet--PMOD

Block 1 Maintenance				FY 2020	FY 2021	FY 2022	FY 2023	FY 2024
Program Manager:			Total PC&I Request (SK)	-	-	-	-	-
APMB:			Total O&S Request (SK)		-	-	-	-
Date			Total Gov. FTE Request					
Add rows as needed								
Remember, you are entering your numbers in	n Thousands, so examples: a.) 1 = \$1,000 b.) 15 = \$15,	000 c.) 223 = \$223.000 d.) 30.015 = \$3	0.015.000					
Email this folder (RAP Worksheet, and Green		(b)(6); (b)(7)(C)	-,,					
PPA Description of Requirement	Comments or Assumptions	Above-Baseline/ Enhancement Request Needed if Not	Pay or Non-Pay	FY 2020 (\$K)	FY 2021 (\$K)	FY 2022 (\$K)	FY 2023 (\$K)	FY 2024 (\$K)
PC&I	Comments of Assumptions	Funded? (Tes/No)	ray of Non-ray					
PC&I								
PC&I								
PC&I								
PC&I								
PC&I								
PC&I								
PC&I								
PC&I								
Total PC&I Request				\$	- <b>\$</b> -	\$- \$-	<b>\$</b> -	\$
0&S								
0&S								
O&S								
O&S								
O&S								
0&S								
0&S								
O&S								
O&S								
Total O&S Request				\$	- <b>\$</b> -	<b>. . .</b>	<b>\$</b> -	\$

	"Gree	USBP RAP FY20- n Sheet" (Program Baseline					
1A Program Name USBP/Pro		Directorate/Program Managemen		ance			
2A Description	<b>0 0 1</b>		,				
	(5)	5), (b	(7)	<u>/)(</u>	E	)	
2C Justification 2D Funding for FY 2019 - 2023 (	éw1.	(b) (5)					
Appropriation/Fee Account	PPA Level 1	PPA Level 2	Y 2019 FY 2020	FY 2021	FY 2022	FY 2023	-
USBP-INV (1101AF00)	Border Security Operations	AB03 (500 O&S) - Pay	11 \	1	->		
USBP-INV (1101AF00)	Infrastructure and Support	AB01 (530 O&S) - Non-Pay				-	
USBP-INV (1101AF00)	Infrastructure and Support	AB20 (560 PC&I) - Non-Pay					
		Tota					
		Number of FT	· /		/		
E Requirement for FY 2020-20	24 (\$K)						
ppropriation/Fee Account	PPA Level 1	PPA Level 2	FY 2020	FY 2021	FY 2022	FY 2023	FY 2024
USBP-INV (1101AF00)	Border Security Operations	O&S	\$-	\$-	\$-	\$-	
USBP-INV (1101AF00)	Infrastructure and Support	PC&I	\$-	\$-	\$-	\$-	
		Total	Ş-	\$-	\$-	\$-	
		Number of FTE		1	- T-	-	

RAP Worksheet--PMOD

order Patrol Enforcement System (BPES)		FY 2020	FY 2021	FY 2022	FY 2023	FY 2024
ogram Manager: <sup>(b)(6)</sup> ; (b)(7)(C)	Total PC&I Request (\$K)	_	-	-	-	-
MB: (b/6): (b/7)(C)	Total O&S Request (\$K)	-	-	-	-	-
te	Total Gov. FTE Request					
ld rows as needed						
emember, you are entering your numbers in Thousands, so examples: a) $1 = \$1,000$ b) $15 = \$15,000$ c) $223 = \$223,000$ d) $30,015 = \$15,000$ c) $223 = \$223,000$ d) $30,015 = \$15,000$ c) c) c) c) a + \\$15,000 c) c) c) a + \\$15,000 c) c) c) a + \\$15,000 c) c) c) a + \\$15,0000 c) +	\$30,015,000					
nail this folder (RAP Worksheet, and Green Sheet) to (b)(6); (b)(7)(C)						
Above-Baseline/ Enhancement Requ Needed if Not		FY 2020 (\$K)	FY 2021 (\$K)	FY 2022 (\$K)	FY 2023 (\$K)	FY 2024 (\$K)
PA Description of Requirement Comments or Assumptions Funded? (Yes/No)	Pay or Non-Pay					
&						
&						
&						
18						
18						
18						
tal PC&I Request		<b>\$</b> -	\$ -	\$ -	<b>\$</b> -	\$
45						
45						
\S						
24S						
45						
<u>k</u> S						
28						
28						
kS tal Q&S Request		<u></u> 8-	<u></u>		<u>\$</u> -	<u> </u>



RAP Worksheet--PMOD

Cro	ss Border Tunnel Threat (CBTT)				FY 2020	FY 2021	FY 2022	FY 2023	FY 2024
Progra	am Manager:			Total PC&I Request (\$K)	-	-	-	-	-
APMB	:			Total O&S Request (\$K)	-	-	-	-	-
Date				Total Gov. FTE Request					
Dutte				Total dow 112 not dest					
Add ro	ows as needed								
Reme	mber, you are entering your numbers in Thousar	nds, so examples: a.) 1 = \$1,000 b.) 15 = \$15,000 c.) 223 =	= \$223,000 d.) 30,015 = \$3	0,015,000					
	this folder (RAP Worksheet, and Green Sheet) to		b)(6);(b)(7)(C)						
			Above-Baseline/ Enhancement Request Needed if Not		FY 2020 (\$K)	FY 2021 (\$K)	FY 2022 (\$K)	FY 2023 (\$K)	FY 2024 (\$K)
	Description of Requirement	Comments or Assumptions	Funded? (Yes/No)	Pay or Non-Pay					
PC&I PC&I									
PC&I									
PC&I									
PC&I									
PC&I									
PC&I									
PC&I									
PC&I									
	PC&I Request				\$- \$-	• <b>\$</b> -	- <b>\$</b> -	· \$-	<b>\$</b> -
0&S 0&S									
0&S									
0&S									
0&S									
O&S									
O&S									
O&S									
O&S									
Total	O&S Request				<b>\$</b> -	. <b>\$</b> -	- \$-	· \$-	\$-

Page 22 of  $890^{1}$ 

USBP RAP FY20-24 "Green Sheet" (Program Baseline Assessment Sheet) 1A Program Name USBP/Program Management Operations Directorate/Program Management Division/Cross Border Tunnel Threat (CBTT) 2A Description								
(b)(5),(b)(7)(E)								
(b)(5)								
2D Funding for FY 2019 - 2023 (	·							
Appropriation/Fee Account	PPA Level 1	PPA Level 2	FY 2019	FY 2020	FY 2021	FY 2022	FY 2023	
USBP-INV (1101CL00)	Border Security Operations	AB03 (500 O&S) - Pay		<b>(1</b> )	$\mathbf{N}$			
USBP-INV (1101CL00)	Infrastructure and Support	AB01 (530 O&S) - Non-Pay						
USBP-INV (1101CL00)	Infrastructure and Support	AB20 (560 PC&I) - Non-Pay						
Total								
		Number of FTE						
2E Requirement for FY 2020-20	24 (SK)							
Appropriation/Fee Account	PPA Level 1	PPA Level 2		FY 2020	FY 2021	FY 2022	FY 2023	FY 2024
USBP-INV (1101CL00)	Border Security Operations	O&S		\$ -	\$ -	\$ -	<b>\$</b> -	<b>\$</b> -
USBP-INV (1101CL00)	Infrastructure and Support	PC&I		\$ -	\$ -	\$ -	\$ -	\$ -
Total				<b>\$</b> -	<b>\$</b> -	<b>\$</b> -	<b>\$</b> -	\$ -
		Number of FTE		-	-	-	-	-

FY20-24--RAP--RAP Worksheet Green Sheet--USBP-INV--Facilities--11-20-17.xlsx for Printed Item: 1926 (Attachment 7 of 20)

Facilities				FY 2020	FY 2021	FY 2022	FY 2023	FY 2024
Program Manager:			Total PC&I Request (\$K)	-	-	-	-	-
APMB:			Total O&S Request (\$K)	-	-	-	-	-
Date			Total Gov. FTE Request					
			Total GOV. FIE Request					
Add rows as needed								
	nds, so examples: a.) 1 = \$1,000 b.) 15 = \$15,000 c.) 223 =	\$223 000 d) 30 015 = \$3	0 015 000					
Email this folder (RAP Worksheet, and Green Sheet) to		p)(6);(b)(7)(C)	0,010,000					
		Above-Baseline/ Enhancement Request		FY 2020 (\$K)	FY 2021 (\$K)	FY 2022 (\$K)	FY 2023 (\$K)	FY 2024 (\$K)
		Needed if Not			(*,	(*,		( ,
PPA Description of Requirement PC&I	Comments or Assumptions	Funded? (Yes/No)	Pay or Non-Pay					
PC&I								
PC&I								
PC&I								
PC&I								
PC&I								
PC&I								
PC&I								
PC&I								
Total PC&I Request				<b>\$</b> -	<b>\$</b> -	\$ -	<b>\$</b> -	<b>\$</b> -
O&S								
0&S								
0&S								
0&S								
O&S								
0&S								
0&S								
0&S								
0&S								
Total O&S Request				<b>\$</b> -	<b>\$</b> -	<u> </u>	<b>\$</b> -	<b>\$</b> -

			00 04					
	11C	USBP RAP FY		mont Choot)				
14 D J JI JIGDD /D		n Sheet" (Program Base						
	ogram Management Operations	Directorate/Program Manager	nent Division/	Facilities				
2A Description								
2C Justification								
2D Funding for FY 2019 - 2023	(SK):							
2D Funding for FY 2019 - 2023 Appropriation/Fee Account	(SK): PPA Level 1	PPA Level 2	FY 2019	FY 2020	FY 2021	FY 2022	FY 2023	
		<b>PPA Level 2</b> AB03 (500 O&S) - Pay	FY 2019	FY 2020	FY 2021	FY 2022	FY 2023	
Appropriation/Fee Account	PPA Level 1		FY 2019	FY 2020	FY 2021	FY 2022	FY 2023	
Appropriation/Fee Account USBP-INV (110000MB)	PPA Level 1 Border Security Operations	AB03 (500 O&S) - Pay	FY 2019	FY 2020	FY 2021	FY 2022	FY 2023	
Appropriation/Fee Account USBP-INV (110000MB) USBP-INV (110000MB)	PPA Level 1           Border Security Operations           Infrastructure and Support	AB03 (500 O&S) - Pay AB01 (530 O&S) - Non-Pay	FY 2019 5 -	FY 2020 8 -	FY 2021 5 -	FY 2022 S -	FY 2023 8 -	
Appropriation/Fee Account USBP-INV (110000MB) USBP-INV (110000MB)	PPA Level 1           Border Security Operations           Infrastructure and Support	AB03 (500 O&S) - Pay AB01 (530 O&S) - Non-Pay AB20 (560 PC&I) - Non-Pay						
Appropriation/Fee Account USBP-INV (110000MB) USBP-INV (110000MB)	PPA Level 1 Border Security Operations Infrastructure and Support Infrastructure and Support	AB03 (500 O&S) - Pay AB01 (530 O&S) - Non-Pay AB20 (560 PC&I) - Non-Pay <b>Tota</b>						
Appropriation/Fee Account USBP-INV (110000MB) USBP-INV (110000MB) USBP-INV (110000MB)	PPA Level 1 Border Security Operations Infrastructure and Support Infrastructure and Support	AB03 (500 O&S) - Pay AB01 (530 O&S) - Non-Pay AB20 (560 PC&I) - Non-Pay <b>Tota</b>						FY 2024
Appropriation/Fee Account USBP-INV (110000MB) USBP-INV (110000MB) USBP-INV (110000MB) 2E Requirement for FY 2020-24	PPA Level 1 Border Security Operations Infrastructure and Support Infrastructure and Support 224 (SK)	AB03 (500 0&S) - Pay AB01 (530 0&S) - Non-Pay AB20 (560 PC&I) - Non-Pay <b>Total</b> Number of FTE		<u> </u>	\$ -	\$-	\$-	FY 2024
Appropriation/Fee Account USBP-INV (110000MB) USBP-INV (110000MB) USBP-INV (110000MB) 2E Requirement for FY 2020-24 Appropriation/Fee Account	PPA Level 1 Border Security Operations Infrastructure and Support Infrastructure and Support 224 (SK) PPA Level 1	AB03 (500 0&S) - Pay AB01 (530 0&S) - Non-Pay AB20 (560 PC&I) - Non-Pay <b>Tota</b> Number of FTE PPA Level 2		S - FY 2020	S - FY 2021	S - FY 2022	\$ - FY 2023	
Appropriation/Fee Account USBP-INV (110000MB) USBP-INV (110000MB) USBP-INV (110000MB) 2E Requirement for FY 2020-24 Appropriation/Fee Account USBP-INV (110000MB)	PPA Level 1 Border Security Operations Infrastructure and Support Infrastructure and Support 224 (SK) PPA Level 1 Border Security Operations	AB03 (500 0&S) - Pay AB01 (530 0&S) - Non-Pay AB20 (560 PC&I) - Non-Pay <b>Tota</b> <b>Number of FTE</b> <b>PPA Level 2</b> O&S		\$ - FY 2020 \$ -	\$ - FY 2021 \$ -	S - FY 2022 S -	\$ - FY 2023 \$ -	\$ -

	(b)(7)(E)				FY 2020	FY 2021	FY 2022	FY 2023	FY 2024
							-		
Progra	m Manager:			Total PC&I Request (SK)		-	-		-
APMB	:			Total O&S Request (\$K)	-	-	-	-	-
Date				Total Gov. FTE Request					
	ws as needed								
		ads, so examples: a.) 1 = \$1,000 b.) 15 = \$15,000 c.) 22		0,015,000					
Email	this folder (RAP Worksheet, and Green Sheet) to		(b)(6);(b)(7)(C)						
DDA	Description of Requirement	Comments or Assumptions	Above-Baseline/ Enhancement Request Needed if Not Funded? (Yes/No)	Pay or Non-Pay	FY 2020 (\$K)	FY 2021 (\$K)	FY 2022 (\$K)	FY 2023 (\$K)	FY 2024 (\$K)
PC&I	Description of Requirement		runded? (Tes/NO)	ray of Non-ray					
PC&I									
PC&I									
PC&I									
PC&I									
PC&I									
PC&I PC&I									
PC&I									
	PC&I Request				<b>S</b> -	\$ -	\$ -	<u> </u>	\$ -
0&S	······				· · ·				
0&S									
0&S									
0&S									
O&S									
0&S									
0&S 0&S									
0&S									
	D&S Request	I			<u>\$</u> -	<u> </u>	S-	<u>\$-</u>	Ś.

		USBP RAP FY Sheet" (Program Basel	ine Assessn					
	am Management Operations D	irectorate/Program Managem	ent	(b) $(7)(E)$				
2A Description								
	(b)	(5), (b	)(7	7)(E				
2C Justification								
		(b)(:	5)					
2D Funding for FY 2019 - 2023 (\$K	):							
Appropriation/Fee Account	PPA Level 1	PPA Level 2	FY 2019	FY 2020	FY 2021	FY 2022	FY 2023	
JSBP - INV (Mobile Surveillance - 1101AI00)	Border Security Operations	AB03 (500 O&S) - Pay		11	. /	->		
JSBP - INV (Mobile Surveillance - 1101Al00)	Infrastructure and Support	AB01 (530 O&S) - Non-Pay		1h		4		
ISBP - INV (Mobile Surveillance - 11010300)	Infrastructure and Support	AB20 (560 PC&I) - Non-Pay						
		Total						
	1 Maria M	Number of FTE			-			_
2E Requirement for FY 2020-2024	(\$K)							
Appropriation/Fee Account	PPA Level 1	PPA Level 2		FY 2020	FY 2021	FY 2022	FY 2023	FY 2024
SBP - INV (Mobile Surveillance - 1101Al00)	Border Security Operations	O&S		\$-	\$-	\$-	\$-	
ISBP - INV (Mobile Surveillance - 1101AI00)	Infrastructure and Support	PC&I		\$-	\$-	\$-	\$-	
		Total		\$-	\$-	\$-	\$-	-
1		Number of FTE		-	-			

FY20-24--RAP--RAP Worksheet Green Sheet--USBP-INV--Mobile Surveillance--11-20-17.xlsx for Printed Item: 1926 (Attachment 9 of 20) RAP Worksheet--PMOD

(b) (7)(E)				FY 2020	FY 2021	FY 2022	FY 2023	FY 2024
				-	-	_	-	-
Program Manager:			Total PC&I Request (\$K)					
APMB:			Total O&S Request (\$K)	-	-	-	-	-
Date			Total Gov. FTE Request					
Add rows as needed								
Remember, you are entering your numbers in	n Thousands, so examples: a.) $1 = \$1,000$ b.) $15 = \$15,00$	00 c.) 223 = \$223,000 d.) 30,015 = \$3	0,015,000					
Email this folder (RAP Worksheet, and Green	Sheet) to	(b)(6);(b)(7)(C)						
		Above-Baseline/ Enhancement Request		FY 2020 (\$K)	EV 2021 (¢K)	FY 2022 (\$K)	EV 2022 (¢K)	EV 2024 (¢K)
		Needed if Not		ΓΙ 2020 (φΝ)	ΓΙ 2021 (φΚ)	FT 2022 (\$R)	ΓΙ 2023 (φΚ)	ΓΙ 2024 (φΝ)
PPA Description of Requirement	Comments or Assumptions		Pay or Non-Pay					
PC&I								
PC&I								
PC&I								
PC&I								
PC&I								
PC&I								
PC&I PC&I								
PC&I								
rcæi Fotal PC&I Request				<u></u> \$-	S	- <u></u> \$-	\$-	¢
O&S				3-	3	3.	ə-	ð-
0&S								
0&S								
0&S								
0&S								
O&S								
O&S								
O&S								
O&S								
Total O&S Request				<b>\$</b> -	\$	- <b>S</b> -	<b>\$</b> -	<b>\$</b> -

1A Program Name	"Gree	USBP RAP I n Sheet" (Program Bas		nt Sheet)				
2A Description								-
	(5)	), (1	b)	(	7	)(	Ē	:)
2C Justification	) (5	) (1		(5	$\langle \rangle$		)	
2D Funding for FY 2019 - 2023 (5		), (I	))	( /		(E	)	
		PPA Level 2	-	FY 2020	FY 2021	FY 2022	FY 2023	
2D Funding for FY 2019 - 2023 (	\$K):		-		-		)	
2D Funding for FY 2019 - 2023 ( Appropriation/Fee Account USBP-INV (11010300)	\$K): PPA Level 1 Border Security Operations	PPA Level 2 AB03 (500 O&S) - Pay	-		-		)	
2D Funding for FY 2019 - 2023 ( Appropriation/Fee Account USBP-INV (11010300) USBP-INV (11010300)	\$K): PPA Level 1	PPA Level 2 AB03 (500 O&S) - Pay AB01 (530 O&S) - Non-Pay	-		-		)	
2D Funding for FY 2019 - 2023 ( Appropriation/Fee Account USBP-INV (11010300)	\$K): PPA Level 1 Border Security Operations Infrastructure and Support	PPA Level 2 AB03 (500 O&S) - Pay	FY 2019		-		)	
2D Funding for FY 2019 - 2023 ( Appropriation/Fee Account USBP-INV (11010300) USBP-INV (11010300)	\$K): PPA Level 1 Border Security Operations Infrastructure and Support	PPA Level 2 AB03 (500 O&S) - Pay AB01 (530 O&S) - Non-Pay AB20 (560 PC&I) - Non-Pay	FY 2019		-		)	
2D Funding for FY 2019 - 2023 (S Appropriation/Fee Account USBP-INV (11010300) USBP-INV (11010300) USBP-INV (11010300)	SK): PPA Level 1 Border Security Operations Infrastructure and Support Infrastructure and Support	PPA Level 2 AB03 (500 0&S) - Pay AB01 (530 0&S) - Non-Pay AB20 (560 PC&I) - Non-Pay Toto	FY 2019		-		)	
2D Funding for FY 2019 - 2023 ( Appropriation/Fee Account USBP-INV (11010300) USBP-INV (11010300) USBP-INV (11010300) 2E Requirement for FY 2020-20	SK): PPA Level 1 Border Security Operations Infrastructure and Support Infrastructure and Support 24 (SK)	PPA Level 2 AB03 (500 O&S) - Pay AB01 (530 O&S) - Non-Pay AB20 (560 PC&I) - Non-Pay Toto Number of FT	FY 2019	FY 2020	FY 2021	FY 2022 5)	FY 2023	FY 2024
2D Funding for FY 2019 - 2023 (S Appropriation/Fee Account USBP-INV (11010300) USBP-INV (11010300) USBP-INV (11010300) 2E Requirement for FY 2020-20 Appropriation/Fee Account	SK):         PPA Level 1         Border Security Operations         Infrastructure and Support         Infrastructure and Support         24 (\$K)         PPA Level 1	PPA Level 2 AB03 (500 O&S) - Pay AB01 (530 O&S) - Non-Pay AB20 (560 PC&I) - Non-Pay Toto Number of FT PPA Level 2	FY 2019	FY 2020 (b) FY 2020	-		)	FY 2024
2D Funding for FY 2019 - 2023 (S Appropriation/Fee Account USBP-INV (11010300) USBP-INV (11010300) USBP-INV (11010300) 2E Requirement for FY 2020-20 Appropriation/Fee Account USBP-INV (11010300)	5K): PPA Level 1 Border Security Operations Infrastructure and Support Infrastructure and Support 24 (\$K) PPA Level 1 Border Security Operations	PPA Level 2           AB03 (500 0&S) - Pay           AB01 (530 0&S) - Non-Pay           AB20 (560 PC&I) - Non-Pay           Tota           Number of FT           PPA Level 2           0&S	FY 2019	FY 2020 (b) FY 2020 S -	FY 2021	FY 2022 5) FY 2022 \$-	FY 2023	FY 2024 \$
2D Funding for FY 2019 - 2023 (S Appropriation/Fee Account USBP-INV (11010300) USBP-INV (11010300) USBP-INV (11010300) 2E Requirement for FY 2020-20 Appropriation/Fee Account	SK):         PPA Level 1         Border Security Operations         Infrastructure and Support         Infrastructure and Support         24 (\$K)         PPA Level 1	PPA Level 2 AB03 (500 O&S) - Pay AB01 (530 O&S) - Non-Pay AB20 (560 PC&I) - Non-Pay Toto Number of FT PPA Level 2	FY 2019	FY 2020 (b) FY 2020	FY 2021	FY 2022 5)	FY 2023	FY 2024 \$ \$ \$

FY20-24--RAP--RAP Worksheet Green Sheet--USBP-INV--MSC--11-21-17.xlsx for Printed Item: 1926 (Attachment 10 of 20)

(b) (7)(E)				FY 2020	FY 2021	FY 2022	FY 2023	FY 2024
Program Manager:			Total PC&I Request (\$K)	-	-	-	-	-
APMB:			Total O&S Request (\$K)	-	-	-	-	-
Date			Total Gov. FTE Request					
			· · · ·					
Add rows as needed								
Remember, you are entering your numbers in Thousar	nds, so examples: a.) 1 = \$1,000 b.) 15 = \$15,000 c.) 223 = \$2	23,000 d.) 30,015 = \$3	0,015,000					
Email this folder (RAP Worksheet, and Green Sheet) to	(b)	(6);(b)(7)(C)						
		Above-Baseline/ Enhancement Request Needed if Not		FY 2020 (\$K)	FY 2021 (\$K)	FY 2022 (\$K)	FY 2023 (\$K)	FY 2024 (\$K)
PPA Description of Requirement PC&I	Comments or Assumptions	Funded? (Yes/No)	Pay or Non-Pay					
PC&I								
PC&I								
PC&I								
PC&I								
PC&I								
PC&I								
PC&I								
PC&I								
Total PC&I Request				<u> </u>	<b>\$</b> -	<b>\$</b> -	<b>\$</b> -	<b>\$</b> -
O&S								
0&S								
0&S								
0&S								
0&S								
0&S								
0&S								
0&S								
0&S								
Total O&S Request				<b>\$</b> -	<b>\$</b> -	<b>S</b> -	<b>\$</b> -	<b>\$</b> -

1A Program Name USBP/Pr	"Gree	USBP RAP F n Sheet" (Program Base Directorate/Program Manage	line Assess		(7)(E)	ĩ		
2A Description	oprominingement operations	Directorate/Troprant Manabe	inche Division	(0)	()(L)	/		
	(b) (	(5), (b)	$\mathbf{b}$ ) (	(7)(	$(\mathbf{E})$			
2C Justification								
		(b) (	5)					
2D Funding for FY 2019 - 2023	(\$K):							
Appropriation/Fee Account	PPA Level 1	PPA Level 2	FY 2019	FY 2020	FY 2021	FY 2022	FY 2023	
USBP-INV (1101AT00)	Border Security Operations	AB03 (500 O&S) - Pay		11	1			
USBP-INV (1101AT00)	Infrastructure and Support	AB01 (530 O&S) - Non-Pay						
USBP-INV (1101AT00)	Infrastructure and Support	AB20 (560 PC&I) - Non-Pay						
		Tota						
		Number of FTE						
2E Requirement for FY 2020-20	024 (\$K)				~	~ · · ·	o	210
Appropriation/Fee Account	PPA Level 1	PPA Level 2		FY 2020	FY 2021	FY 2022	FY 2023	FY 2024
USBP-INV (1101AT00)	Border Security Operations	O&S		\$-	\$-	\$-	\$-	\$
USBP-INV (1101AT00)	Infrastructure and Support	PC&I	l. i	\$-	\$-	\$-	\$-	\$
		Total		\$-	\$-	\$-	\$-	\$
		Number of FTE	1	-			÷	

FY20-24--RAP--RAP Worksheet Green Sheet--USBP-INV--MVSS--11-20-17.xlsx for Printed Item: 1926 (Attachment 11 of 20)

Phil       Total 08 Seques(8)       Image: 100 minimum measure of the sequest	(b) (7)(E)				FY 2020	FY 2021	FY 2022	FY 2023	FY 2024
$ \begin{array}{c c c c c c c c c c c c c c c c c c c $	Program Manager:			Total PC&I Request (\$K)	-	-	-	-	-
Intermet Int	APMB:			Total O&S Request (SK)	-	-	-	-	-
All services and each of the services and each				-					
teneretering your numbers in Thousak so examples: a) 1 = \$1,000 b) 15 = \$15,000 c) 223 = \$223.000 d) 30,015 = \$30,015,000 (b) (b) (b) (b) (b) (b) (b) (b) (b) (b)				TOTAL GOV. FIE MEQUEST					
teneretering your numbers in Thousak so examples: a) 1 = \$1,000 b) 15 = \$15,000 c) 223 = \$223.000 d) 30,015 = \$30,015,000 (b) (b) (b) (b) (b) (b) (b) (b) (b) (b)	Add rows as needed								
Image: the folder (RAP Worksheet, and Green Sheet) to the standing of Requirement (RAP Worksheet, and Green Sheet) to the standing of Requirement (RAP Worksheet, and Green Sheet) to the standing of Requirement (RAP Worksheet, and Green Sheet) to the standing of Requirement (RAP Worksheet, and Green Sheet) to the standing of Requirement (RAP Worksheet, and Green Sheet) to the standing of Requirement (RAP Worksheet, and Green Sheet) to the standing of Requirement (RAP Worksheet, and Green Sheet) to the standing of Requirement (RAP Worksheet, and Green Sheet) to the standing of Requirement (RAP Worksheet, and Green Sheet) to the standing of Requirement (RAP Worksheet, and Green Sheet) to the standing of Requirement (RAP Worksheet, and Green Sheet) to the standing of Requirement (RAP Worksheet, and Green Sheet) to the standing of Requirement (RAP Worksheet, and Green Sheet) to the standing of Requirement (RAP Worksheet, and Green Sheet) to the standing of Requirement (RAP Worksheet, and Green Sheet) to the standing of Requirement (RAP Worksheet, and Green Sheet) to the standing of Requirement (RAP Worksheet, and Green Sheet) to the standing of Requirement (RAP Worksheet, and Green Sheet) to the standing of RAP Worksheet, and Green Sheet (RAP Worksheet, and Green Sheet) to the standing of RAP Worksheet, and Green Sheet (RAP Worksheet, and Green Sheet) to the standing of RAP Worksheet, and Green Sheet (RAP Worksheet, and Green Sheet) to the standing of RAP Worksheet, and Green Sheet (RAP Worksheet, and Green Sheet) to the standing of RAP Worksheet, and Green Sheet (RAP Worksheet, and Green Sheet) to the standing of RAP Worksheet, and Green Sheet (RAP Worksheet, and Green Sheet) to the standing of RAP Worksheet, and Green Sheet (RAP Worksheet, and Green Sheet) to the standing of RAP Worksheet, and Green Sheet (RAP Worksheet, and Green Sheet) to the standing of RAP Worksheet, and Green Sheet (RAP Worksheet, and Green Sheet) to the standing of RAP Worksheet, and Green Sheet (RAP Worksheet,		nds so examples: $a = 1 = 1000 \text{ b} = 15 = 15000 \text{ c} = 223 = 52$	(23,000, d) 30,015 = \$3	0 015 000					
by-specified of Requirement comment of Assumptionby-specified of Requirement Requirement Requirement Requirement Requirement Requirement 				0,010,000					
Properties         Properint         Properint         Properiti	Email this folder (KAP worksheet, and Green Sheet) to	(0)	$(\mathbf{O}),(\mathbf{D})(\mathbf{V})(\mathbf{O})$						
CAIImage: sector of the sector of			Enhancement Request Needed if Not		FY 2020 (\$K)	FY 2021 (\$K)	FY 2022 (\$K)	FY 2023 (\$K)	FY 2024 (\$K)
CAIImage: sector of the sector of	PPA Description of Requirement	Comments or Assumptions	Funded? (Yes/No)	Pay or Non-Pay					
CALSecond </td <td>PC&amp;I</td> <td></td> <td></td> <td></td> <td></td> <td></td> <td></td> <td></td> <td></td>	PC&I								
CA CA CA CA 	PC&I								
CA CA CA CA CA CACA <td>PC&amp;I</td> <td></td> <td></td> <td></td> <td></td> <td></td> <td></td> <td></td> <td></td>	PC&I								
CALImage: sector of the sector of	PC&I								
CA CA CA CACA 	PC&I								
CAImage: constraint of the system									
CALCalCa	PC&I								
And betweenAnd betweenAnd betweenAnd betweenAnd betweenAnd between0.650.6									
0.029.039.049.									
ASImage: Sector of the sector of					Ş -	Ş -	Ş -	<b>\$</b> -	<b>\$</b> -
0.029.039.049.									
0.6.5         Image: Constraint of the system of the s									
0.6.5         Image: Constraint of the system         Image: Consthe system         I									
0.62         0.63         0.64         0.66 <th0.66< th="">         0.66         0.66         <th0< td=""><td></td><td></td><td></td><td></td><td></td><td></td><td></td><td></td><td></td></th0<></th0.66<>									
0x5         0x1         0x1 <td></td> <td></td> <td></td> <td></td> <td></td> <td></td> <td></td> <td></td> <td></td>									
88									
		·							
otal b&S Request S- S- S- S- S- S- S-	U&S Total Q&S Request	1			<u>^</u>				<u>^</u>

			100.04					
	110	USBP RAP FY						
		n Sheet" (Program Base						
¥	ogram Management Operations	Directorate/Program Manage	ment Division/		b) (7)(E)			
A Description								
(b) (5), (b) (7)(E)								
2C Justification								
	(b)(5)							
2D Funding for FY 2019 - 2023	(SK):							
Appropriation/Fee Account	PPA Level 1	PPA Level 2	FY 2019	FY 2020	FY 2021	FY 2022	FY 2023	
USBP-INV (1101DB00)	Border Security Operations	AB03 (500 O&S) - Pay						
USBP-INV (1101DB00)	Infrastructure and Support	AB01 (530 O&S) - Non-Pay				$\sim$		
USBP-INV (1101DB00)	Infrastructure and Support	AB20 (560 PC&I) - Non-Pay		(b)				
		Tota						
		Number of FTE						
2E Requirement for FY 2020-2								
Appropriation/Fee Account	PPA Level 1	PPA Level 2		FY 2020	FY 2021	FY 2022	FY 2023	FY 2024
USBP-INV (1101DB00)	Border Security Operations	O&S		\$ -	\$ -	\$ -	\$ -	\$ -
USBP-INV (1101DB00)	Infrastructure and Support	PC&I		\$ -	\$ -	\$ -	\$ -	\$ -
Total         S - </td								
		Number of FTE		-	-	-	-	-

### FY20-24--RAP--RAP Worksheet Green Sheet--USBP-INV--NB-RVSS--11-20-17.xlsx for Printed Item: 1926 (Attachment 12 of 20)

(b) (7)(E)				FY 2020	FY 2021	FY 2022	FY 2023	FY 2024
Program Manager:			Total PC&I Request (\$K)	-	-	-	-	-
APMB:			Total O&S Request (\$K)	-	-	-	-	-
Date			Total Gov. FTE Request					
			Iotal Gov. III Inquest			<u>.</u>		
Add rows as needed								
	Thousands, so examples: a.) 1 = \$1,000 b.) 15 = \$1	5.000 c.) 223 = \$223,000 d.) 30,015 = \$3	0.015.000					
Email this folder (RAP Worksheet, and Green Sh		(b)(6);(b)(7)(C)	-,					
		Above-Baseline/ Enhancement Request Needed if Not		FY 2020 (\$K)	FY 2021 (\$K)	FY 2022 (\$K)	FY 2023 (\$K)	FY 2024 (\$K)
PPA Description of Requirement	Comments or Assumptions	Funded? (Yes/No)	Pay or Non-Pay				, <b></b>	
PC&I						<sup> </sup>	ļ]	
PC&I PC&I							<u>├</u> ────┘	
PC&I PC&I							ll	
PC&I						<sup> </sup>	l	
PC&I						<sup> </sup>	+	
PC&I								
PC&I								
PC&I								
Total PC&I Request				<u> </u>	<u></u>	S -	<u> </u>	<b>S</b> -
O&S				· · ·				
0&S								
0&S								
O&S								
O&S								
0&S								
0&S								
O&S								
O&S								
Total O&S Request				<b>\$</b> -	<b>\$</b> -	S -	<b>\$</b> -	<b>S</b> -

14 Decement Name		USBP RAP F n Sheet" (Program Base	line Assessn	A CONTRACTOR OF A CONTRACT OF		(h) (7)		
1A Program Name USBP/Pr 2A Description	ogram Management Operations	Directorate/Program Manage	ment Division/r	vorthern Borde	<u>.</u>	(b) (7)	(E)	,
	(b)	(5), (b	)(7	')(E	)			
2C Justification								
	(b)	) (5), (b	(7)	)(E)				
2D Funding for FY 2019 - 2023	(\$K):							
Appropriation/Fee Account	PPA Level 1	PPA Level 2	FY 2019	FY 2020	FY 2021	FY 2022	FY 2023	6
USBP-INV (1101AW00)	Border Security Operations	AB03 (500 O&S) - Pay		11	× /			9.
USBP-INV (1101AW00)	Infrastructure and Support	AB01 (530 O&S) - Non-Pay				4		
USBP-INV (1101AW00)	Infrastructure and Support	AB20 (560 PC&I) - Non-Pay						
	10 N.	Total						
		Number of FTE						
2E Requirement for FY 2020-20	024 (\$K)		7 6 - 02			a	2. A2	
Appropriation/Fee Account	PPA Level 1	PPA Level 2		FY 2020	FY 2021	FY 2022	FY 2023	FY 2024
USBP-INV (1101AW00)	Border Security Operations	O&S		\$-	\$-	\$-	\$-	
USBP-INV (1101AW00)	Infrastructure and Support	PC&I		\$-	\$-	\$-	\$-	
		Total		\$-	\$-	\$-	\$-	
		Number of FTE		-			-	

	"Gree	USBP RAP F n Sheet" (Program Base	Second Address of the second sec	ent Sheet)				
1A Program Name								
2A Description								
	(b)	(5), (b)	(7)	)(E	L)			
2C Justification	(b) (	5), (t	)(	7)	(E)	)		
2D Funding for FY 2019 - 2023 (		1 2253 22		201101				
Appropriation/Fee Account	PPA Level 1	PPA Level 2	FY 2019	FY 2020	FY 2021	FY 2022	FY 2023	
USBP-INV (11010200)	Border Security Operations	AB03 (500 O&S) - Pay		(1)				
USBP-INV (11010200)	Infrastructure and Support	AB01 (530 O&S) - Non-Pay	-8	n		$\mathbf{D}$		
USBP-INV (11010200)	Infrastructure and Support	AB20 (560 PC&I) - Non-Pay						
		Total	5					
		Number of FTE				20		
2E Requirement for FY 2020-20								
Appropriation/Fee Account	PPA Level 1	PPA Level 2		FY 2020	FY 2021	FY 2022	FY 2023	FY 2024
USBP-INV (11010200)	Border Security Operations	0&S		\$-	\$-	\$-	\$ -	\$
USBP-INV (11010200)	Infrastructure and Support	PC&I		\$-	\$-	\$-	\$-	\$-
		Total Number of FTE		\$- -	\$-	\$-	\$-	\$

### FY20-24--RAP--RAP Worksheet Green Sheet--USBP-INV--RVSS--11-20-17.xlsx for Printed Item: 1926 (Attachment 14 of 20)

(b)(7)(E)				FY 2020	FY 2021	FY 2022	FY 2023	FY 2024
					-			
Program Manager: (b)(6);(b)(7)(C)			Total PC&I Request (\$K)		-	-	-	
APMB (b)(6);(b)(7)(C)			Total O&S Request (\$K)	-	-	-	-	-
Date			Total Gov. FTE Request					
Add rows as needed								
Remember, you are entering your numbers in	n Thousands, so examples: a.) $1 = \$1,000$ b.) $15 = \$15,000$	000 c.) 223 = \$223,000 d.) 30,015 = \$3	0,015,000					
Email this folder (RAP Worksheet, and Green	Sheet) to	(b)(6);(b)(7)(C)						
		Above-Baseline/ Enhancement Request Needed if Not		FY 2020 (\$K)	FY 2021 (\$K)	FY 2022 (\$K)	FY 2023 (\$K)	FY 2024 (\$K)
PPA Description of Requirement	Comments or Assumptions	Funded? (Yes/No)	Pay or Non-Pay					
PC&I								<b> </b>
PC&I PC&I								
PC&I								
PC&I								<u> </u>
PC&I								
PC&I								
PC&I								
PC&I								
Total PC&I Request				\$	- \$	- <b>S</b> -	- \$-	\$
O&S								
0&S								
O&S								
O&S								
0&S								
0&S								ļ
O&S								<b> </b>
O&S								<b> </b>
O&S								l
Total O&S Request				\$	- \$	- <b>\$</b> -	- \$-	\$\$-

	"Gree	USBP RAP FY20-2 n Sheet" (Program Baseline		2.5	-		
1A Program Name USBP/Pro		Directorate/Program Management	the second state of the se	(b) (7)(E)			
2A Description							
	b) $(5)$	(b), (b)	) (7	)(	E	)	
2C Justification 2D Funding for FY 2019 - 2023 (	\$K):	(b) (5), (b) (	7)(E)				
Appropriation/Fee Account	PPA Level 1	PPA Level 2 FY	2019 FY 2020	FY 2021	FY 2022	FY 2023	
USBP-INV (1101AX00)	Border Security Operations	AB03 (500 O&S) - Pay	11	1	->		
USBP-INV (1101AX00)	Infrastructure and Support	AB01 (530 O&S) - Non-Pay					
USBP-INV (1101AX00)	Infrastructure and Support	AB20 (560 PC&I) - Non-Pay					
		Total					
		Number of FTE	· · ·	-	/		2
2E Requirement for FY 2020-20	24 (\$K)						
Appropriation/Fee Account	PPA Level 1	PPA Level 2	FY 2020	FY 2021	FY 2022	FY 2023	FY 2024
USBP-INV (1101AX00)	Border Security Operations	O&S	\$-	\$-	\$-	\$-	
USBP-INV (1101AX00)	Infrastructure and Support	PC&I	\$-	\$-	\$-	\$-	
		Total	\$-	\$-	\$-	\$-	
		Number of FTE		2	-	2	

### FY20-24--RAP--RAP Worksheet Green Sheet--USBP-INV--SUAS--11-20-17.xlsx for Printed Item: 1926 (Attachment 15 of 20)

	(b) (7)(E)				FY 2020	FY 2021	FY 2022	FY 2023	FY 2024
Progra	am Manager:	—		Total PC&I Request (\$K)	-	-	-	-	-
APMB	- }:			Total O&S Request (\$K)	-	-	-	-	-
Date	-			Total Gov. FTE Request					
Date				Total Gov. FIL Request					
Add ro	ows as needed								
		ands, so examples: a.) 1 = \$1,000 b.) 15 = \$15,0	000 c.) 223 = \$223.000 d.) 30.015 = \$3	80.015.000					
	l this folder (RAP Worksheet, and Green Sheet) t		(b)(6);(b)(7)(C)						
Eman	This folder (kAr worksheet, and Green sheet) t								
			Above-Baseline/ Enhancement Reques		FY 2020 (\$K)	FY 2021 (\$K)	FY 2022 (\$K)	FY 2023 (\$K)	FY 2024 (\$K)
			Needed if Not						· · · · (+· · )
	Description of Requirement	Comments or Assumptions	Funded? (Yes/No)	Pay or Non-Pay					
PC&I PC&I									<b> </b>
PC&I									
PC&I									<b> </b>
PC&I									
PC&I		-							
PC&I									
PC&I									[]
PC&I									
	PC&I Request				<b>\$</b> -	<b>\$</b> -	\$ -	<b>\$</b> -	\$ -
0&S									
0&S									
O&S									
0&S									ļ]
0&S									ļ
0&S									
0&S									l
0&S									
O&S									
Total	O&S Request				\$ -	\$ -	<b>\$</b> -	<b>S</b> -	<b>\$</b> -

USBP-INV (11010100) Border Security Operations O&S \$- \$- \$- \$-							- - )			
(b) (5), (b) (7)(E)         2C Justification         (b) (5), (b) (7)(E)         2P Funding for FY 2019 - 2023 (\$K):         Appropriation/Fee Account       PPA Level 1         PPA Level 2         FY 2019       FY 2020         USBP-INV (11010100)       Border Security Operations         MB30 (500 0&S) - Pay         USBP-INV (11010100)       Infrastructure and Support         Total         Number of FTE         2E Requirement for FY 2020-2024 (\$K)         Appropriation/Fee Account       PPA Level 1         PPA Level 2       FY 2020       FY 2021       FY 2022         V 2020-2024 (\$K)         Appropriation/Fee Account       PPA Level 1       PPA Level 2       FY 2020       FY 2021       FY 2022       FY 2023       F         2E Requirement for FY 2020-2024 (\$K)         Appropriation/Fee Account       PPA Level 1       PPA Level 2       FY 2020       FY 2021       FY 2022 <td col<="" th=""><th>2A Description</th><th>(b)(3)</th><th>5), (t</th><th></th><th>(7)</th><th></th><th></th><th></th><th></th></td>	<th>2A Description</th> <th>(b)(3)</th> <th>5), (t</th> <th></th> <th>(7)</th> <th></th> <th></th> <th></th> <th></th>	2A Description	(b)(3)	5), (t		(7)				
2C justification       (b) (5), (b) (7)(E)         2D Funding for FY 2019 - 2023 (\$K):         Appropriation/Fee Account       PPA Level 1         PPA Level 2       FY 2019         USBP-INV (11010100)       Border Security Operations         AB03 (500 0&\$s] - Pay         USBP-INV (11010100)       Infrastructure and Support         AB01 (530 0&\$s] - Non-Pay         USBP-INV (11010100)       Infrastructure and Support         AB20 (560 PC&I) - Non-Pay         Total         Number of FTE         2E         Appropriation/Fee Account         PPA Level 1         PPA Level 2         FY 2020         FY 2021         FY 2022         FY 2022         FY 2022         PA Level 1         PPA Level 2         FY 2020         FY 2021         FY 2022         FY 2023         FY 2020         FY 2021         Sold Sold Sold Sold Sold Sold Sold Sold		(b) (3)	5), (t		(7)	M	7)			
2D Funding for FY 2019 - 2023 (\$K):         Appropriation/Fee Account       PPA Level 1       PPA Level 2       FY 2019       FY 2020       FY 2021       FY 2022       FY 2023         USBP-INV (11010100)       Border Security Operations       AB03 (500 0&S) - Pay       AB01 (530 0&S) - Non-Pay       Image: Colored and Colored	2C Justification						_)			
USBP-INV (110100) Border Security Operations AB03 (500 0&\$) - Pay USBP-INV (110100) Infrastructure and Support AB01 (530 0&\$) - Non-Pay USBP-INV (110100) Infrastructure and Support AB20 (560 PC&I) - Non-Pay USBP-INV (110100) Infrastructure and Support AB20 (560 PC&I) - Non-Pay Total Number of FTE 2E Requirement for FY 2020-2024 (\$K) popropriation/Fee Account PPA Level 1 PPA Level 2 FY 2020 FY 2021 FY 2022 FY 2023 FY USBP-INV (110100) Border Security Operations O&S \$-\$, \$-\$, \$-\$, \$-\$, \$-\$, \$-\$, \$-\$, \$-\$		(\$K):	T			FW 2024	54 2022	EX 2022		
USBP-INV (110100) Infrastructure and Support AB01 (530 0&S) - Non-Pay USBP-INV (110100) Infrastructure and Support AB20 (560 PC&I) - Non-Pay Total Number of FTE Pepropriation/Fee Account PPA Level 1 PPA Level 2 FY 2020 FY 2021 FY 2022 FY 2023 FU USBP-INV (110100) Border Security Operations O&S \$-\$-\$-\$-\$-\$-\$-\$-\$-				FY 2019	FY 2020	FY 2021	FY 2022	FY 2023	-	
USBP-INV (11010100) Infrastructure and Support AB20 (560 PC&i) - Non-Pay Total Number of FTE 2E Requirement for FY 2020-2024 (\$K) ppropriation/Fee Account PPA Level 1 PPA Level 2 FY 2020 FY 2021 FY 2022 FY 2023 FY USBP-INV (11010100) Border Security Operations O&S \$-\$\$-\$\$-\$\$-\$\$-\$\$-\$\$-\$\$-\$\$-\$\$-\$\$-\$\$-\$\$-\$					1	$\mathbf{N}$	$\boldsymbol{\Sigma}$			
Total Number of FTE       Total Number of FTE       Number of FTE       2E Requirement for FY 2020-2024 (\$K)       Appropriation/Fee Account     PPA Level 1       USBP-INV (11010100)     Border Security Operations     O&S       Security Operations     O&S	LISED INIV (11010100)									
Number of FTE           PE Requirement for FY 2020-2024 (\$K)           Appropriation/Fee Account         PPA Level 1         PPA Level 2         FY 2020         FY 2021         FY 2022         FY 2023         FY           USBP-INV (11010100)         Border Security Operations         O&S         \$-										
Appropriation/Fee Account         PPA Level 1         PPA Level 2         FY 2020         FY 2021         FY 2022         FY 2023         <			AB20 (560 PC&I) - Non-Pay	1	(D)		$\mathcal{S}$			
USBP-INV (11010100) Border Security Operations O&S \$- \$- \$- \$-			AB20 (560 PC&I) - Non-Pay Total				5)			
	USBP-INV (11010100)	Infrastructure and Support	AB20 (560 PC&I) - Non-Pay Total		(D		5)			
LISPE INV (11010100) Infractructure and Support BCSI C C C C C C	USBP-INV (11010100) E Requirement for FY 2020-2	024 (\$K)	AB20 (560 PC&I) - Non-Pay Total Number of FTE		FY 2020	FY 2021	S ) FY 2022	FY 2023	FY 2024	
	USBP-INV (11010100) E Requirement for FY 2020-2 ppropriation/Fee Account	024 (\$K) PPA Level 1	AB20 (560 PC&i) - Non-Pay Total Number of FTE PPA Level 2		A 10 10 10 10 10 10	FY 2021 \$-	S ) FY 2022 \$ -	A PROPERTY OF A	FY 2024	
Total \$- \$- \$- \$-	USBP-INV (11010100) E Requirement for FY 2020-2 ppropriation/Fee Account	024 (\$K) PPA Level 1	AB20 (560 PC&i) - Non-Pay Total Number of FTE PPA Level 2		A 10 10 10 10 10 10	FY 2021	S) FY 2022 \$- \$-	A PROPERTY OF A	FY 2024	

FY20-24--RAP--RAP Worksheet Green Sheet--USBP-INV--Tactical Aerostats and Relocatable Towers (TAS)--11-20-17.xlsx for Printed Item: 1926 (Attachment 16 of 20) RAP Worksheet--PMOD

	(b) (7)(E)	Towers <sup>(b) (7)(E)</sup>			FY 2020	FY 2021	FY 2022	FY 2023	FY 2024
Progr	am Manager:			Total PC&I Request (\$K)	-	-	-	-	-
APME	- }:			Total O&S Request (\$K)	-	-	-	-	-
Date				Total Gov. FTE Request					
Date				Total GOV. FIE Request					
Add r	ows as needed								
Reme	ember, you are entering your numbers in Thousan	nds, so examples: a.) 1 = \$1,000 b.) 15 = \$15,000 c.) 22	23 = \$223,000 d.) 30,015 = \$30	0,015,000					
	l this folder (RAP Worksheet, and Green Sheet) to		(b)(6);(b)(7)(C)	, ,					
			Above-Baseline/ Enhancement Request Needed if Not		FY 2020 (\$K)	FY 2021 (\$K)	FY 2022 (\$K)	FY 2023 (\$K)	FY 2024 (\$K)
	Description of Requirement	Comments or Assumptions	Funded? (Yes/No)	Pay or Non-Pay					
PC&I PC&I									
PC&I									
PC&I									
PC&I									
PC&I									
PC&I									
PC&I									
PC&I									
	PC&I Request				<b>\$</b> -	• <b>\$</b> -	- <b>\$</b> -	<b>\$</b> -	<b>Ş</b> -
0&S 0&S									
0&S									
0&S									
0&S									
O&S									
O&S									
O&S									
0&S									
Total	O&S Request				<b>\$</b> -	. <b>\$</b> -	- <b>\$</b> -	<b>\$</b> -	<b>\$</b> -

2A Description	"Gree SBP/Program Management Operations (b) (5	(), ()	Cline Assess ment Division	(7	(b) (7)(E) <b>/ ))((</b>			
	2000 (N)	(b)	(5)					
2D Funding for FY 2019 Appropriation/Fee Accou		PPA Level 2	FY 2019	FY 2020	FY 2021	FY 2022	FY 2023	
USBP-INV (1101DE		AB03 (500 O&S) - Pay						
USBP-INV (1101DE		AB01 (530 O&S) - Non-Pay		(b)		5		
USBP-INV (1101DE	00) Infrastructure and Support	AB20 (560 PC&I) - Non-Pay						
		Tota						
		Number of FTE						
2E Requirement for FY 2	2020-2024 (SK)							
Appropriation/Fee Accou	unt PPA Level 1	PPA Level 2		FY 2020	FY 2021	FY 2022	FY 2023	FY 2024
USBP-INV (1101DEC	00) Border Security Operations	O&S		\$ -	\$ -	\$ -	\$ -	\$ -
USBP-INV (1101DEC	00) Infrastructure and Support	PC&I		\$ -	\$ -	\$ -	\$ -	\$ -
		Tota		<b>\$</b> -	<b>\$</b> -	\$ -	<b>\$</b> -	<b>\$</b> -
		Number of FTE		-	-	-	-	-

FY20-24--RAP--RAP Worksheet Green Sheet--USBP-INV--Tactical Infrastructure--11-20-17.xlsx for Printed Item: 1926 (Attachment 17 of 20) RAP Worksheet--PMOD

Tactical Infrastructure				FY 2020	FY 2021	FY 2022	FY 2023	FY 2024
Program Manager:			Total PC&I Request (\$K)	-	-	-	-	-
АРМВ:			Total O&S Request (SK)		-	-	-	-
Date			Total Gov. FTE Request					
			Iotal Gov. III. mequest					
Add rows as needed								
Remember, you are entering your numbers in Thou	sands, so examples: a.) $1 = \$1,000$ b.) $15 = \$15,000$ c.) $223 = \$2$	223,000 d.) 30,015 = \$3	0,015,000					
Email this folder (RAP Worksheet, and Green Sheet)		6);(b)(7)(C)						
		Above-Baseline/ Enhancement Request		FY 2020 (\$K)	EV 2021 (¢K)	EV 2022 (¢K)	FY 2023 (\$K)	EV 2024 (\$K)
		Needed if Not		Π 2020 (ψΝ)	112021 (ψΝ)	112022 (φιζ)	Π 2025 (ψιζ)	1 1 202 <del>4</del> (φιζ)
PPA Description of Requirement PC&I	Comments or Assumptions	Funded? (Yes/No)	Pay or Non-Pay					
PC&I								
PC&I								
PC&I								
PC&I								
PC&I								
PC&I PC&I								
PC&I								
PC&I								
Total PC&I Request				<b>\$</b> -	<b>\$</b> -	\$- \$-	- <mark>\$</mark> -	<b>\$</b> -
0&S								
0&S								
0&S								
O&S								
O&S								
0&S								
0&S								
O&S								
O&S Total Ø&S Request								
Total O&S Request				<b>\$</b> -	<b>S</b> -	<b>\$</b> -	- <u></u> \$-	<b>S</b> -

		USBP RAP FY	90.94					
	"C	n Sheet" (Program Basel		nont Choot)				
1A Program Name USBP/Pr	ogram Management Operations				otuno			
2A Description	ogram Management Operations	Directorate/ Program Managen			icture			
2C Justification								
2D Funding for FY 2019 - 2023								
Appropriation/Fee Account	PPA Level 1	PPA Level 2	FY 2019	FY 2020	FY 2021	FY 2022	FY 2023	
Appropriation/Fee Account USBP-INV (1101AAX00)	PPA Level 1 Border Security Operations	AB03 (500 O&S) - Pay	FY 2019	FY 2020	FY 2021	FY 2022	FY 2023	
Appropriation/Fee Account USBP-INV (1101AAX00) USBP-INV (1101AAX00)	PPA Level 1           Border Security Operations           Infrastructure and Support	AB03 (500 O&S) - Pay AB01 (530 O&S) - Non-Pay	FY 2019	FY 2020	FY 2021	FY 2022	FY 2023	
Appropriation/Fee Account USBP-INV (1101AAX00)	PPA Level 1 Border Security Operations	AB03 (500 O&S) - Pay AB01 (530 O&S) - Non-Pay AB20 (560 PC&I) - Non-Pay						
Appropriation/Fee Account USBP-INV (1101AAX00) USBP-INV (1101AAX00)	PPA Level 1           Border Security Operations           Infrastructure and Support	AB03 (500 O&S) - Pay AB01 (530 O&S) - Non-Pay AB20 (560 PC&I) - Non-Pay <b>Tota</b>	FY 2019 5 -	FY 2020 S -	FY 2021 \$ -	FY 2022 5 -	FY 2023	
Appropriation/Fee Account USBP-INV (1101AAX00) USBP-INV (1101AAX00) USBP-INV (1101AAX00)	PPA Level 1 Border Security Operations Infrastructure and Support Infrastructure and Support	AB03 (500 O&S) - Pay AB01 (530 O&S) - Non-Pay AB20 (560 PC&I) - Non-Pay						
Appropriation/Fee Account USBP-INV (1101AAX00) USBP-INV (1101AAX00) USBP-INV (1101AAX00)	PPA Level 1 Border Security Operations Infrastructure and Support Infrastructure and Support	AB03 (500 O&S) - Pay AB01 (530 O&S) - Non-Pay AB20 (560 PC&I) - Non-Pay <b>Tota</b>						
Appropriation/Fee Account USBP-INV (1101AAX00) USBP-INV (1101AAX00) USBP-INV (1101AAX00) 2E Requirement for FY 2020-20	PPA Level 1 Border Security Operations Infrastructure and Support Infrastructure and Support	AB03 (500 O&S) - Pay AB01 (530 O&S) - Non-Pay AB20 (560 PC&I) - Non-Pay <b>Tota</b>						FY 2024
Appropriation/Fee Account USBP-INV (1101AAX00) USBP-INV (1101AAX00)	PPA Level 1 Border Security Operations Infrastructure and Support Infrastructure and Support 24 (SK)	AB03 (500 O&S) - Pay AB01 (530 O&S) - Non-Pay AB20 (560 PC&I) - Non-Pay <b>Total</b> Number of FTE		<u> </u>	\$ -	Ş -	<u>\$-</u>	
Appropriation/Fee Account USBP-INV (1101AAX00) USBP-INV (1101AAX00) USBP-INV (1101AAX00) 2E Requirement for FY 2020-20 Appropriation/Fee Account	PPA Level 1 Border Security Operations Infrastructure and Support Infrastructure and Support 224 (SK) PPA Level 1	AB03 (500 0&S) - Pay AB01 (530 0&S) - Non-Pay AB20 (560 PC&I) - Non-Pay <b>Total</b> Number of FTE PPA Level 2		\$ - FY 2020	\$ - FY 2021	\$ - FY 2022	\$ - FY 2023	\$
Appropriation/Fee Account USBP-INV (1101AAX00) USBP-INV (1101AAX00) USBP-INV (1101AAX00) 2E Requirement for FY 2020-20 Appropriation/Fee Account USBP-INV (1101AAX00)	PPA Level 1         Border Security Operations         Infrastructure and Support         Infrastructure and Support         24 (SK)         PPA Level 1         Border Security Operations	AB03 (500 0&S) - Pay AB01 (530 0&S) - Non-Pay AB20 (560 PC&I) - Non-Pay <b>Total</b> Number of FTE PPA Level 2 O&S		<b>FY 2020</b> S -	\$ - FY 2021 \$ -	S - FY 2022 S -	\$ - FY 2023 \$ -	FY 2024 S S S

FY20-24--RAP--RAP Worksheet Green Sheet--USBP-INV--Transportation--11-20-17.xlsx for Printed Item: 1926 (Attachment 18 of 20)

Transportation				FY 2020	FY 2021	FY 2022	FY 2023	FY 2024
- Program Manager:			Total PC&I Request (\$K)	-	-	-	-	-
APMB:			Total O&S Request (SK)	-	-	-	-	-
Date			Total Gov. FTE Request					
			Total GOV. FIL Request					
Add rows as needed								
	nds, so examples: a.) 1 = \$1,000 b.) 15 = \$15,000 c.) 223 = \$	223.000 d.) 30.015 = \$3	0.015.000					
Email this folder (RAP Worksheet, and Green Sheet) to		)(6);(b)(7)(C)	-,,					
	(~							
		Above-Baseline/ Enhancement Request Needed if Not		FY 2020 (\$K)	FY 2021 (\$K)	FY 2022 (\$K)	FY 2023 (\$K)	FY 2024 (\$K)
PPA Description of Requirement PC&I	Comments or Assumptions	Funded? (Yes/No)	Pay or Non-Pay					
PC&I								
PC&I								
PC&I								
PC&I								
PC&I								
PC&I								
PC&I								
PC&I								
Total PC&I Request				<b>\$</b> -	\$ -	\$-	<b>\$</b> -	<b>\$</b> -
0&S								
0&S								
0&S								
O&S								
0&S								
0&S								
0&S								
0&S								
O&S Fotal Q&S Request				\$ -	\$ -	S-	\$ -	S -

		USBP RAP F	<b>¥20-24</b>					
	"Gree	n Sheet" (Program Base	eline Assess	ment Sheet)				
1A Program Name USBP/P	rogram Management Operations	. 0						
2A Description	A Description							
		(b)	(5					
2C Justification								
2D Funding for FY 2019 - 2023		(b)		1				
Appropriation/Fee Account	PPA Level 1	PPA Level 2	FY 2019	FY 2020	FY 2021	FY 2022	FY 2023	
USBP-INV (1101AAX00)	Border Security Operations	AB03 (500 O&S) - Pay		<b>(1</b> )				
USBP-INV (1101AAX00)	Infrastructure and Support	AB01 (500 O&S) - Non-Pay						
USBP-INV (1101AAX00)	Infrastructure and Support	AB20 (560 PC&I) - Non-Pay		(b)				
		Tota			ノーく			
		Number of FTE						
2E Requirement for FY 2020-2				WI 0000	TH GOOD	WI 0000	WV 0000	WV GOOD
Appropriation/Fee Account	PPA Level 1	PPA Level 2		FY 2020	FY 2021	FY 2022	FY 2023	FY 2024
USBP-INV (1101AAX00)	Border Security Operations	O&S		<u>\$</u> -	\$ - 0	\$ - 0	\$ - 0	<u> </u>
USBP-INV (1101AAX00)	Infrastructure and Support	PC&I		\$ -	\$ - 0	Ş -	S -	<u> </u>
		Total		\$ -	<b>\$</b> -	\$ -	<b>\$</b> -	\$ -
		Number of FTE		-	-	-	-	-

Vehicle Replacement (MAPMO)         Program Manager:         Add rows as needed         Add rows as needed         Remember, you are entering your numbers in Thousands, so examples:       a.) 1 = \$1,000       b.) 15 = \$15,000       c         Email this folder (RAP Worksheet, and Green Sheet) to       (b)(6)(b)(7)(C)       (ro         PPA       Description of Requirement         PC&I       PCAI         PCAI       PCAI	Program Manager: (b)(6);(b)(7)(C) APMB: Date Add rows as needed Remember, you are entering your numbers in Thousands	-
APMB:         Date         Add rows as needed         Remember, you are entering your numbers in Thousands, so examples: a.) 1 = \$1,000 b.) 15 = \$15,000 c         Email this folder (RAP Worksheet, and Green Sheet) to         (b)(6);(b)(7)(C)         (ro         PPA         Description of Requirement         PC&I         PC	APMB: Date Add rows as needed Remember, you are entering your numbers in Thousands	-
Add rows as needed         Remember, you are entering your numbers in Thousands, so examples:       a.) 1 = \$1,000       b.) 15 = \$15,000       c         Email this folder (RAP Worksheet, and Green Sheet) to       (D)(6):(D)(7)(C)       (ro         PPA       Description of Requirement       (D)(6):(D)(7)(C)       (ro         PC&1       PC&1       PC       PC         PC&1       PC       PC       PC       PC         PC&1       PC       PC       PC       PC         PC&1       PC       PC       PC       PC       PC         PC&1       PC	add rows as needed Remember, you are entering your numbers in Thousands	-
Add rows as needed         Remember, you are entering your numbers in Thousands, so examples:       a.) 1 = \$1,000       b.) 15 = \$15,000       c         Email this folder (RAP Worksheet, and Green Sheet) to       (b)(6)((b)(7)(C))       (ro         PPA       Description of Requirement       (c)(6)((b)(7)(C))       (ro         PC&1       PC&1       PC       PC         PC&1       PC       PC       PC       PC         PC&1       PC       PC       PC       PC         PC&1       PC       PC       PC       PC       PC         PC&1       PC	add rows as needed Remember, you are entering your numbers in Thousands	-
Remember, you are entering your numbers in Thousands, so examples:       a.) 1 = \$1,000       b.) 15 = \$15,000       c         Email this folder (RAP Worksheet, and Green Sheet) to       (b)(6);(b)(7)(C)       (ro         PPA       Description of Requirement       (b)(6);(b)(7)(C)       (ro         PC&1       PC&1       PC&1       PC&1         PC&2       PC&2       PC&2       PC&2         PC&2       PC&2       PC&2       PC&2         PC&2       PC       PC       PC       PC         PC       PC       PC       PC       PC         PC       PC       PC       PC </th <th>Remember, you are entering your numbers in Thousands</th> <th>-</th>	Remember, you are entering your numbers in Thousands	-
Imail this folder (RAP Worksheet, and Green Sheet) to       (b)(6);(b)(7)(C)       (ro         PPA       Description of Requirement       (b)(6);(b)(7)(C)       (ro         PC&1       PC&1<		-
Imail this folder (RAP Worksheet, and Green Sheet) to       (b)(6);(b)(7)(C)       (ro         PPA       Description of Requirement       (b)(6);(b)(7)(C)       (ro         PC&1       PC&1<		-
PPA         Description of Requirement           PC&I         PC&I           PC&I         PC           PC         PC           PC         PC           PC         PC           PC         PC           PC         PC <th></th> <th></th>		
PC&I         PC         PC         PC         PC         PC         PC <td< th=""><th></th><th></th></td<>		
PC&I         PC         PC         PC         PC         PC         PC <td< td=""><th></th><td></td></td<>		
PC&I         PC&I         PC&I         PC&I         PC&I         PC&I         PC&I         PC&I         PC&I         O&S         OS         OS         OS         OS		
PC&I         PC&I         PC&I         PC&I         PC&I         PC&I         PC&I         PC&I         O&S         O         O         O <td< td=""><th></th><td></td></td<>		
PC&I         PC&I         PC&I         PC&I         PC&I         PC&I         O&S         O         O         O         O		
PC&I         PC&I         PC&I         PC&I <b>Total PC&amp;I Request</b> O&S         O         O         O      <		
PC&I         PC&I         PC&I <b>Total PC&amp;I Request</b> O&S         O         O         O         O		
PC&I         PC&I Request         O&S         O         O         O         O         O         O		
PC&I         Fotal PC&I Request         0&S		
Total PC&I Request         0&S		
0&S		
0&S		
0&S		
O&S       O&S       O&S       O&S       O&S       O&S		
0&S 0&S 0&S 0&S 0&S 0&S		
O&S O&S O&S O&S		
O&S O&S O&S		
O&S O&S		
O&S		

## .) 223 = \$223,000 d.) 30,015 = \$30,015,000

(1) 223 = 3223,000 (1) $(30,013 = 330,013,000$	
(b)(6);(b)(7)(C)	
Comments or Assumptions	Above-Baseline/ Enhancement Request Needed if Not Funded? (Yes/No)

	FY 2020	FY 2021	FY 2022	FY 2023
Total PC&I Request (\$K)	-	-	-	-
Total O&S Request (\$K)	-	-	-	-
Total Gov. FTE Request				

Pay or Non-Pay	FY 2020 (\$K)	FY 2021 (\$K)	FY 2022 (\$K)	FY 2023 (\$K)
	ş	\$	\$	\$
	<b>.</b>	ý	ÿ	Ç.
	<b>\$</b> -	<b>\$</b> -	<b>\$</b> -	<mark>\$</mark> -

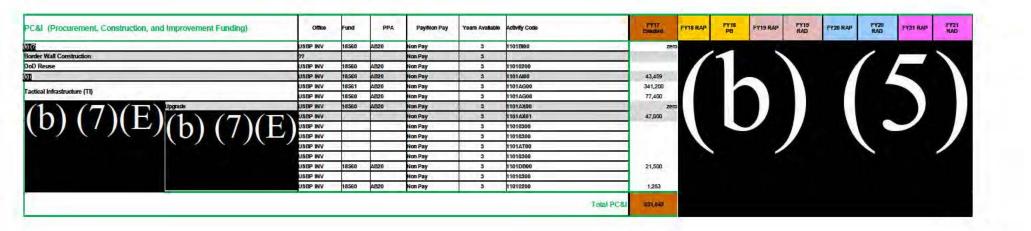
FY20-24--RAP--RAP Worksheet Green Sheet--USBP-INV--Vehicle Replacements-MAPMO--11-21-17.xlsx for Printed Item: 1926 (Attachment 19 of 20)

FY 2024 - -
FY 2024 (\$K)
\$

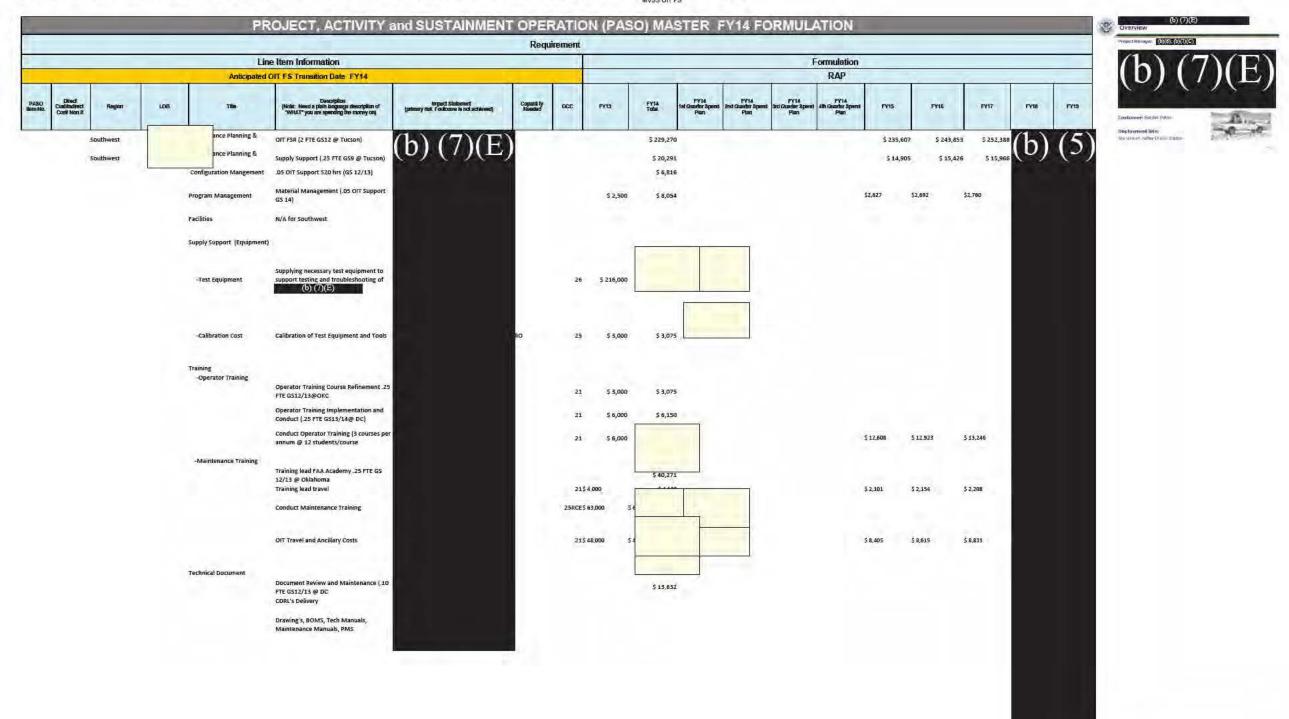
	"Green	USBP RAP Sheet" (Program Ba		essment She	et)			
1A Program Name USBP/Mis	sions Operations Readiness Di							
2A Description	•	Ŭ		•				
		(b)	(5)					
2C Justification								
		(b)	(5)					
2D Funding for FY 2019 - 2023 (\$	K):							
Appropriation/Fee Account	PPA Level 1	PPA Level 2	FY 2019	FY 2020	FY 2021	FY 2022	FY 2023	
USBP (MAP-OBP 1100AO01)	<b>Border Security Operations</b>	AB01 (500 O&S) - Non- Pay		11				
USBP (MAP-OBP 1100AO01)	<b>Border Security Operations</b>	AB01 (530 O&S) - Non-Pay						
USBP (MAP-OBP 1100AO01)	<b>Border Security Operations</b>	AB20 (560 PC&I) - Non-Pay						
		Total						
		Number of FTE						
<b>E</b> Funding Requested for FY 202						1		
Appropriation/Fee Account	PPA Level 1	PPA Level 2		FY 2020	FY 2021	FY 2022	FY 2023	FY 2024
USBP (MAP-OBP 1100AO01)	Border Security Operations	O&S				-	-	-
USBP (MAP-OBP 1100AO01)	Border Security Operations	PC&I				-	-	-
		Total			-	-	-	-
		Number of FTE			-	-	-	-

USBP Rainbow Chart-OS and PCI funding-includes FY17 Enacted, FY18 CJ, FY19-23 RAD-11-21-17.xlsx for Printed Item: 1926 (Attachment 20 of 20)

Rorder Security Operations (PPA)						5a		6.2		and the second		
				(6) (5)						-		
0&S (Operations & Support Funding)	Office	Fund	PPA	Pay/Non Pay	Years Available	Activity Code	Fy 17 Einacted	FY18 RAP FY1	FY19 RAP	FY19 RAD FY20 RAP	FY20 RAD FY2	I RAP FY21
(b) (7)(F)	USBP INV	18500	AB03	Pay	1 I.	1101A00	1,649					
	USBP INV	18500	AB01 AB01	Non Pay Non Pay	1	1 101 AMO	3,509 3,513	17		22		
	USBP INV	18500	AB03	Pay Non Pay	1	1101AF00	435					
	USBP INV	18500	AB01 AB01	Non Pay Non Pay	1 3	1101AF00 1101AF00	7,643 7 653					
	USBP INV	18500	AB03	Pay	1	1101AX00	1,971					
	USBP INV	18500 18530	AB01 AB01	Non Pay Non Pay	1 3	1101AX00 1101AX00	7,689					
	USBP INV	18500	AB03	Pay	1	1101AW00	511					
	USBP INV	18500	AB01 AB01	Non Pay	1	1101AW00	4,030					
	USBP INV	Funding	oming out of	Non Pay the Remote Survei lan	3 Ce Porifolio.	1101AW00	4,035 1,345		/			-
	USBP INV	Funding I	AB03	the Remote Survei lan	ce Portfolio. 1	1101AT00	1 000	-				
	USBP INV	18500	AB01	Non Pay	1	1101AT00	8,262	1				
	USBP INV	18530	AB01 AB03	Non Pay	3	1101AT00	8,274 N					
	USBP INV	18500	AB01	Non Pay	1	1101DB00	2,427	`				
	USBP INV	18530 18500	AB01 AB03	Non Pay Non Pay	3	1101DB00 (10)0100 (pair of Line ryaco)	2,430 N					
	USBP INV	18500 Funding s	AB03 would have to co	Pay	1 tolo (MSC MV	1101CL00 SS SUAS, CBTTI or a UFR.	N					
	USBP INV	Funding	volatid have to co			SS SUAS, CETT) or a UFR.		1				
	USBP INV	18500	AB03 AB01	Pay Non Pay	1	1102A700 1102A700	55 45,196					
	USBP INV	18500	AB03	Pay	1	1102A700	739					
	USBP INV	18500 18500	AB03 AB01	Pay Non Pay	1	11010201	16,730 N					
	USBP INV USBP INV	18530	AB01	Non Pay one out of the FSS Por	3	11010201	16,753					
	USBP INV	Funding	vould have to co	one out of the FSS Por	to or a UFR.			1				
	USBP INV USBP INV	Funding v Funding v	vould have to co vould have to co	one from DHS funding. one out of the FSS Por	to or a UFR.							
	and the second	18500	AB01 AB01	Non Pay	1	11010300 1502A600 (DES	34,810 14,440	-				
	UNDER .	18530	AB01	Non Pay Non Pay	1 3	1502A600 LOBS	14,460					
	USBP INV	18500	AB03 AB01	Pay Non Pay	1	1101B800 1101B800	164 327					
	USBP INV	18530	AB01 AB01	Non Pay Non Pay	3	1101B000 1101B000	328 N					
	UNER GEPAUSER	18530	AB01 AB03	Non Pay	3	1101B900 11010300	1,940					
	USBP INV	18500	AB03	Pay Pay Non Pay	1	11010300	802					
	USBP INV USBP INV	18500	AB01 AB01	Non Pay Non Pay	1	11010300	1,774 1 776					
	USBP INV	500 500	AB03 AB03		1	11010200 11010200	12,719 N					
	USBP INV	500 530	AB01	Pay Pay Non Pay	1	11010200	1,082					
	USBP INV	Funding		Non Pay one out of the Remote			1,083					
				one out of the Remote one out of the Remote								
		Funding	would have to co	one out of the Remote one out of the Remote	Surve lance Porth	billo or a UFR.						
		Funding	would have to co	one out of the Remote	Surve lance Porth	allo or a UFR.						
				one out of the Remote one out of the Remote				2				
	USB-	18500	AB01	Non Pay	1	1101AG00	26,256					
ctical Infrastructure (TI)	USBP	18530	AB01	Non Pay	3	1101AG00	26,292					
Advanta -	USBP INV USBP	18538	AB01 AB03	Non Pay Pay	3	1101AG00 110000MB	22,400					
sal Property	USBP	18500	AB03	Non Pay	1	1 10000MB						



USBP Rainbow Chart--OS and PCJ funding--includes FY17 Enacted, FY18 CJ, FY19-23 RAD--11-21-17 xlsx for Printed Item: 1926 (Attachment 20 of 20)



SU	STAIN	MENT O	PERAT	ION (PASO)	
		Requ	lirement		
		Line Item	Information		-
Anticipate	d OIT FS Tran		its currently deplo ecision to suppor	oyed, managed by SWFO. t	
PASO Item No.	Direct Cost/Indirect Cost/ Non-It	Region	LOB	Title	
	:	Southwest		Maintenance Planning & Support	
		Southwest		Maintenance Planning & Support	
				Configuration Management Program Management	

Facilities

Training

**Operator Training** 

Maintenance Training

## PROJECT, ACTIVITY and SUSTAINMENT OPERATION (PA

## Requirement

Line	Item Information			
s curre	ntly deployed, managed by SWFO. Awai	ting OIT decision to support		
	Description (Note: Need a plain language description of "WHAT" you are spending the money on)	Impact Statement (primary risk if outcome is not achieved)	Capability Needed	000

1 FTE GS12 @ Tucson (OIT FSR)

.25 FTE GS9 @ Tucson (Supply Support)

.05 OIT Support (GS 12/13) .05 ILSMT OIT Support (GS 13/14) Document Review and Maintenance (.10 FTE GS12/13 @ DC

**CDRL's Delivery** 

ts

Drawing's, BOMS, Tech Manuals, Maintenance Manuals, PMS

Operator Training Course Refinement .1 FTE GS12/13@DC

Training lead FAA Academy .25 FTE GS 12/13 @ Oklahoma Training lead travel OIT Travel and Ancillary Costs

# **RATION (PASO) MASTER FY14 FORMULATION**

### irement

		Formu	ulation		
		R/	٩P		
FY13	FY14 Total	FY14 1st Quarter Spend Plan	FY14 2nd Quarter Spend Plan	FY14 3rd Quarter Spend Plan	FY14 4th Quarter Spend Plan

\$113,820

\$ 14,401

20,000 20,000

2,000 34,079 8,000 8,200

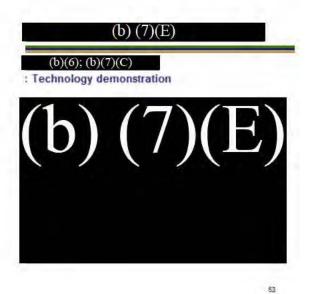
BW23 FOIA CBP 009688

Page 74 of 890

USBP Rainbow Chart-OS and PCI funding-includes FY17 Enacted, FY18 CJ, FY19-23 RAD-11-21-17.xlsx for Printed Item: 1926 (Attachment 20 of 20)

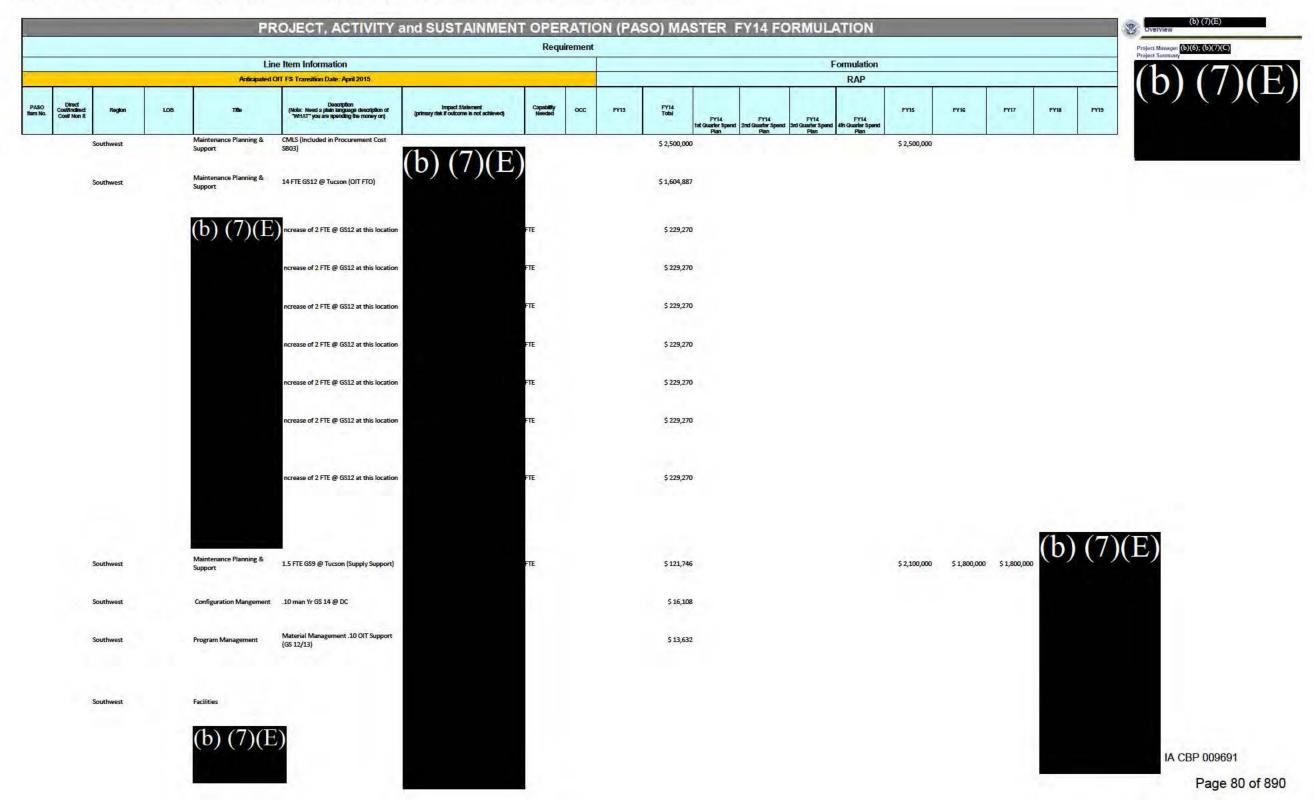
ation							on Phase Summary:
)						– (b) (	(/)(E)
FY15		FY16	FY17	FY18	FY19	Focus Are     Focus Are	nt Areas: <sup>88 1</sup> (b) (7)(E 88 3
\$ 1:	7,803	\$ 121,927	\$ 126,194	(b) (7	)(E)	• Focus Are	ea 4
\$ :	4,905	\$ 15,426	\$ 15,966				
\$ 20,000	\$ 20,00	0 \$	20,000				
\$ 20,000	\$ 20,00	0 \$	5 20,000				
\$ 2,101	\$ 2,154	s	2,208				
		s					
\$ 2,101	\$ 2,154	s	2,208				
\$ 2,101	\$ 2,154	s	2,208				
\$ 2,101	\$ 2,154	s	2,208				

USBP Rainbow Chart-OS and PCI funding-includes FY17 Enacted, FY18 CJ, FY19-23 RAD--11-21-17.xlsx for Printed Item: 1926 (Attachment 20 of 20)



BW23 FOIA CBP 009690


Page 78 of 890



USBP Rainbow Chart-OS and PCI funding-includes FY17 Enacted, FY18 CJ, FY19-23 RAD-11-21-17.xlsx for Printed Item: 1926 (Attachment 20 of 20)

Southwest

Southwest



# USBP Rainbow Chart--OS and PCI funding--includes FY17 Enacted, FY18 CJ, FY19-23 RAD--11-21-17.xlsx for Printed Item: 1926 (Attachment 20 of 20) MSS OIT FS

					PROJE	CT, ACTIVITY and SUSTAINMENT	OPERATION	(PASO) M	ASTER FY14	FORMULA	TION								
						Re	quirement	t											
					ine Item Information								F	ormulatio	'n				
	Anticipated OIT FS Transition Date COMPLETED - April 2012										RAP								
PASO Item No.	Direct Cost/Indin ct Cost/ Non-It	re Region	LOB	Title	Description (Note Need a plain language description of "WHAT" you are spending the money on)	Impact Statement (primary risk if outcome is not achieved)	Capability Needed	осс	FY13	FY14 Total	Plan	Plan	d FY14 Spend Plan er 3rd Quarter n Spend Plan	Plan	FY15	FY16	FY17	FY18	FY19
<u> </u>		Southwest	-	Maintenance Planning & Support	12 FTE GS12 @ Tucson (OIT FTO)	(1,) $(7)$ $(T)$	Payroll	11&12	\$ 1,365,838	\$ 1,375,618					\$ 1,413,642	\$ 1,463,119	\$ 1,514,329	(h)	(5)
		Southwest			1.5 FTE GS7/9 @ Tucson (Supply Support)	(b)(/)(E)	Payroll	11&12	\$ 86,404	\$ 121,746	6				\$ 89,429	\$ 92,559	\$ 95,798	$(\mathbf{U})$	(J)
					1 FTE Facilities, identified locations below, will need to be identified to support increase in FTE. Locations listed as "review" need to be reviewed for adequate support facilities.														
					Review														
					Review														
					Review														
					Review											BW23	FOIA CBP	009693	

USBP Rainbow Chart--OS and PCI funding--includes FY17 Enacted, FY18 CJ, FY19-23 RAD--11-21-17.xlsx for Printed Item: 1926 (Attachment 20 of 20) MSS OIT FS

HQ/MSB


(b) (7)(E)	Review	(0) (7)(E)						
Training	Request six courses occur each FY to train additional FTE to support the MSS units.			25RCE		\$ 63,000	\$ 62,57	5
	Request \$2000 in travel to support this training requirement		Travel	21		\$ 42,000		
Supply Support (Equipment) Support Equipment	Funding provided by OTIA via FAA Logistics Center Provided by OTIA		PCD	26				
-Calibration -Tools	Calibration and Repair of Test Equipment FTO shops will be required to increase hand tools and specilized test equipment to support MSS unit.			31 31		\$ 5,000 \$ 84,870		
(b) (7)(E)	Completed							
	FTO shop will be required to increase hand tools and specilized test equipment.							
	FTO shop will be required to increase hand tools and specilized test equipment.							
	FTO shop will be required to increase hand tools and specilized test equipment.							
	FTO shop will be required to increase hand tools and specilized test equipment.							
	FTO shop will be required to increase hand tools and specilized test equipment.							
	FTO shop will be required to increase hand tools and specilized test equipment.							
Maintenance Planning & Support	1 FTE GS 13 (MSB) at NDC		Payroll	11&12	\$ 147,274	\$ 136,316	\$ 152,42	9 \$ 1
Configuration Management	.10 OIT Support (GS 12/13)		Payroll	11&12 11&12		\$ 13,632 \$ 161,084		

(b)(5)

NB D&D

	4	NBD D&D RAP I	nputs for FY1 4	- 19	1484	-95-		
Project Name	Project Description	Basis for Estimate	FY14	FY15	FY16	FY17	FY18	FY19
(b)	(5),	(b) $(7)(I$	E) \$3.00				(b)	(5)
				\$5.00				
			\$3.50					
			\$5.00	\$5.00	\$5.00			
			\$3.00	\$3.00	\$3.00			

FY	IFT WBS	FC	OCC
14	1.7.2.2, 1.8.2.2	SB062	25
14	1.9.2.2	SB062	25
14	1.2.3	SB065	25
14	1.5.2.2, 1.6.2.2, 1.7.2.2	SB062	32
14	1.7.2.2, 1.8.2.2	SB062	32
14	1.7.2.2, 1.8.2.2	SB062	25
14	1812	B062	32
14	1.1.1	SB061	25
		52001	
14	1.1.1	SB061	25
		02001	20
14	1.1.1	SB061	25
	1.1.1	00001	20
14	1.1.1	SB061	25
14	1.1.1	SB062	25
14	1.1.1	SB062 SB062	25
14	1.1.1	B061	25
		-	20
14	1.4.1.3, 1.4.2.2, 1.4.2.3, 1.4.2.4	SB062	
14	1.5.1.3, 1.5.2.2, 1.5.2.3, 1.5.2.4	SB062	
14	1.5.1.3, 1.5.2.2, 1.5.2.3, 1.5.2.4	SB062	
14	1613, 1622, 1623, 1624	B062	
14	1.6.1.3, 1.6.2.2, 1.6.2.3, 1.6.2.4	SB062	
15	1.1.1	SB061	25
14	1.1.1	SB061	21
		<b>GD</b> 0 0 4	
15	1.1.1	SB061	25
15	111	B062	25
15	1.2.3	SB065	25
15	1.1.1	SB062	25
15	1.1.1	SB061	25
15	1713,1722,1723,1724	B062	
15	1.7.1.3, 1.7.2.2, 1.7.2.3, 1.7.2.4	SB062	
15	1.8.1.3, 1.8.2.2, 1.8.2.3, 1.8.2.4	SB062	
15	1.8.1.3, 1.8.2.2, 1.8.2.3, 1.8.2.4	SB062	
15	1913, 1922, 1923, 1924	B062	
15	1.9.1.3, 1.9.2.2, 1.9.2.3, 1.9.2.4	SB062	
15	1.1.1	SB061	25
15	1.1.1	SB061	21
16	1.1.1	SB061	25
16	1.1.1	SB062	25
16	1 1 1	B061	21
16	1.1.1	SB061	25
10			25



Assumptions/ Comments	FY14	FY15	
FY14 19 D&D Dollars only	¢ 000 000		
(h) (5) (h) (7) (C)	\$ 900,000 \$ 10,000,000		
	\$ 2,960,000		
(b) (5), (b) (7)(E)	\$ 2,900,000		
	\$ 1,000,000		
	\$ 15,000,000		
	\$ 5,000,000		
	\$ 4,000,000		
	+ _, ,		
	\$ 2,000,000		
	\$ 1,200,000		
	\$ 500,000		
	\$ 1,500,000		
	\$ 2,500,000		
	\$ 1,500,000		
	\$ 1,200,000		
	\$ 3,300,000		
	\$ 38,197,775		
	\$ 3,819,777		
	\$ 31,473,668		
	\$ 3,147,367 \$ 5,297,900		
	\$ 300,000		
	\$ 300,000		
		\$ 1,500,000	
		. ,	
		\$ 2,500,000	
		\$ 1,458,000	
		\$ 1,500,000	
		\$ 1,200,000	
		\$ 32,656,104	
		\$ 3,265,610	
		\$ 30,636,809	
		\$ 3,063,681	
		\$ 44,076,548	
		\$ 4,407,655	
		\$ 3,590,822	
		\$ 300,000	

USBP Rainbow Chart--OS and PCI funding--includes FY17 Enacted, FY18 CJ, FY19-23 RAD--11-21-17.xlsx for Printed Item: 1926 (Attachment 20 of 20)

\$ 134,796,487	¢ 120 155 990

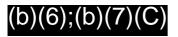
FY16	FY17	FY18	FY19	Totals
				15
				(5)
		-		
		-		
		-		
		-		
		-		
		-		
		-		
		-		
		-		
		-		
		-		
		-		
		-		
		-		
		-		
0 1 F00 000				
\$ 1,500,000				
\$ 500,000				
\$ 300,000				
\$ 1,200,000 \$ 3,651,866				
9 J,UJ1,000				

			<b>\$</b> -
			<b>\$</b> -
\$ 7, <b>151,866</b>	\$ \$	Ş	(b) (5)

From: To:	(b)(6);(b)(7)(C)
Cc:	
Bcc: Subject: Date: Attachments:	RE: ILSP inquiry Tue Nov 21 2017 12:16:38 EST image001.png

We will get it updated and fingers crossed not require signatures from folks that have already signed...

More to follow,

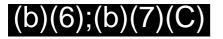


Border Patrol & Air and Marine Program Management Office (BPAM PMO)

Facilities Management & Engineering

Office: (b)(6);(b)(7)(C)

Cell: (b)(6);(b)(7)(C)



From: (b)(6);(b)(7)(C) Sent: Tuesday, November 21, 2017 10:16 AM To: (b)(6

(b)(6);(b)(7)(C)

(b)(6);(b)(7)(C)

Cc: (b)(6);(b)(7)(C) (b)(6);(b)(7)(C)

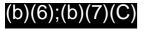
(b)(6);(b)(7)(C) Subject: RE: ILSP inquiry

Thanks. the final word document

### (b)(6);(b)(7)(C)

**BPAM Project Manager** 

LMI Contractor



From: (b)(6);(b)(7)(C)


Sent: Tuesday, November 21, 2017 11:15 AM

To: Cc:

(b)(6);(b)(7)(C)

(b)(6);(b)(7)(C) (b)(6);(b)(7)(C)

Subject: RE: ILSP inquiry



Something must have happened on the copy and paste into the ISLP, because table doesn't match the CEBD. I updated the table in the attached to the following data which was sourced from the CEBD:

CLIN

Unit

Cleared

Uncleared

Total

Fence and Gates

Miles



Roads and Bridges

#### Miles



Drainage and Grate Systems

Each

377

1,039

1,416

Lighting and Electrical Systems

Each



Vegetation and Debris Removal

Acres

5,704

2,815

8,519

Please let me know if you have any questions.

#### (b)(6);(b)(7)(C)

#### (b)(6);(b)(7)(C)

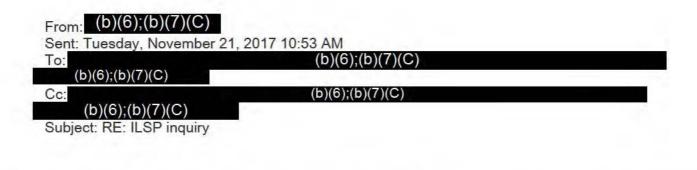
Analyst, Financial Management Branch

Agile Group

Border Patrol & Air and Marine Program Management Office (BPAM PMO)

Facilities Management & Engineering

Office: (b)(6);(b)(7)(C) Mobile:(b)(6);(b)(7)(C) (b)(6);(b)(7)(C)



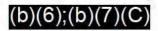
(b)(6)(0)(C) this and all the financial numbers came from and is probably very similar to what was in CEBD and other documents (I didn't create).

(DIGX(DIGXC) can you explain/address the issue below?

### (b)(6);(b)(7)(C)

**BPAM Project Manager** 

LMI Contractor



From: (b)(6);(b)(7)(C) Sent: Tuesday, November 21, 2017 10:44 AM To: (b)(6);(b)(7)(C)		
Cc: (b)(6);(b)(7)(C) Subject: ILSP inquiry		
Hey <sup>(b)(6);(b)(7)(C)</sup>		
Our ILSP is currently under review w DHS.		
The table below is Table 1, page 12—	(b) (5)	

Can you provide language that we can send forward?

Hoping to provide feedback before COB today, if possible.

## (b)(6);(b)(7)(C)

Border Patrol & Air and Marine Program Management Office (BPAM PMO)

Facilities Management & Engineering

Office: (b)(6);(b)(7)(C)

Cell: (b)(6);(b)(7)(C)

(b)(6);(b)(7)(C)

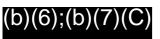
CLIN	Unit	Cleared	Uncleared	Total
Fence and Gates <sup>1</sup>	Miles	(h)	(5) (h)	(7)(F)
Roads and Bridges	Miles		(5), (b)	
Drainage and Grate Systems	Each			
Lighting and Electrical Systems	Each			
Vegetation and Debris Removal	Acres			

From: To:	(b)(6);(b)(7)(C)
Cc:	
Bcc: Subject: Date: Attachments:	RE: ILSP inquiry Tue Nov 21 2017 11:16:10 EST image001.png

## (b)(6);(b)(7)(C)

**BPAM Project Manager** 

LMI Contractor



(b)(6);(b)(7)(C) Subject: RE: ILSP inquiry

From: (b)(6);(b)(7)(C)	
Sent: Tuesday, November 21, 2017	11:15 AM
То	(b)(6);(b)(7)(C)
Cc:	(b)(6);(b)(7)(C)

Hi(b)(6);(b)(7)(C)

Something must have happened on the copy and paste into the ISLP, because table doesn't match the CEBD. I updated the table in the attached to the following data which was sourced from the CEBD:

CLIN

Unit

Cleared

Uncleared

Total

Fence and Gates

Miles



Roads and Bridges

Miles



Drainage and Grate Systems

Each

377

1,039

1,416

Lighting and Electrical Systems

Each



Vegetation and Debris Removal

Acres

5,704

2,815

#### 8,519

Please let me know if you have any questions.

#### (b)(6);(b)(7)(C)

#### (b)(6);(b)(7)(C)

Analyst, Financial Management Branch

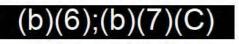
Agile Group

Border Patrol & Air and Marine Program Management Office (BPAM PMO)

Facilities Management & Engineering

Office: (b)(6);(b)(7)(C)

Mobile: (b)(6);(b)(7)(C)



From: (b)(6);(b)(7)(C)		
Sent: Tuesday, November 21, 20	017 10:53 AM	
To:	(b)(6);(b)(7)(C)	أتعريب والمتعاد
(b)(6);(b)(7)(C)		
Cc:	(b)(6);(b)(7)(C)	
(b)(6);(b)(7)(C)		
Subject: RE: ILSP inquiry		

(b)(6)(b)(7)(C): this and all the financial numbers came from and is probably very similar to what was in CEBD and other documents (I didn't create).

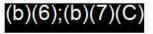
(GXDX7XC), can you explain/address the issue below?

## (b)(6);(b)(7)(C)

**BPAM Project Manager** 

#### LMI Contractor

1



From: (b)(6);(b)(7)(C) Sent: Tuesday, November 21, 2	2017 10-44 AM	
To: (b)(6);(b)(		
Cc:	(b)(6);(b)(7)(C)	
(b)(6);(b)(7)(C)		
Subject: ILSP inquiry		

# Hey (b)(6);(b)(7)(C)

Our ILSP is currently under review w DHS.

Can you provide language that we can send forward?

Hoping to provide feedback before COB today, if possible.

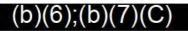
## (b)(6);(b)(7)(C)

Border Patrol & Air and Marine Program Management Office (BPAM PMO)

Facilities Management & Engineering

Office: (b)(6);(b)(7)(C)





CLIN	Unit	Cleared	Uncleared	Total
Fence and Gates <sup>1</sup>	Miles	(h)	(5) (b)	(7)(F)
Roads and Bridges	Miles		(5), (b)	
Drainage and Grate Systems	Each			
Lighting and Electrical Systems	Each			
Vegetation and Debris Removal	Acres			

From: To: Cc:	(b)(6);(b)(7)(C)
Bcc:	RE: ILSP inquiry
Subject:	Tue Nov 21 2017 11:15:07 EST
Date:	image001.png
Attachments:	Integrated_Logistics_Support_Plan_BPAM TI v10.0 11212017BPAM AW.docx

Hi<sup>(b)(6);(b)(7)(C)</sup>

Something must have happened on the copy and paste into the ISLP, because table doesn't match the CEBD. I updated the table in the attached to the following data which was sourced from the CEBD:

CLIN

Unit

Cleared

Uncleared

Total

Fence and Gates

Miles



Roads and Bridges

Miles



Drainage and Grate Systems

Each

377

1,039

1,416

Lighting and Electrical Systems

Each



Vegetation and Debris Removal

Acres

5,704

2,815

8,519

Please let me know if you have any questions.

## (b)(6);(b)(7)(C)

## (b)(6);(b)(7)(C)

Analyst, Financial Management Branch

Agile Group

Border Patrol & Air and Marine Program Management Office (BPAM PMO)

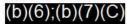
Facilities Management & Engineering

b)(6);(b)(7)(C)	Office:
b)(6);(b)(7)(C)	Mobile:
)(6);(b)(7)(C)	(k
(6);(b)(7)(C)	(1

From: (b)(6);(b)(7)(C) Sent: Tuesday, November 21, 2017 10:53 AM To: (b)(6);(b)(7)(C) Cc: (b)(6);(b)(7)(C) (b)(6);(b)(7)(C) Subject: RE: ILSP inquiry

(b)(6)(0)(7)(C): this and all the financial numbers came from and is probably very similar to what was in CEBD and other documents (I didn't create).

can you explain/address the issue below?



**BPAM Project Manager** 

LMI Contractor

(b)(6);(b)(7)(C)

<i>(</i> )(C)	
(b) (5)	
	(7)(C)

Can you provide language that we can send forward?

Hoping to provide feedback before COB today, if possible.

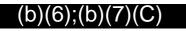
## (b)(6);(b)(7)(C)

Border Patrol & Air and Marine Program Management Office (BPAM PMO)

Facilities Management & Engineering

Office: (b)(6);(b)(7)(C)

Cell: (b)(6);(b)(7)(C)



CLIN	Unit	Cleared	Uncleared	Total
Fence and Gates <sup>1</sup>	Miles	(h)	(5) (h)	(7)(F)
Roads and Bridges	Miles		(5), (b)	
Drainage and Grate Systems	Each			
Lighting and Electrical Systems	Each			
Vegetation and Debris Removal	Acres			




# Integrated Logistics Support Plan For Border Patrol Tactical Infrastructure Program

# DHS Systems Engineering Life Cycle

# OFFICE OF FACILITIES AND ASSET MANAGEMENT BORDER PATROL AND AIR AND MARINE PROGRAM MANAGEMENT OFFICE

Integrated Logistics Support Plan (Border Patrol Tactical Infrastructure Program) Page 1

	Integrated Logistics Support Plan	
	for	
	Border Patrol Tactical Infrastructure	
Submitted by:	(b)(6); (b)(7)(C), Program Manager	Date
Endorsed by:	Lead Technical Authority, (IT)	Date
Endorsed by:		
	Lead Technical Authority, (Non-IT)	Date
Endorsed by:	Lead Business Authority, USBP (Operating Component)	Date
Approved by:	Component Acquisition Executive (Operating Component)	Date
Reviewed by:	Director, APMD	Date
Approved by:	Acquisition Decision Authority	Date
	Integrated Logistics Support Plan (Border Patrol Tactical Infrastructure Program)	Page 2
		BW23 FOIA CBP 009721




#### **Revision Summary (If Applicable)**


Provide a bulleted high-level description of what changes have occurred and why in the current submission. Provide the date of the revisions. See format below.

#### DOCUMENT CHANGE HISTORY


Version Number	Date	Description

Integrated Logistics Support Plan (Border Patrol Tactical Infrastructure Program) Page 4








Integrated\_Logistics\_Support\_Plan\_BPAM TI v10.0 11212017BPAM AW.docx for Printed Item: 1954 (Attachment 2 of 2)




Integrated\_Logistics\_Support\_Plan\_BPAM TI v10.0 11212017BPAM AW.docx for Printed Item: 1954 (Attachment 2 of 2)








Integrated\_Logistics\_Support\_Plan\_BPAM TI v10.0 11212017BPAM AW.docx for Printed Item: 1954 (Attachment 2 of 2)




Integrated\_Logistics\_Support\_Plan\_BPAM TI v10.0 11212017BPAM AW.docx for Printed Item: 1954 (Attachment 2 of 2)





## (b) (5), (b) (7)(E)


## (b) (5), (b) (7)(E)

Page 133 of 890









From: To:	(b)(6);(b)(7)(C)
Cc:	
Bcc: Subject: Date: Attachments:	RE: ILSP inquiry Tue Nov 21 2017 10:54:43 EST image001.png

I'll take a look at it.

#### (b)(6);(b)(7)(C)

Analyst, Financial Management Branch

Agile Group

Border Patrol & Air and Marine Program Management Office (BPAM PMO)

Facilities Management & Engineering

Office: (b)(6);(b)(7)(C)

Mobile: (b)(6);(b)(7)(C)

(b)(6);(b)(7)(C)

From: (b)(6);(b)(7)(C)

Sent: Tuesday, November 21, 2017 10:53 AM

To: (b)(6);(b)(7)(C)

Cc:

(b)(6);(b)(7)(C)

(b)(6);(b)(7)(C)

(b)(6);(b)(7)(C)

Subject: RE: ILSP inquiry

this and all the financial numbers came from CEBD and other documents (I didn't create).

and is probably very similar to what was in

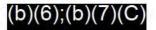
can you explain/address the issue below?

#### (b)(6);(b)(7)(C)

BPAM Project Manager

LMI Contractor

ĵ



From: (b)(6);(b)(7)(C)	
Sent: Tuesday, November 21, 2 To: (b)(6);(b)(	
Cc:	(b)(6);(b)(7)(C)
(b)(6);(b)(7)(C) Subject: ILSP inquiry	

#### Hey (b)(6);(b)(7)(C)

Our ILSP is currently under review w DHS.

The	table	below	is	Table	1,	page

(b) (5)

Can you provide language that we can send forward?

Hoping to provide feedback before COB today, if possible.

#### (b)(6);(b)(7)(C)

Border Patrol & Air and Marine Program Management Office (BPAM PMO)

Facilities Management & Engineering

Office: (b)(6);(b)(7)(C)

#### Cell: (b)(6);(b)(7)(C) (b)(6);(b)(7)(C)

CLIN	Unit	Cleared	Uncle	eared	Total
Fence and Gates <sup>1</sup>	Miles	(h)	(5)	(h)	(7)(F)
Roads and Bridges	Miles		$(\mathcal{I}),$	$(\mathbf{U})$	(7)(E)
Drainage and Grate Systems	Each				
Lighting and Electrical Systems	Each				
Vegetation and Debris Removal	Acres				

From: To:	(b)(6);(b)(7)(C)
Cc:	
Bcc: Subject: Date: Attachments:	Prototype Hotwash - Comms Notes Tue Nov 21 2017 09:40:23 EST Agenda hotwash.pptx - COMMS NOTES.pptx

#### Hi (b)(6);(b)(7)(C)

Attached for your awareness and consideration are a few notes from the Comms perspective. I'm not sure what my schedule will be like this afternoon with my dad's appointment, but I'll definitely call in after if it's not too late and/or schedule some follow-up discussions on any comms actions that come out of the meeting.

Thanks,

(b)(6); (b

(b)(6);(b)(7)(C) BPAM PMO Communications

Kearns & West supporting

OFAM/FM&E/BPAM

(b)(6);(b)(7)(C)

(b)(6);(b)(7)(C)



### Agenda

- Capture lessons learned
- Apply to IDIQ if used in future
- Apply to replacement projects

### **Subject Areas**

- Contracting
- Planning
- Construction

BW23 FOIA CBP 009744

Page 151 of 890

### Agenda


## • Contracting (b)(5), (b)(6); (b)(7)(C)

# • Planning (b)(5), (b)(6); (b)(7)(C)

BW23 FOIA CBP 009746

Page 153 of 890

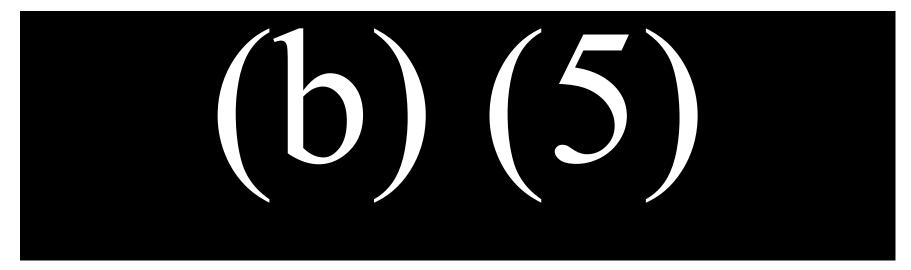
- Construction
  - Clauses
  - Safety -
  - -QA
  - FITT as recipient from CTR



BW23 FOIA CBP 009747

Page 154 of 890

### • Future use of IDIQ



BW23 FOIA CBP 009748

Page 155 of 890

From: To:	(b)(6);(b)(7)(C)
Cc: Bcc: Subject: Date: Attachments:	RE: RGV Wall Weekly Update Tue Nov 21 2017 09:13:40 EST

No one is at Baker this week due to the holiday and the USACE was still coordinating with the other three AE firm to assess their availability.

#### (b)(6);(b)(7)(C) P.E. LEED AP BD+C

Project Manager

Border Patrol & Air and Marine Program Management Office (BPAM PMO)

Facilities Management & Engineering

Mobile: (b)(6);(b)(7)(C)

#### (b)(6);(b)(7)(C)

From: (b)(6);(b)(7)(C)

Sent: Tuesday, November 21, 2017 9:00 AM

To: (b)(6);(b)(7)(C)

(C)

Subject: RE: RGV Wall Weekly Update

who drove the chg in dates

From: (b)(6);(b)(7)(C)

Sent: Tuesday, November 21, 2017 8:10:29 AM

To: (b)(6);(b)(7)(C) Subject: RE:<sup>(b)(7)(E)</sup>Wall Weekly Update

Not that week (we are in South Beach 6th-9th) but I can attend the 11th-13th if any meetings are

(b)(6);(b)(7)(C)

scheduled then (surgery is the 14th).

#### (b)(6);(b)(7)(C) P.E., PMP, Chief Engineer

Border Patrol & Air and Marine (BPAM) PMO

LMI Contractor

Mobile: (b)(6);(b)(7)(C)



From: (b)(6);(b)(7)(C)

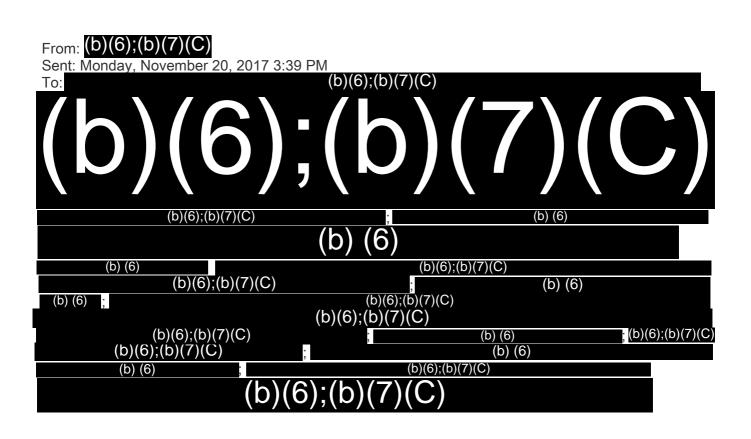
Sent: Monday, November 20, 2017 4:34 PM

To: (b)(6);(b)(7)(C) (b)(6);(b)(7)(C)

Subject: RE:<sup>(b) (7)(E)</sup>Wall Weekly Update

(b)(6);(b)(7)(C) are you able to attend

#### (b)(6);(b)(7)(C) (b)(6);(b)(7)(C)

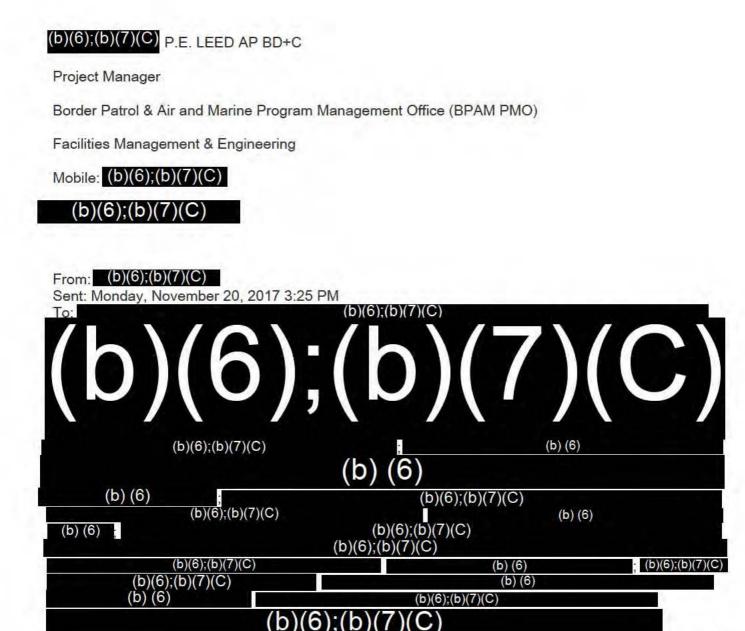


## (b)(6);(b)(7)(C)(b)(6);(b)(7)(C)

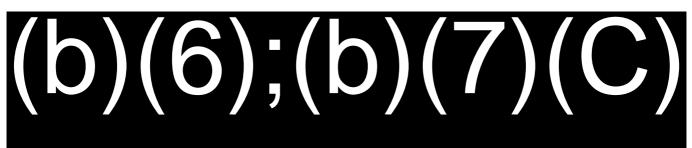
Subject: RE: (b) (7)(E) Wall Weekly Update

Sorry 04 Dec 2017.

Cc:



(b)(6



Subject: (b) (7)(E) Wall Weekly Update

Team,

After conferring with the USACE and their Contractors we have decided to push the kickoffs to the week of 04 Nov 2017. I will email you with more details as they become available. Happy Thanksgiving!

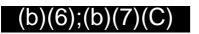
#### (b)(6);(b)(7)(C) P.E. LEED AP BD+C

**Project Manager** 

Border Patrol & Air and Marine Program Management Office (BPAM PMO)

Facilities Management & Engineering

Mobile: (b)(6);(b)(7)(C)



From:	(b)(6);(b	(7)(C)	
To:			
Cc:	(b)(6);(b	(7)(C)	
Bcc: Subject: Date: Attachments:	RE: T&E Media Strategy Tue Nov 21 2017 07:55:26 EST Mockup and Prototype Visit Request		
Signed attache	ŧd.		
Sent: Monday, To: Cc: Subject: FW: 1	(6);(b)(7)(C) November 20, 2017 4:46 PM (b)(6);(b)(7)(C) (b) (6) &E Media Strategy ppy (b)(6);(b)(7)(C)		
Sent: Monday, To:	essage ;(b)(7)(C) November 20, 2017 2:44 PM (b)(6);(b)(7)(C) &E Media Strategy		
From: (b)( Sent: Monday, To: (b) Cc:	eral sefcik will be joining you and 6);(b)(7)(C) November 20, 2017 7:00:28 PM 6);(b)(7)(C) (b)(6);(b)(7)(C) &E Media Strategy	7)(G)	

There is table in the middle of the form, with the two attendees, including myself, and the dates in parentheses.

#### (b)(6);(b)(7)(C)

(Acting) System Analysis & Evaluation Branch Director Test & Evaluation Section Chief

W: (b)(6);(b)(7)(C) M:

From: (b)(6);(b)(7)(C) Sent: Monday, November 20, 2017 1:58 PM To: (b)(6);(b)(7)(C) Cc: (b)(6);(b)(7)(C)

(b)(6);(b)(7)(C)

Subject: RE: T&E Media Strategy

#### Hi(b)(6);(b)(7)(C)

coordinates with Sector, do you have the dates?

From: (b)(6);(b)(7)(C)

Sent: Monday, November 20, 2017 1:55 PM

(b)(6);(b)(7)(C)

#### (b)(6);(b)(7)(C)

Subject: RE: T&E Media Strategy

#### (b)(6);(b)(7)(C)

To:

Our Systems Engineering Director and our Wall lead systems engineer want to come out for the testing. do we need to submit a special visit request through Sector or anything?

#### (b)(6);(b)(7)(C)

(Acting) System Analysis & Evaluation Branch Director Test & Evaluation Section Chief W: (b)(6);(b)(7)(C)

M:

-----Original Appointment-----

From: (b)(6);(b)(7)(C) Sent: Monday, November 20, 2017 1:53 PM

Sent: Monday, November 20, 2017 1:53 Pf To:

(b)(6);(b)(7)(C)(b)(6);(b)(7)(C)

Subject: T&E Media Strategy

When: Wednesday, November 22, 2017 1:00 PM-1:30 PM (UTC-05:00) Eastern Time (US & Canada). Where: (b) (7)(E)

Mockup and Prototype Visit Request.pdf for Printed Item: 1966 (Attachment 1 of 1)



U.S. Customs and Border Protection PROCEDURE NO:

DATE: 20 November 2017

#### FIELD SITE REQUEST FORM

**REQUEST FOR:** Access to Wall Mockup and Prototype test areas to conduct/observe Wall Mockup and Prototype test event.

**REQUEST FROM:** Wall Program Manager, OFAM Program Manager Office (PMO)

PROPOSED SITE VISIT LOCATION (include region, area, and facility):

Wall Mockup Site at OFAM (b) (7)(E) facility Wall Prototype Site at San Diego Sector

DATES OF VISIT: 27 November - 15 December 2017

POC FOR VISIT:

(b)(6);(b)(7)(C)

PURPOSE OF VISIT (include specific types of information to be collected):

To conduct and observe the Wall Mockup and Prototype test events at both (1)(7)(E) and SD Sector.

Name	Title	Company
(b)(6); (b)(7)(C) (4-8 Dec)	Systems Engineering Division Director	OA/SED
b)(6); (b)(7)(C) 27Nov – 1Dec)	Systems Analysis and Evaluation Branch Director	OA/SED/SAEB
ъ)(б); (ъ)(7)(С) (4 – 15 Dec)	Lead Systems Engineer, Wall Impedance and Denial	OA/SED

APPROVAL SIGNATURE:

#### (b)(6); (b)(7)(C)

Wall Program Manager

Office of Facilities and Asset Management (OFAM)

**Customs and Border Protection** 

1

Field Site Request Form

********************************FOR CLASSIFIED USE O	DNLY************************************
--	--

	ATTENDEE INFORMATION (attach additional page if more attendees requested)						
Name	Title	Company	SSN	DoB	Clearance Level		
					a		

SECURITY OFFICER SIGNATURE:

LOCAL POC APPROVAL:

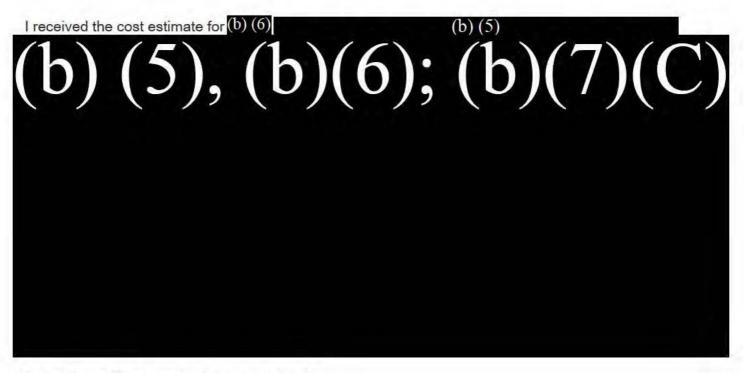
The <u>Information System Security Branch</u> requires a mandatory submission of visitor pre-clearance forms no later than 48 hours before arrival of visitor(s) in order for any visitor to be considered for approval

CBP offices prefer submission of Field Site Request Form three (3) weeks prior to Field Site Visit. Please e-mail/fax form to the POC listed in the Site Visit Coordination Request Procedure.

Customs and Border Protection

Field Site Request Form

From:	(b)(6);(b)(7)(C)
То:	$(\mathbf{D})(\mathbf{O}), (\mathbf{D})(\mathbf{T})(\mathbf{O})$
Cc:	
Bcc: Subject: Date: Attachments:	RE: Cost Proposal for (b) (6) Tue Nov 21 2017 07:04:15 EST image001.png image002.gif image003.gif image004.gif
Thanks <sup>(0)(0)(0)(0)(0)</sup>	this is a great run down. (b) (5), (b)(6); (b)(7)(C)
);(b)(7)(C) <mark>— would</mark>	you like a meeting?
Adding <sup>(broxororo</sup> )	for awareness also.
Adding <sup>(b)(6)(7)(0)</sup> (b)(6);(b)(7)(C	for awareness also.
Adding <sup>(bx8xby7x0)</sup> )(6);(b)(7)(O Director, Busin	for awareness also.
Adding <sup>(هرويرور</sup> ) (6);(b)(7)(C Director, Busin Border Patrol 8	for awareness also.
Adding <sup>(5x8x577x9)</sup> ( <b>b)(6);(b)(7)(C</b> Director, Busin Border Patrol & Facilities Mana	for awareness also. Dess Operations Division & Air and Marine Program Management Office
Adding <sup>(5x8x577x9)</sup> ( <b>b)(6);(b)(7)(C</b> Director, Busin Border Patrol & Facilities Mana	For awareness also. Mess Operations Division & Air and Marine Program Management Office agement and Engineering ties and Asset Management



Let me know if you want to have a quick call.

From:	(b) (6)			
Sent: Monda	y, November 20, 2017 8:23 AM			
To:	(b)(6);(b)(7)(C)			
Cc:	(b)(6);(b)(7)(C)	- 7	(b) (6)	
	(b) (6			

Subject: Proposal LMI 1017F00149, WO 07: Wall Replacement and RGV Gates Mid Level SME Support



LMI is pleased to submit the attached proposal for WO 07: Wall Replacement and RGV Gates Mid Level SME Support. (b) (5)




We appreciate the opportunity to submit this proposal and look forward to working with your organization. Please do not hesitate to contact (b)(6) at (b)(6) to discuss technical-related questions, or me at (b)(6) to discuss pricing and contractual-related questions.

Thank you,



Contract Administrator

7940 Jones Branch Drive, Tysons, VA 22102



Learn more at www.lmi.org or follow us on: | |

From:	(b)(6);(b)(7)(C)	
Sent: Wednesday	y, November 15, 2017 6:32 PM	
To:	(b) (6)	(b) (6), (b) (7)(C)
(b)	(6);(b)(7)(C)	r.
Cc:	(b)(6);(b)(7)(C)	
(b)(6);(b)(7)(	(C)	
Subject: [EXTER]	NAL] LMI 1017F00149, WO 07: Wall Replacement an	d RGV Gates Mid Level SME

Subject: [EXTERNAL] LMI 1017F00149, WO 07: Wall Replacement and RGV Gates Mid Level SME Support Importance: High

All –

Please provide a cost estimate for the attached Work Order. If you should have any questions, your POC is (b)(6);(b)(7)(C) can be reached at (b)(6);(b)(7)(C).

ic

#### (b)(6);(b)(7)(C)

Senior Management Analyst

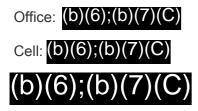
RE, Env. & Leasing Division (REEL)

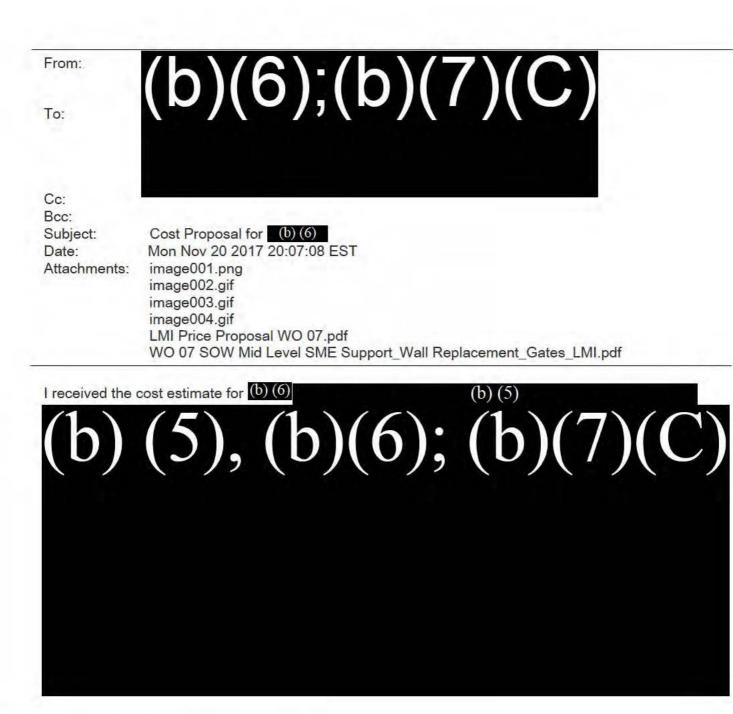
Strategic Analysis, Inc.

Border Patrol and Air and Marine (BPAM)

Program Management Office (PMO)

Facilities Management and Engineering



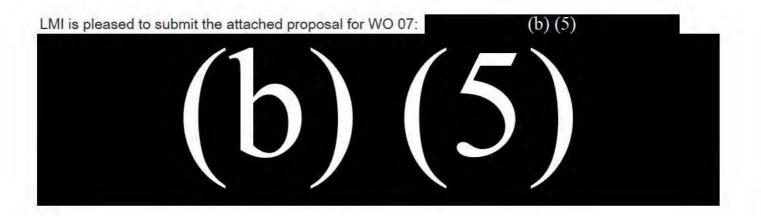


Let me know if you want to have a quick call.

From:	(b) (6)		
Sent: Monday	, November 20, 2017 8:23 AM		
To	(b)(6);(b)(7)(C)		
Cc:	(b)(6);(b)(7)(C)	;	(b) (6)
	(b) (	6)	
Subject: Prop	osal LMI 1017F00149, WO 07: \	Vall Replacement	and RGV Gates Mid Level SME

Support





We appreciate the opportunity to submit this proposal and look forward to working with your organization. Please do not hesitate to contact (b) (6) at (b) (6) to discuss technical-related questions, or me at (b) (6) to discuss pricing and contractual-related questions.

Thank you,

(b) (6)

Contract Administrator

7940 Jones Branch Drive, Tysons, VA 22102

Office: (b)(6);(b)(7)(C)

Learn more at www.lmi.org or follow us on: | |

From:	(b)(6);(b)(7)(C)	
Sent: Wednesday, Novem		
To: (b)(6);(b)(7	(b) (6) ()(C)	(b)(6);(b)(7)(C)
Cc	(b)(6);(b)(7)(C)	
(b)(6);(b)(7)(C)		
Subject: [EXTERNAL] LM	I 1017F00149, WO 07: Wall Replacement	and (b) (7)(E) Gates Mid Level SME

Support Importance: High

All –

Please provide a cost estimate for the attached Work Order. If you should have any questions, your POC is (b)(6);(b)(7)(C) can be reached at (b)(6);(b)(7)(C)

ic

### (b)(6);(b)(7)(C)

Senior Management Analyst

RE, Env. & Leasing Division (REEL)

Strategic Analysis, Inc.

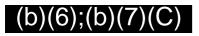
Border Patrol and Air and Marine (BPAM)

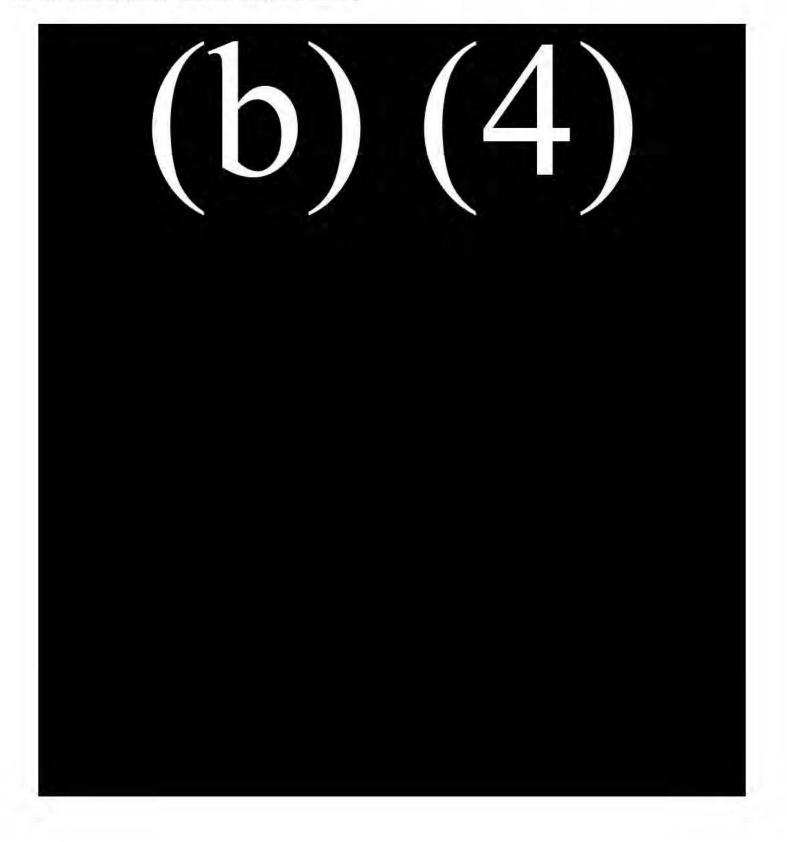
Program Management Office (PMO)

Facilities Management and Engineering

Office: (b)(6);(b)(7)(C)


Cell: (b)(6);(b)(7)(C)





# (b) (4)

### WORK ORDER ENVIRONMENTAL SME FME CONTRACT GS00F0026M TASK ORDER HSBP1017F00149



BW23 FOIA CBP 009766

Page 200 of 890

From: To:	(b)(6);(b)(7)(C)
Cc: Bcc: Subject: Date: Attachments:	RE: Travel for RGV <sup>®00®</sup> Mon Nov 20 2017 13:24:05 EST

I'm trying to set up RGV- for Tuesday and looks like we need to push RGV- to another week anyhow to accommodate prior commitments from team members, will Tuesday work for you?

### (b)(6);(b)(7)(C), P.E. LEED AP BD+C

Project Manager

Border Patrol & Air and Marine Program Management Office (BPAM PMO)

Facilities Management & Engineering

Mobile:(b)(6);(b)(7)(C)

(b)(6);(b)(7)(C)

From: (b)(6);(b)(7)(C)

Sent: Monday, November 20, 2017 7:24 AM

To: (b)(6);(b)(7)(C)

Subject: RE: Travel for RGV-

OK-I'm planning to travel to RGV on Monday and depart on Thursday. My primary goals are to visit RGV (b) (7)(E), visit Laredo for a day to observe their proposed FY17 new roads and attend any RGV kickoff meetings that may occur. There are also a couple of TI projects the local BPAM CTIMR PM wants me to look at. I'll stay on the lookout for more definitive details on the kick off meetings as you know it.

(b)(6);(b)(7)(C)

(b)(6);(b)(7)(C) P.E., PMP, Chief Engineer

Border Patrol & Air and Marine (BPAM) PMO

LMI Contractor

Mobile: (b)(6);(b)(7)(C)



From: (b)(6);(b)(7)(C)

Sent: Friday, November 17, 2017 6:05 PM To:

(b)(6);(b)(7)(C)

Subject: RE: Travel for RGV

The tentative plan was to hold the rgv meeting on Tuesday and possibly the rgv weeting on Wednesday -Thursday.

(b)(6);(b)(7)(C)

From: (b)(6);(b)(7)(C) Sent: Friday, November 17, 2017 5:26:46 PM To: (b)(6);(b)(7)(C) Subject: RE: Travel for RGV<sup>(b)(7)(E)</sup>

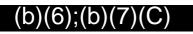
(b)(6);(b)(7)(C) do you have day picked yet?

(b)(6);(b)(7)(C) P.E., PMP, Chief Engineer

Border Patrol & Air and Marine (BPAM) PMO

LMI Contractor

Mobile: (b)(6);(b)(7)(C)



From: (b)(6);(b)(7)(C)
Sent: Friday, November 17, 2017 12:50 PM
To: (b)(6);(b)(7)(C)
Cc: (b)(6);(b)(7)(C)
Subject: RE: Travel for RGV- <sup>(b) (5)</sup>

are you able to participate

# (b)(6);(b)(7)(C)

(b)(6);(b)(7)(C)

From: (b)(6);(b)(7)(C)

Sent: Friday, November 17, 2017 8:03 AM To: (b)(6);(b)(7)(C) Subject: RE: Travel for RGV

The week after Thanksgiving.

From: (b)(6);(b)(7)(C) Sent: Thursday, November 16, 2017 6:14:50 PM To (b)(6);(b)(7)(C) Subject: RE: Travel for RGV<sup>(0)(7)(E)</sup>

When is the trip planned

From: (b)(6);(b)(7)(C) Sent: Thursday, November 16, 2017 4:38:46 PM To: (b)(6);(b)(7)(C) Subject: Travel for RGV-

### (b)(6);(b)(7)(C)

### (b) (5), (b) (7)(E)

I'm concerned to have a bunch of people outside of our PMO change their schedules to accommodate to just cancel the meeting.

### (b)(6);(b)(7)(C) P.E. LEED AP BD+C

Project Manager

Border Patrol & Air and Marine Program Management Office (BPAM PMO)

Facilities Management & Engineering

Mobile:(b)(6);(b)(7)(C)

(b)(6);(b)(7)(C)

From: To:	(b)(6);(b)(7)(C)
Cc: Bcc:	
Subject: 11/21	FW: Visit by House Natural Resource Committee - STAFFDEL TO RGV 11/20 OR
Date: Attachments:	Mon Nov 20 2017 11:05:32 EST

FYI - It appears the meeting already occurred this morning.

From: (b)(6);(b)(7)(C) Sent: Monday, November 20, 2017 8:04 AM To: (b)(6);(b)(7)(C) (b)(6);(b)(7)(C) Subject: RE: STAFFDEL TO<sup>(D)(7)(E)</sup>11/20 OR 11/21

### (b)(6);(b)(7)(C)

<sup>(b)(6)((b)(7)(C)</sup> informed me they held the meeting this morning. He's going to send us the meeting notes.

### (b)(6);(b)(7)(C)

Let us know how we can help in these discussions.

(b)(6);(b)(7)(C)

(b)(6);(b)(7)(C) PMP, CEP Sr. Environmental Specialist

LMI Government Consulting

Border Patrol & Air and Marine Program Management Office (BPAM PMO) Facilities Management and Engineering

1331 Pennsylvania Avenue, NW

Suite 1555, Mailstop 1102

Washington, DC 20229

Mobile: (b)(6);(b)(7)(C)

Mobile: (b)(6);(b)(7)(C)

(b)(6);(b)(7)(C)

Excel as a trusted strategic partner enhancing Border Patrol's proud legacy

### From: (b)(6);(b)(7)(C)

Sent: Monday, November 20, 2017 10:15 AM

To:

(b)(6);(b)(7)(C)

(b)(6);(b)(7)(C)

Subject: RE: STAFFDEL TO (D) (7)(E) 11/20 OR 11/21

Thank you<sup>(b)(6);(b)(7)(C)</sup>

b)(6);(b)(7)(C)

(b)(5)

. Do you have a copy of the Public Affairs Guidance for RGV sector that contains the talking points specific to the environmental planning at the refuge?

From: (b)(6);(b)(7)(C)
Sent: Monday, November 20, 2017 7:04 AM
To (b)(6);(b)(7)(C)
Cc: (b)(6);(b)(7)(C)
Subject: FW: STAFFDEL TO (()(7)(E)11/20 OR 11/21

### (b)(6);(b)(7)(C)

See (b)(6)(b)(7)(C) email below. He was able to get the info he needed from previous emails I sent to their team about NEPA (I was out on Friday). He and I have discussed this meeting this morning and they are planning to have the meeting today.

please let us know if there will be a call in number.

Thanks!

### (b)(6);(b)(7)(C)

### (b)(6);(b)(7)(C) PMP, CEP

Sr. Environmental Specialist

LMI Government Consulting Border Patrol & Air and Marine Program Management Office (BPAM PMO) Facilities Management and Engineering

1331 Pennsylvania Avenue, NW

Suite 1555, Mailstop 1102

Washington, DC 20229

Mobile: (b)(6);(b)(7)(C)

Mobile: (b)(6);(b)(7)(C)

(b)(6);(b)(7)(C)

Excel as a trusted strategic partner enhancing Border Patrol's proud legacy

From: (b)(6);(b)(7)(C) Sent: Thursday, November 16, 2017 3:21 PM To: (b)(6);(b)(7)(C) Subject: FW: STAFFDEL TO (b)(7)(E) 11/20 OR 11/21

### Hi<sup>(b)(6);(b)(7)(C)</sup>

Could you please send me a few bullets on NEPA so I can be prepared to brief the STAFFDEL Attorney? It's been a couple years since I've had to deal directly with NEPA and other best environmental practices. Thanks!

V/r,

### (b)(6);(b)(7)(C)

Supervisory Border Patrol Agent

(b) (7)(E) Wall Project Delivery Team

Office # (b)(6);(b)(7)(C)

From: (b)(6);(b)(7)(C) Sent: Thursday, November 16, 2017 2:13 PM To: (b)(6);(b)(7)(C) Cc: (b)(6);(b)(7)(C) Cc: (b)(6);(b)(7)(C) Subject: STAFFDEL TO<sup>(b) (7)(E)</sup>11/20 OR 11/21

Heads up...

(b)(6);(b)(7)(C) will be reaching out to Assistant Chief (b)(6);(b)(7)(C) to hopefully schedule and gather more details for Monday, November 21st.

Visit – STAFFDEL – House Natural Resources Committee

\*Date: 11/20 or 21/2017 \*Time: TBD \*Location: <sup>(b) (7)(E)</sup> AOR – Santa Ana; CPC \*POC: MSS <sup>(b)(6)(0)(7)(C)</sup>; SBPA (b)(6);(b)(7)(C)

Note: (b) (6) an attorney with House Natural Resources Committee is requesting a tour/briefing in (b) (7)(E) on Monday November 20th or Tuesday November 21st. Federal lands fall under the Committee's jurisdiction and (b) (6) works on NEPA issues for the Committee. (b) (6) wants to understand the federal lands areas and NEPA concerns CBP faces when operating in these areas of interest. He wants to visit the (b) (7)(E) area that has been identified for wall construction. He also wants to observe some of the facilities CBP has deployed in the region.

Respectfully,

### (b)(6);(b)(7)(C)

Special Operations Supervisor

**Communications Branch** 

**RGV Sector HQ** 

- O (b)(6);(b)(7)(C)
- C:(b)(6);(b)(7)(C)

# (b)(6);(b)(7)(C)

From: To:	(b)(6);(b)(7)(C)
Cc:	
Bcc: Subject: Border Wall (10 Date: Attachments:	FW: FOR REVIEW - Priority 1 - Entrance Cnf follow-up Review of CBP's Southwest 02336) DUE: 11/17 @ 5PM (Fri) LEAD: (b)(6);(b)(7)(C) Mon Nov 20 2017 10:17:05 EST 20171115_MP_TEGR_12_ver100.pptx G2.20 Mod_Signed.pdf MR FY17 Overview_V6 with Projects.pdf PRD_RGV PF Gates_Phase -2- FINAL SIGNED.pdf PRD_RGV
No issues here (b)(6);(b)(7)(C)	- any issues?

Director, Business Operations Division Border Patrol & Air and Marine Program Management Office Facilities Management and Engineering Office of Facilities and Asset Management Mobile: (b)(6);(b)(7)(C)

 From:
 (b)(6);(b)(7)(C)

 Sent: Monday, November 20, 2017 10:03 AM

 To:
 (b)(6);(b)(7)(C)

 Cd
 (b)(6);(b)(7)(C)

Subject: FW: FOR REVIEW - Priority 1 - Entrance Cnf follow-up Review of CBP's Southwest Border Wall (102336) DUE: 11/17 @ 5PM (Fri) LEAD: (b)(6);(b)(7)(C) Importance: High

Back to the top of your email! :-)

### (b)(6);(b)(7)(C)

Team Lead, Communications Communications and Workforce Strategy Business Operations Division Border Patrol & Air and Marine Program Management Office (BPAM PMO) Facilities Management & Engineering From: (b)(6);(b)(7)(C) Sent: Sunday, November 19, 2017 1:56 PM To: (b)(6);(b)(7)(C) Cc: (b)(6);(b)(7)(C) Subject: FW: FOR REVIEW - Priority 1 - Entrance Cnf follow-up Review of CBP's Southwest Border Wall (102336) DUE: 11/17 @ 5PM (Fri) LEAD: (b)(6);(b)(7)(C) Importance: High

Good Afternoon,

(b)(6):(b)(7)(C), please let me know if the response for #2 and the attached documents in response to #1 &3 are approved to submit.

1.A copy of the Testing and Evaluation Plans for both the (b) (7)(E) prototypes and for the planned construction in RGV. Attached, see below

2.GAO wants to clarify	(b) (5)	
Please confirm whether this is correct.		_
(b)(6);(b)(7)(C)- proposed response for review:	(b) (5)	
3.Is there additional documentation you could prov		

2 PRD's, hydrology contract, and map of RGV segments attached, see below

Thank you,

### (b)(6);(b)(7)(C) Team Lead, Communications Communications and Workforce Strategy Business Operations Division Border Patrol & Air and Marine Program Management Office (BPAM PMO) Facilities Management & Engineering Mobile: (b)(6);(b)(7)(C) (b)(6);(b)(7)(C)

From: (b)(6);(b)(7)(C)

Sent: Friday, November 17, 2017 2:52 PM To: (b)(6);(b)(7)(C) Cc (b)(6);(b)(7)(C) Subject: FOR REVIEW - Priority 1 - Entrance Cnf follow-up Review of CBP's Southwest Border Wall (102336) DUE: 11/17 @ 5PM (Fri) LEAD: (b)(6);(b)(7)(C) Importance: High
Hi <sup>(b)(b)(c)(c)</sup> please hold on submitting, need (b)(6);(b)(7)(C) input, and a few additional documents.
1.A copy of the Testing and Evaluation Plans for both the (b) (7)(E) prototypes and for the planned construction in RGV. (b)(6);(b)(7)(C) - can you please provide T&E plans for the prototypes? Also, do we have T&E for RGV?
2.GAO wants to clarify (b) (5) Please confirm whether this is correct.
(b)(6);(b)(7)(C) proposed response for review: (b) (5)
3.Is there additional documentation you could provide detailing the plans for RGV?
2 PRD's and hydrology contracts attached.
• can you please provide map of RGV segments?
(b)(6);(b)(7)(C) Team Lead, Communications Communications and Workforce Strategy Business Operations Division Border Patrol & Air and Marine Program Management Office (BPAM PMO) Facilities Management & Engineering Mobile: (b)(6);(b)(7)(C) (b)(6);(b)(7)(C)
From: (b)(6);(b)(7)(C) Sent: Friday, November 17, 2017 8:52 AM To: (b)(6);(b)(7)(C) Cc: (b)(6);(b)(7)(C) Subject: FW: NEW TASK: Priority 1 - Entrance Cnf follow-up Review of CBP's Southwest Border Wall (102336) DUE: 11/17 @ 5PM (Fri) LEAD: (b)(6);(b)(7)(C) Importance: High

Hi <sup>(b)(6);(b)(7)(C)</sup>

1

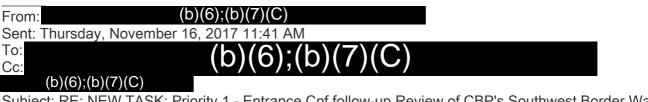
Just a friendly reminder-this is due NLT 5:00 PM today 11/17! Let me know if the attachments below are what should go forward.

Thanks!

### (b)(6);(b)(7)(C)

Communications Specialist, Business Operations Division Strategic Analysis, Inc. Border Patrol & Air and Marine Program Management Office (BPAM PMO) Facilities Management & Engineering Mobile: (b)(6);(b)(7)(C) (b)(6);(b)(7)(C)

Excel as a trusted strategic partner enhancing Border Patrol's proud legacy.



Subject: RE: NEW TASK: Priority 1 - Entrance Cnf follow-up Review of CBP's Southwest Border Wall (102336) DUE: 11/17 @ 5PM (Fri) LEAD: (b)(6);(b)(7)(C)

### Hi <sup>(b)(6);(b)(7)(C)</sup>

Thanks,

### (b)(6);(b)(7)(C)

Communications Specialist, Business Operations Division Strategic Analysis, Inc. Border Patrol & Air and Marine Program Management Office (BPAM PMO) Facilities Management & Engineering Mobile: (b)(6);(b)(7)(C) (b)(6);(b)(7)(C)

Excel as a trusted strategic partner enhancing Border Patrol's proud legacy.

From: (b)(6);(b)(7)(C)	
Sent: Tuesday, November 14,	
To:	(b)(6);(b)(7)(C)
Cc:	
(b)(6);(b)(7)(C)	

Subject: RE: NEW TASK: Priority 1 - Entrance Cnf follow-up Review of CBP's Southwest Border Wall (102336) DUE: 11/17 @ 5PM (Fri) LEAD: (b)(6);(b)(7)(C)

Thanks remind me tomorrow to follow up with our folks on the response please. If with it, we can take a break for 15 and finalize the response tomorrow.

### (b)(6);(b)(7)(C)

Chief, Portfolio Management and Analysis (PMA) Branch Border Patrol & Air and Marine Program Management Office Mobile: (b)(6);(b)(7)(C) Office: (b)(6);(b)(7)(C)

### (b)(7)(E)

From:	(b)(6);(b)(7)(C)
Sent: T	uesday, November 14, 2017 10:01 AM
To: Cc:	(b)(6);(b)(7)(C)
(	b)(6);(b)(7)(C)
Subject	:: NEW TASK: Priority 1 - Entrance Cnf follow-up Review of CBP's Southwest Border Wall

(102336) DUE: 11/17 @ 5PM (Fri) LEAD: (b)(6);(b)(7)(C)

### Hi(b)(6);(b)(7)(C)

(Just an official email for tracking regarding this task) GAO has some follow up questions/additional information requests from the entrance conference.

The questions are as follows:

1.A copy of the Testing and Evaluation Plans for both the (b) (7)(E) prototypes and for the planned construction in RGV.

Do we have T&E for RGV? (b)(6);(b)(7)(C) need also for prototypes

2.GAO wants to clarify whether	(b) (5)	
and the Marke SMMACLESS - 10		

Please confirm whether this is correct.

(b)(5)

3.Is there additional documentation you could provide detailing the plans for RGV?

2 PRDs and maps and hydrology contracts

FYSA - GAO has requested that the DAL arrange initial meeting with the DHS Budget Office, PA&E Division, and CAD.

This is due NLT 5:00 PM on Friday, 11/17! (Please disregard the previous deadline (b)(6);(b)(7)(C) provided-our deadline is a bit earlier due to the fact that we have to submit to FM&E and they submit to OFAM). Left the email chain below for reference.

### Thanks!

### (b)(6);(b)(7)(C)

Communications Specialist, Business Operations Division Strategic Analysis, Inc. Border Patrol & Air and Marine Program Management Office (BPAM PMO) Facilities Management & Engineering Mobile: (b)(6);(b)(7)(C) (b)(6);(b)(7)(C)

Excel as a trusted strategic partner enhancing Border Patrol's proud legacy.

From:	(b)(6);(b)(7)(C)		-	
Sent: Tue	sday, November 14, 201	7 7:52 AM		
To:		(b)(6);(b)(7)(C)		
	(b)(6);(b)(7)(C)			-
Cc:		(b)(6)	;(b)(7)(C)	
	(b)(6);(b)(7)	(C)		

Subject: RE: Priority 1 - Entrance Cnf follow-up Review of CBP's Southwest Border Wall (102336)

Looping in FM&E/BPAM taskings. Please provide your response to OFAM Taskings by 10am on Monday 11/20.

Thank you!

### (b)(6);(b)(7)(C)

Senior Task Manager Agile Group Office of Facilities and Asset Management U.S. Customs and Border Protection Mobile: (b)(6);(b)(7)(C) (b)(6);(b)(7)(C)

From: (b)(6);(b)(7)(C)Sent: Monday, November 13, 2017 3:54 PM

### To: (b)(6);(b)(7)(C)

Cc:

(b)(6);(b)(7)(C)

(b)(6);(b)(7)(C)

Subject: FW: Priority 1 - Entrance Cnf follow-up Review of CBP's Southwest Border Wall (102336) Importance: High

Good afternoon (b)(6);(b)(7)(C)

Please see the request from PAB below. GAO has some follow up questions/additional information requests from the entrance conference for which the responses are due NLT COB Monday, November 20, 2017.

Best regards,

### (b)(6);(b)(7)(C)

Task Manager Agile Group Office of Facilities and Asset Management U.S. Customs and Border Protection

### (b)(6);(b)(7)(C)

From: (b)(6);(b)(7)(C) On Behalf Of OFAM Business Operations Program Accountability Executive Support

Sent: Monday, November 13, 2017 3:42 PM

To: OFAM-TASKINGS (b) (7)(E)

Cc: OFAM Business Operations Program Accountability Executive Support (b) (7)(E)

### Subject: FW: Priority 1 - Entrance Cnf follow-up Review of CBP's Southwest Border Wall (102336) Importance: High

Good afternoon,

GAO has some follow up questions/additional information requests from the entrance conference for which the responses are due NLT COB Monday, November 20, 2017.

Please assign to

(b)(6);(b)(7)(C)

The questions are as follows:

1.A copy of the Testing and Evaluation Plans for both the (b)(7)(E) prototypes and for the planned construction in RGV.

2.GAO wants to clarify	(b) (5)	?
Please confirm whether this is correct.		

3.Is there additional documentation you could provide detailing the plans for RGV?

FYSA - GAO has requested that the DAL arrange initial meeting with the DHS Budget Office, PA&E Division, and CAD.

Best,

### (b)(6);(b)(7)(C)

Communications Business Operations Program Accountability Branch Bayfirst Solutions, LLC 6650 Telecom Dr. Indianapolis, IN 46278 Work (b)(6);(b)(7)(C)



Subject: Priority 1 - Entrance Cnf follow-up Review of CBP's Southwest Border Wall (102336) Importance: High

All:

GAO has sent the following questions in regard to its review of "CBP's Southwest Border Wall," (102336). Please provide your responses to me no later than November 20th. If further internal discussion is need please let me know as soon as possible.

1.A copy of the Testing and Evaluation Plans for both the (b)(7)(E) prototypes and for the planned construction in RGV.

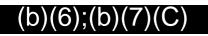
2.GAO wants to clarify	(b) (5)	

Please confirm whether this is correct.

3.Is there additional documentation you could provide detailing the plans for RGV?

FYSA - GAO has requested that the DAL arrange initial meeting with the DHS Budget Office, PA&E Division, and CAD.

(b)(6);(b)(7)(C) Component Audit Liaison U.S. Customs and Border Protection Washington, DC (b)(6);(b)(7)(C)



# **Border Wall Mock-ups and Prototypes**

Test Event Gate Review 1/2 (TEGR-1/2) Systems Analysis & Evaluation Branch 15 November 2017



U.S. Customs and Border Protection

# (b)(6);(b)(7)(C)

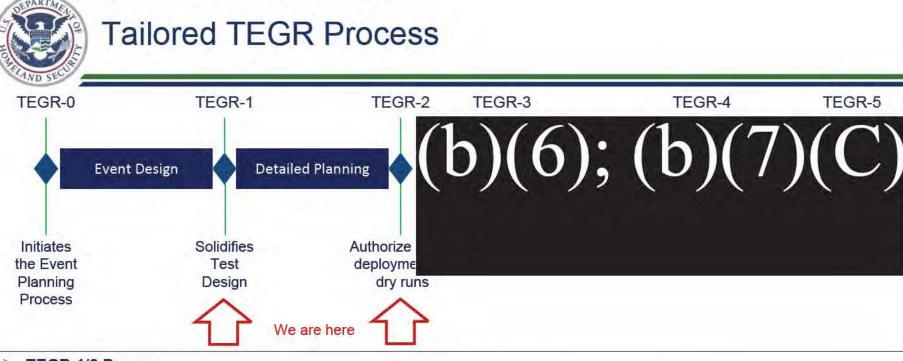
Test Lead, Mock-ups and Prototypes Test Test and Evaluation Section Systems Analysis and Evaluation Branch Office of Acquisition, Enterprise Services



# Agenda

- TEGR Process
- TEGR-1/2 Entry Criteria
- Purpose and Objectives
- Test Schedule
- Estimated Cost
- Test Articles
- Test Strategy
- Test Design
- Test Reporting
- Assumptions, Limitations, and Risks
- Data Verification and Validation Process
- Test Team Support and Instrumentation
- Test Suspension Criteria
- > TEGR-1/2 Exit Criteria





### TEGR-1/2 Purpose

To obtain consensus from all stakeholders on the test design and provide a status of test readiness

### Focus of TEGR-1/2

- Test Requirements
- Initial Test Readiness
- Test Documentation
- Test Design
- Data Collection Process
- Cost and Schedule
- Expected Result of TEGR-1/2
  - Memorandum signed by the stakeholders indicating consensus on test design and authorization to travel and execute dry runs



# TEGR-1/2 Entry/Exit Criteria

### TEGR-1/2 Tailored Entrance Criteria

- Draft Test Plan
- Draft Test Procedures
- Test schedule
- Event cost estimate
- System Under Test documented
- Test logistics finalized

### TEGR-1/2 Tailored Exit Criteria

- □ Consensus approval of TEGR-1/2 by stakeholders
- □ TEGR-1/2 meeting minutes with action items



# Purpose and Objectives

### Purpose

To provide input to the Border Wall design specification team

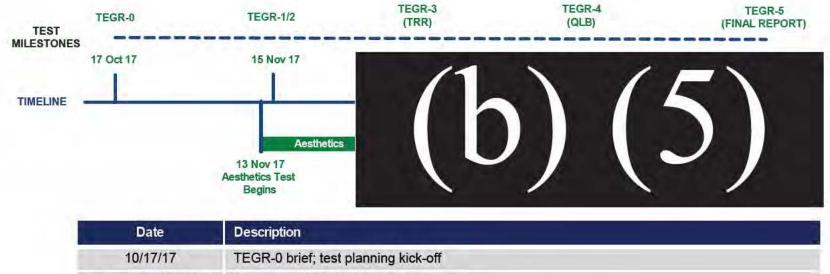
## Objectives

- TO 1: To characterize the performance of the Solid Concrete Wall Mock-ups and Prototypes against the Threshold and Objective requirements in the Solid Concrete Border Wall Design/Build IDIQ Contract C.3.1 Proposal Border Wall Design Considerations
- TO 2: To characterize the performance of the Other Border Wall Mock-ups and Prototypes against the Threshold and Objective requirements in the Border Wall Design/Build IDIQ Contract Section C.3.1 Proposal Border Wall Design Considerations
- TO 3: To provide stakeholder and subject matter expert feedback on the Border Wall Mock-ups and Prototypes





# **Test Schedule**

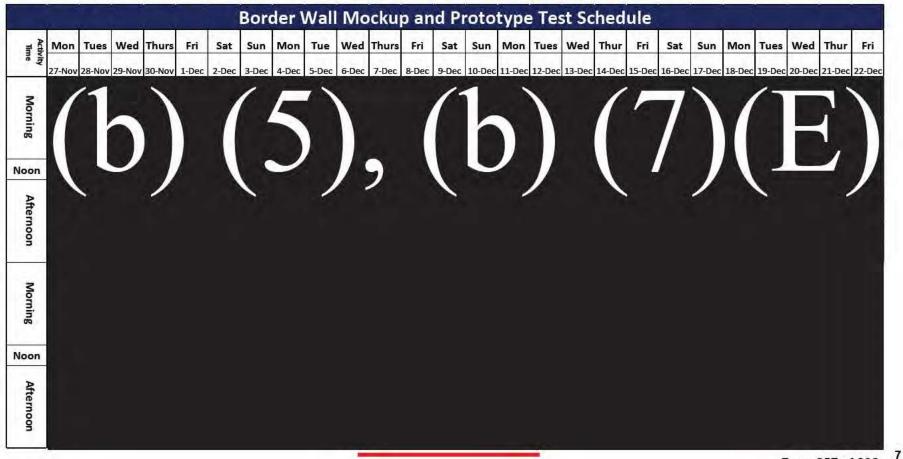


10/17/17	TEGR-0 brief; test planning kick-off		
10/24/17 - 10/26/17	Constructability Test Case and site survey		
11/13/17 - 12/22/17	Aesthetics Paired Comparison Test (in DC area and San Diego)		
11/15/17 - 11/16/17	On-site Test Design Review		
11/15/17	TEGR-1/2 brief; technical test design review and initial test readiness review		
11/27/17			
11/28/17 - 12/1/2017			
12/1/2017			
12/4/2017 - 12/21/17			
1/3/18			
2/5/18			



# **Test Execution Schedule**

- Testing executed Mon-Fri, weekends are off to align with Border Patrol schedule
- Testing ~10 hours/day, daylight hours only
- Contingency days allow for weather, VIP visits, and unforeseen delays
- Test may conclude earlier than 12/21 if contingency days are not used





# **Estimated Cost**

Support Provided	Organization	People	Estimated Cost
Integrated Test Team On-Site Visit	TEB, OA and LSOTA, OS	(b)(6); (b)(7)(C); (b)(7)(E)	(b)(5)
Integrated Test Team Test Event Support	TEB, OA and LSOTA, OS		
Structural Design SME Support	ERDC		
Design Review Team	USACE		
	USBP		
	USBP BORTAC Tactical Unit		
	Special Forces Group 7th Group SOCOM		
	NA	NA	
		Grand Total	





# Test Articles (Prototypes)





# Test Articles (Mock-ups)






# Mock-ups and Prototypes Test Strategy

For Official Use Only



# Mock-ups and Prototypes Test Strategies

### - Test



### > Inspection

 Constructability – Provide characterization statement from the OFAM construction experts that observed the prototype construction

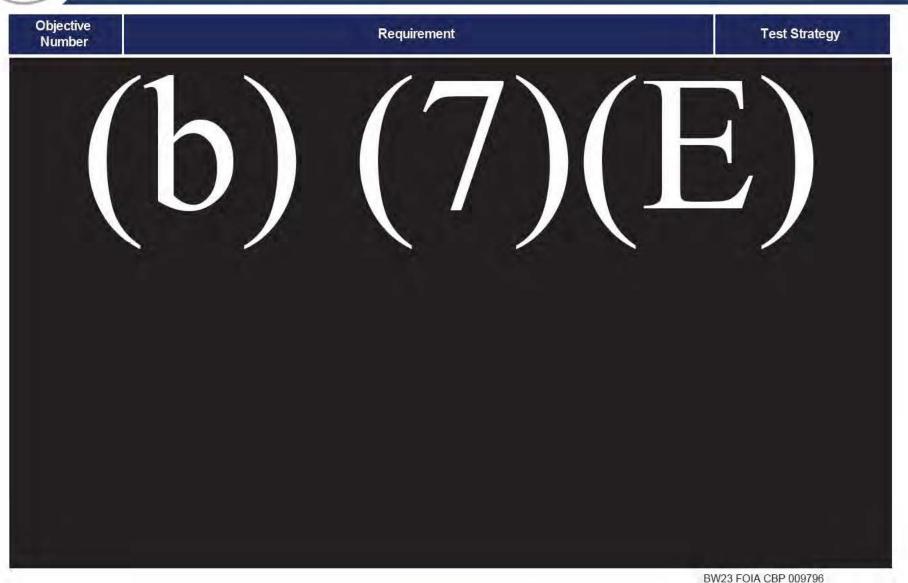
### > Analysis

Design Review – Provide characterization statement from Design Review Board consisting of Army Corps of Engineers, Design Specification Team, and OFAM representatives of the full design package

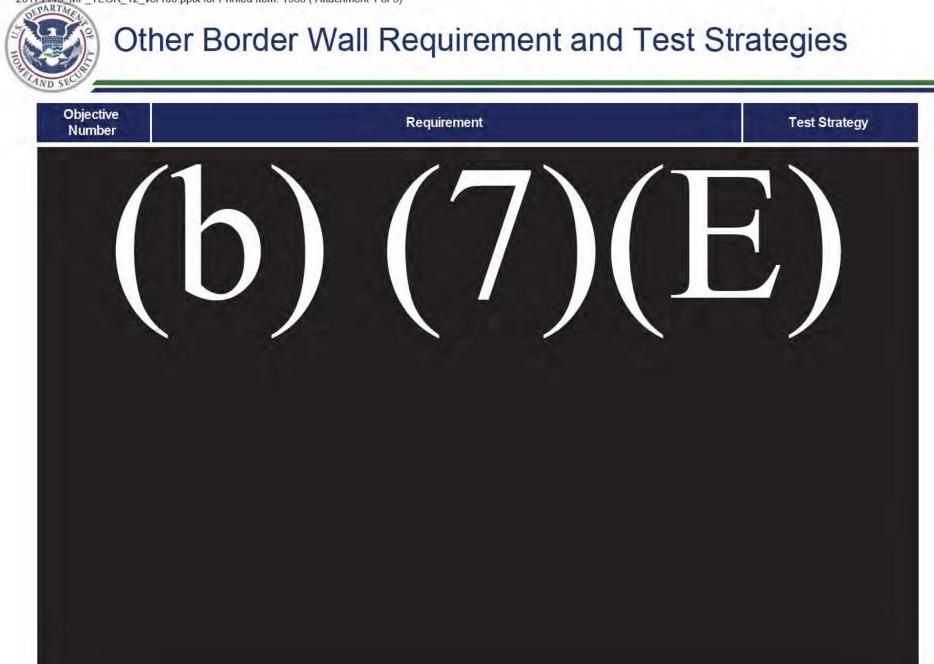




# Solid Concrete Wall Requirements and Test Strategies

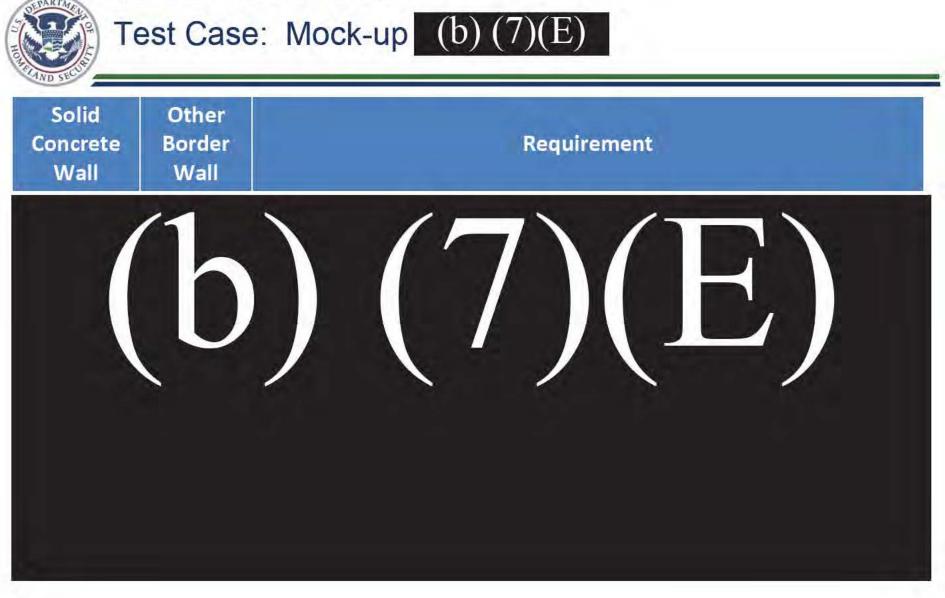


201 OIN ODE 008180



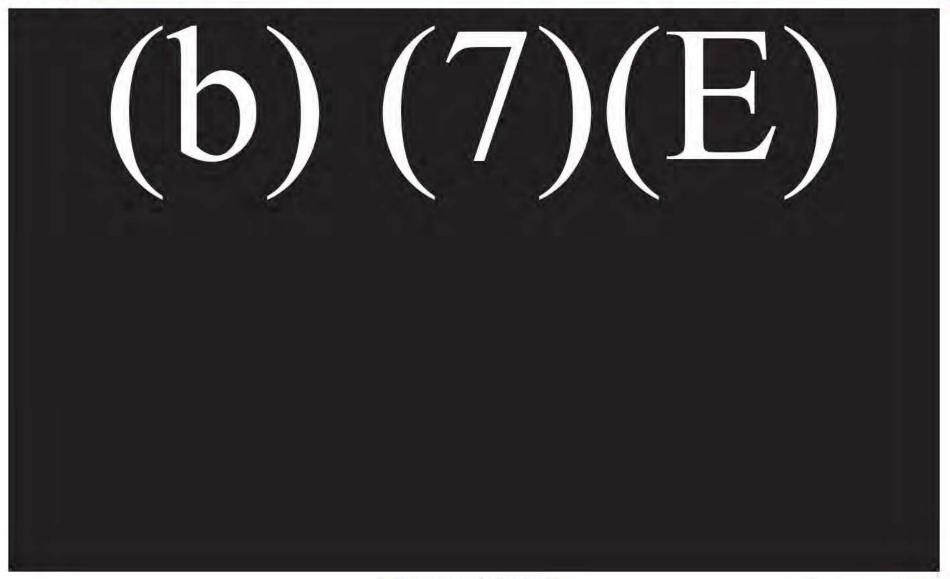


# Mock-ups and Prototypes Test Designs



For Official Use Only

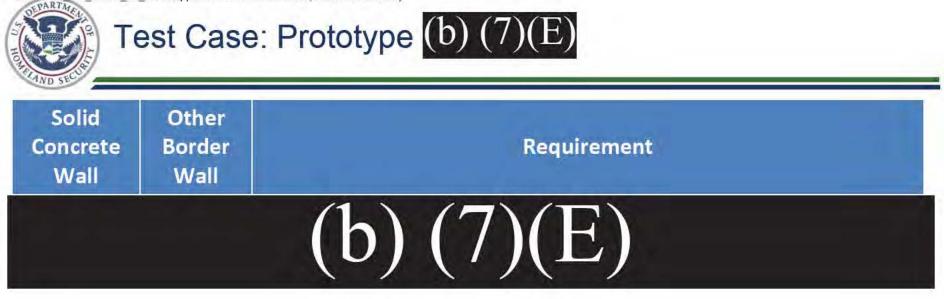




















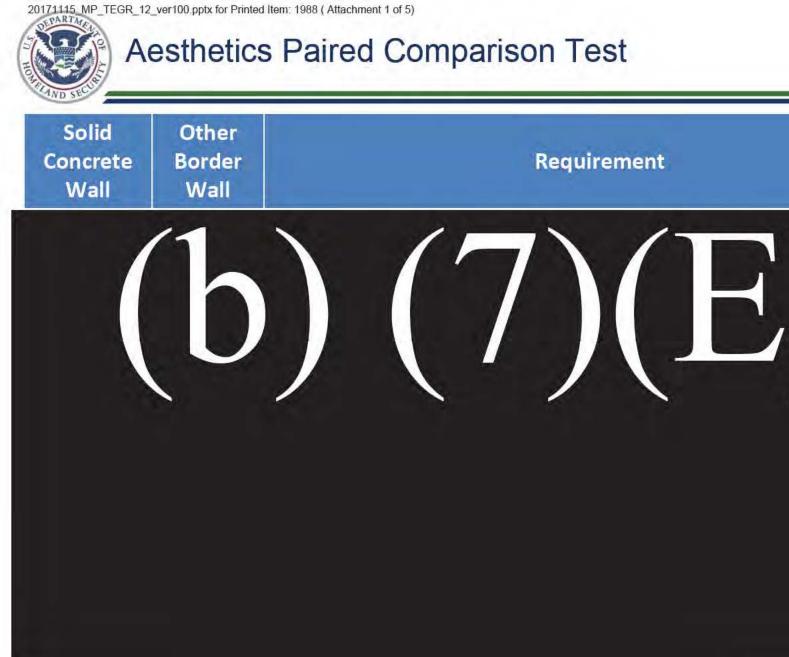




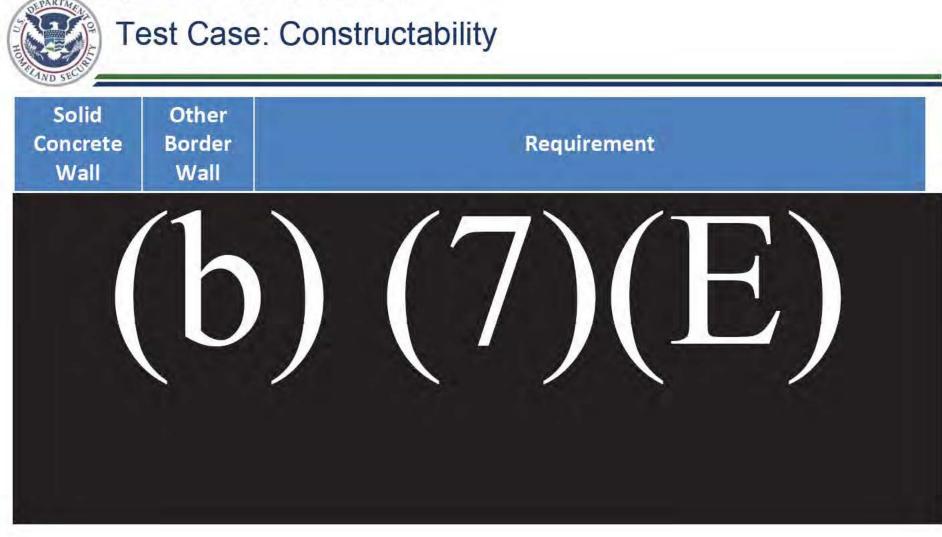















BW23 FOIA CBP 009806

Page 273 of 890 23



# Constructability







For Official Use Only



## **Design Review**







# **Test Reporting**








### Assumptions



For Official Use Only

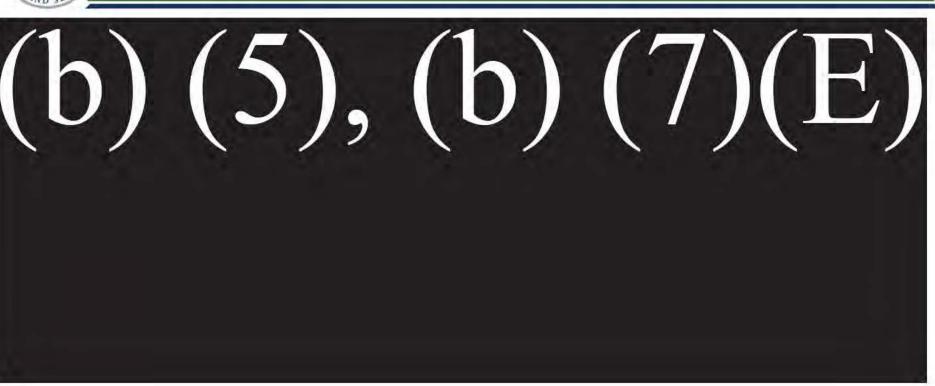


# Limitations









For Official Use Only



# **Data Verification and Validation Process**

### Performed by:

- Data Collector
- Data Manager
- Test Execution Analyst
- Test Lead/Director

### V&V Activities

- Confirm completeness of data forms
- Confirm format of data elements
- Tracking of test procedure results to the requirements and test objectives

### Key data elements for V&V

- Data forms
- Recorded Video





# **Test Suspension Criteria**

- Safety concerns due to weather or operational activity (per direction from USBP)
- > Deviations to the test plan as described in test plan (minor, moderate, major)
- Operability and safety of the border wall mock-ups and prototypes



# **Training Status**

All test team members will be trained on-site during the test preparation period 28 November to 1 December 2017



# Test Safety



### Plan Coverage:

- First Aid and Treatment
- Personal Protective Equipment
- Fall Prevention and Protection
- Electrical Safety



- Fire Protection and Prevention
- Materials Handling, Storage, Use, and Disposal
- Work Area Illumination and Cleanliness
- Risk





- Consensus approval of TEGR-1/2 by stakeholders; program manager, user representative, and OA systems engineering
- Memorandum signed by the stakeholders providing concurrence on the test design and authorization to travel and execute dry runs




# **Questions?**


# Actions?

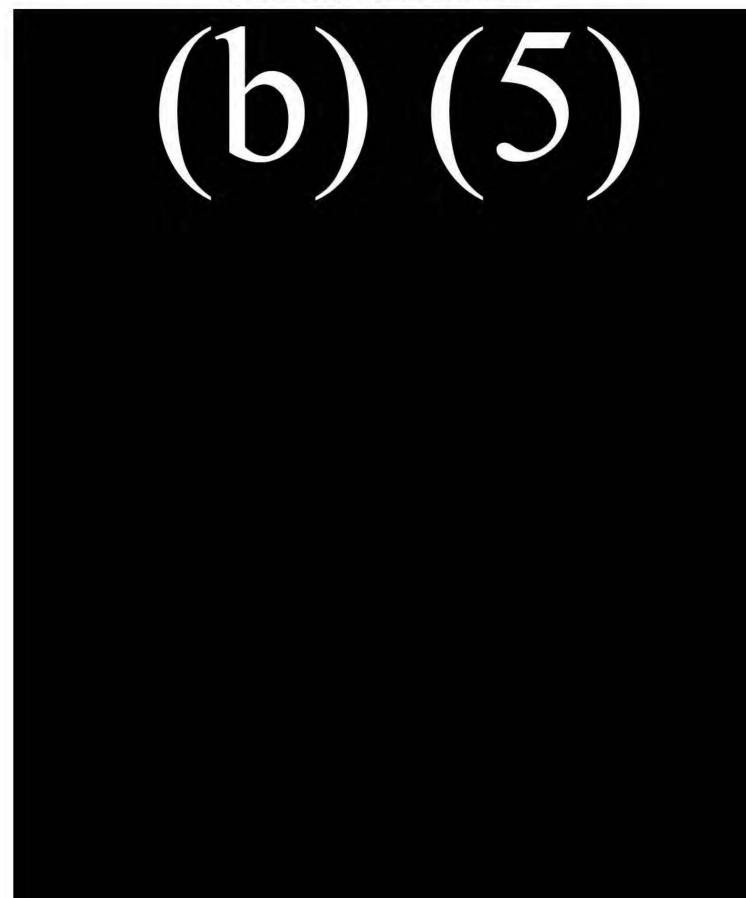
For Official Use Only

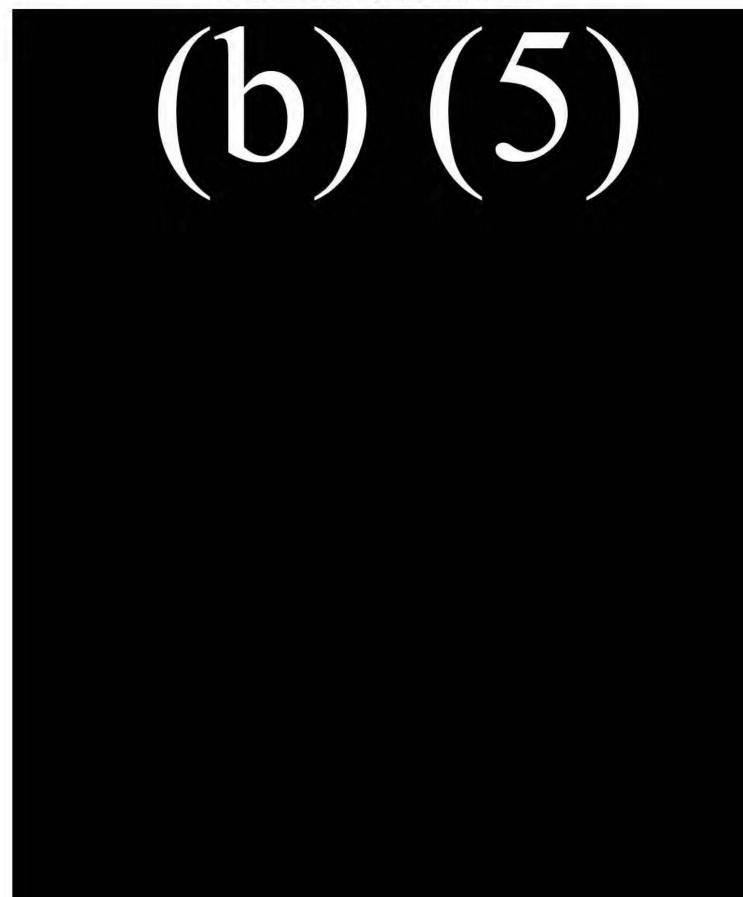
# (b) (5)


G2.20\_Mod\_Signed.pdf for Printed Item: 1988 (Attachment 2 of 5)

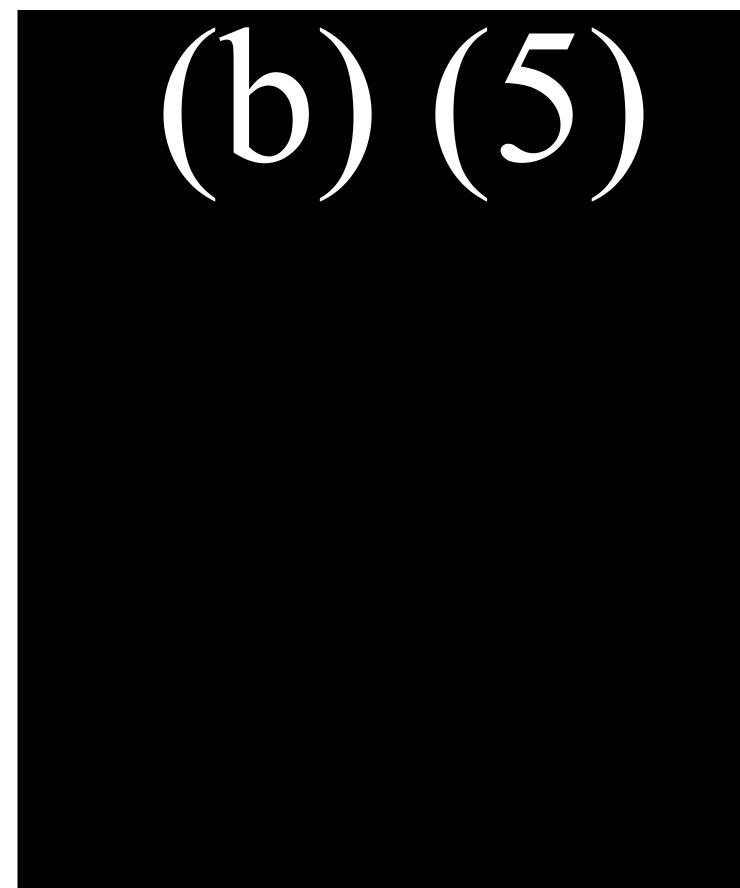




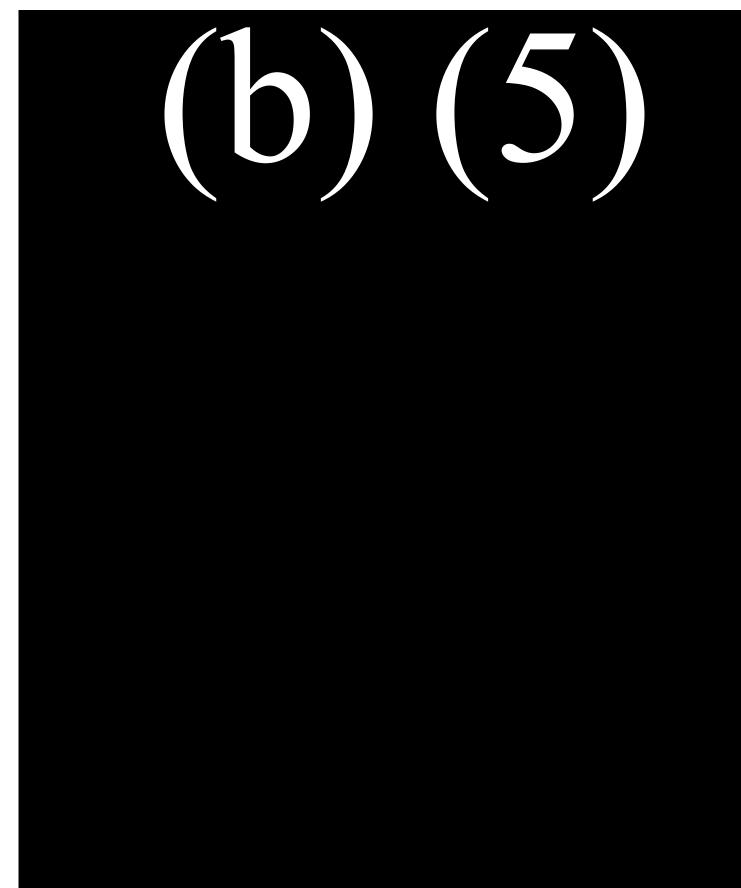




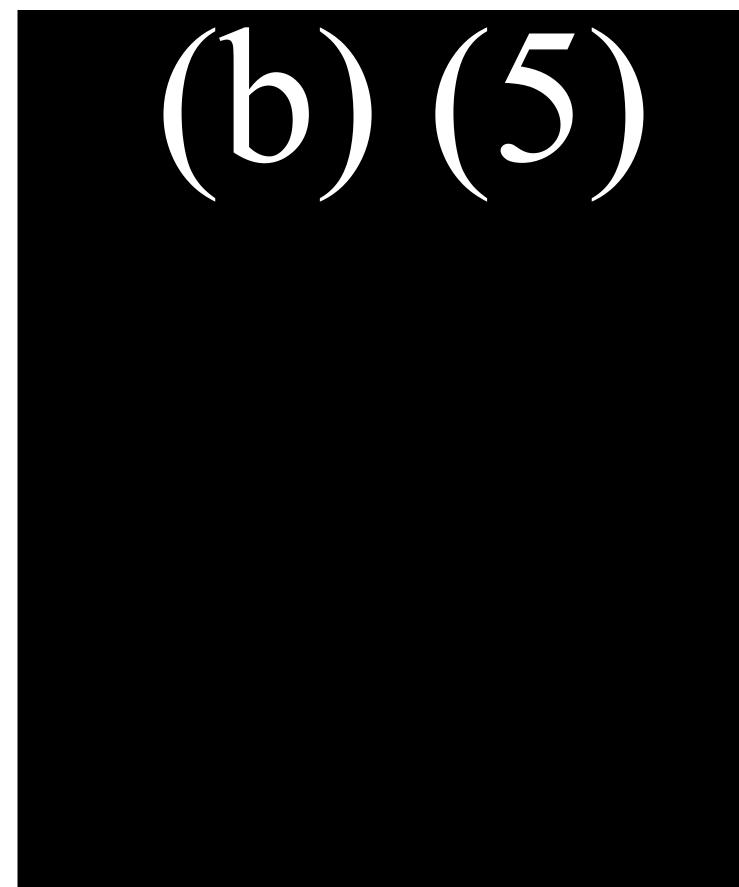
























Task Order under Contract No. W9126G-15-D-0009 Architect and Engineer Services for the Design of Floodwall,


# (b) (5), (b) (7)(E)







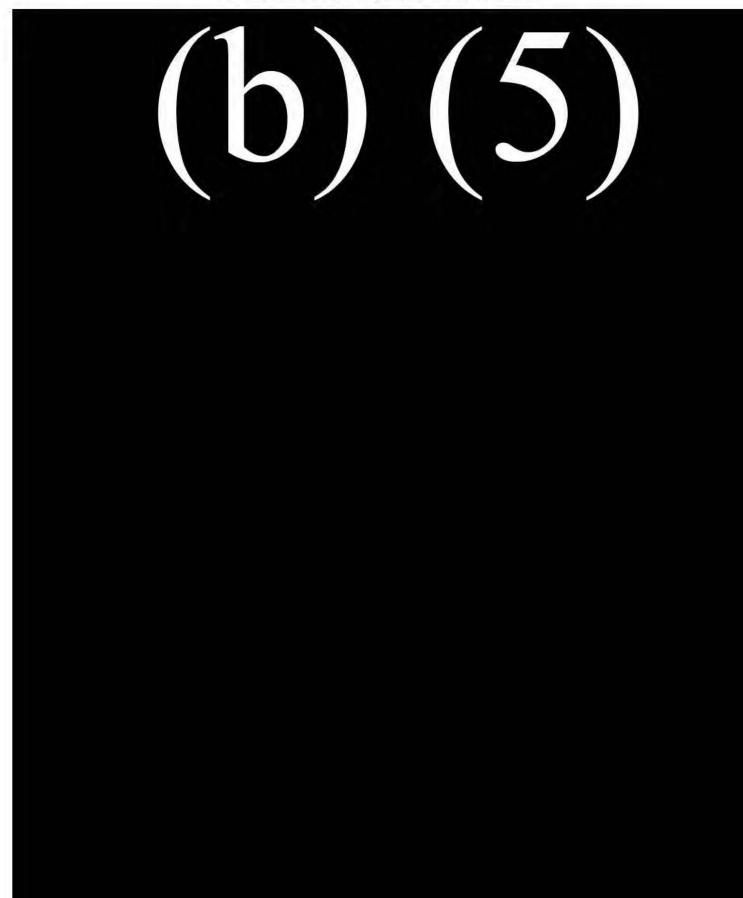

















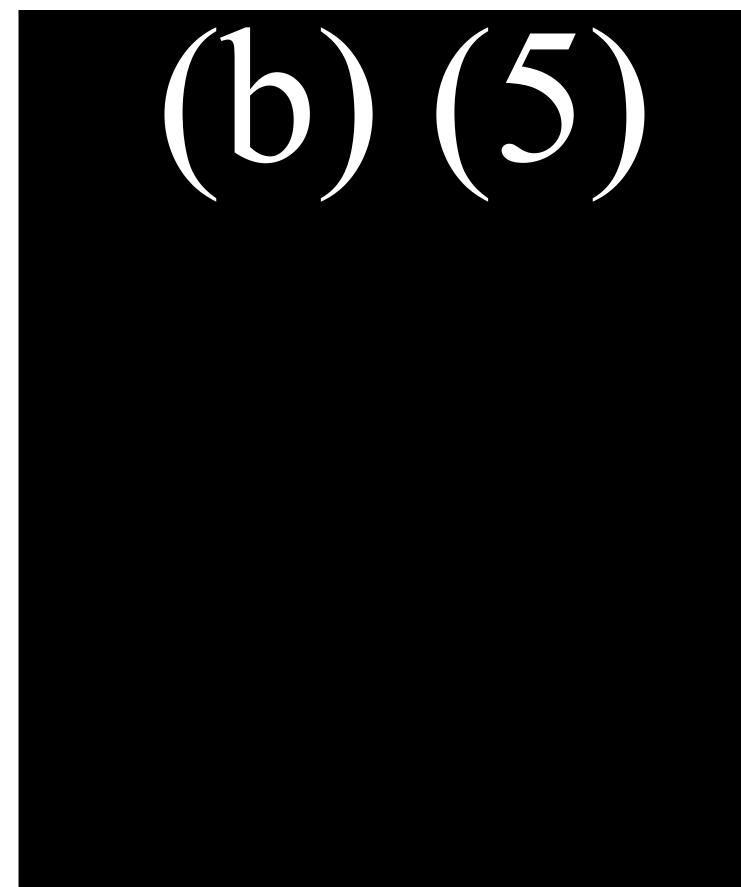


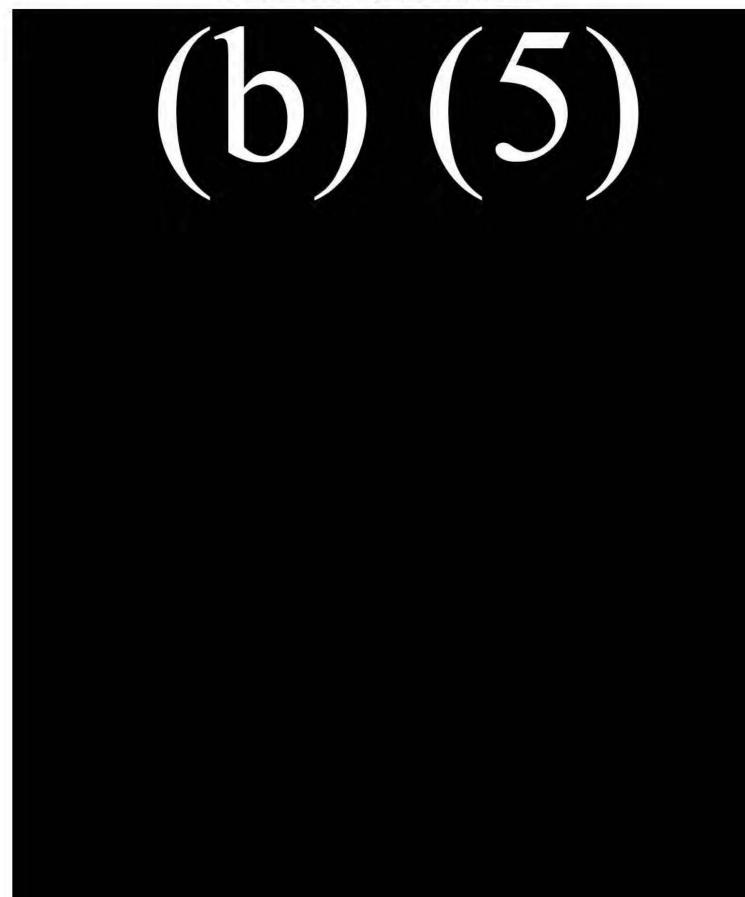














Task Order under Contract No. W9126G-15-D-0009 Architect and Engineer Services for the Design of Floodwall,

# (b) (5), (b) (7)(E)









































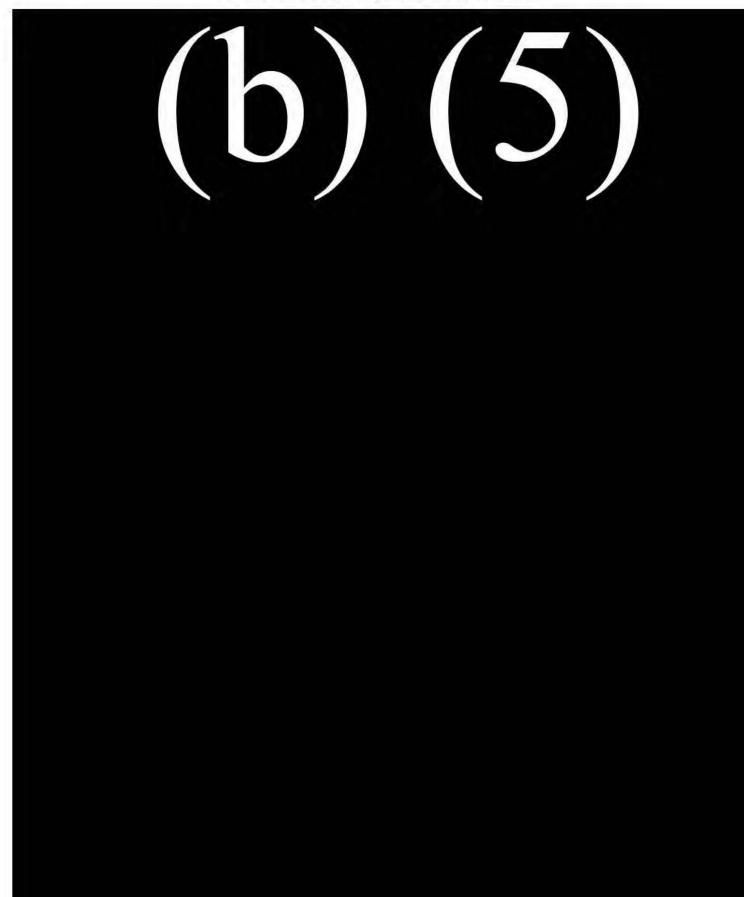




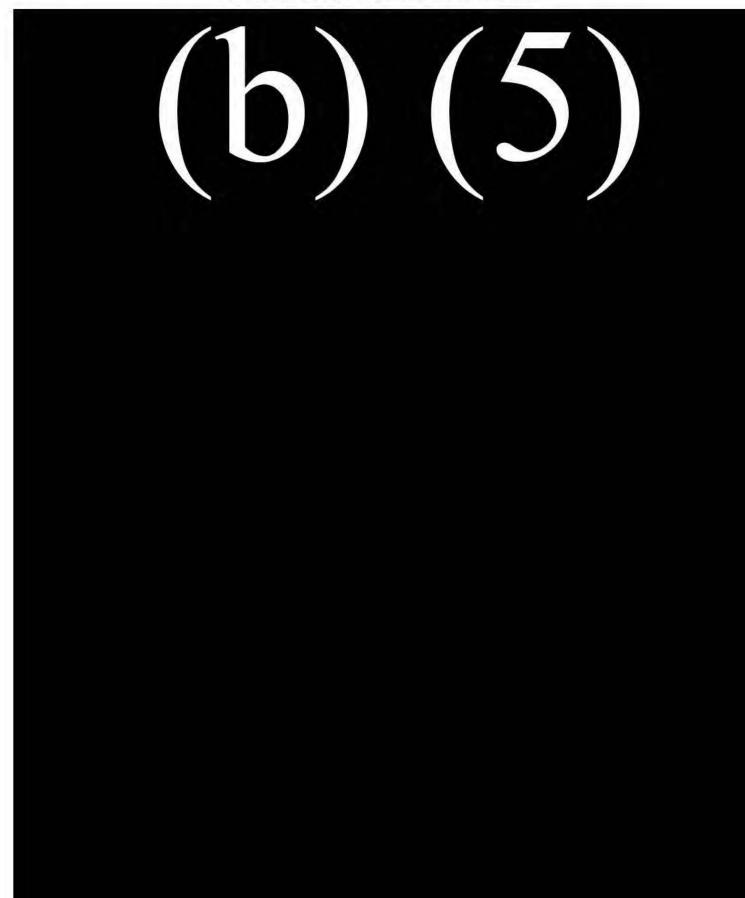











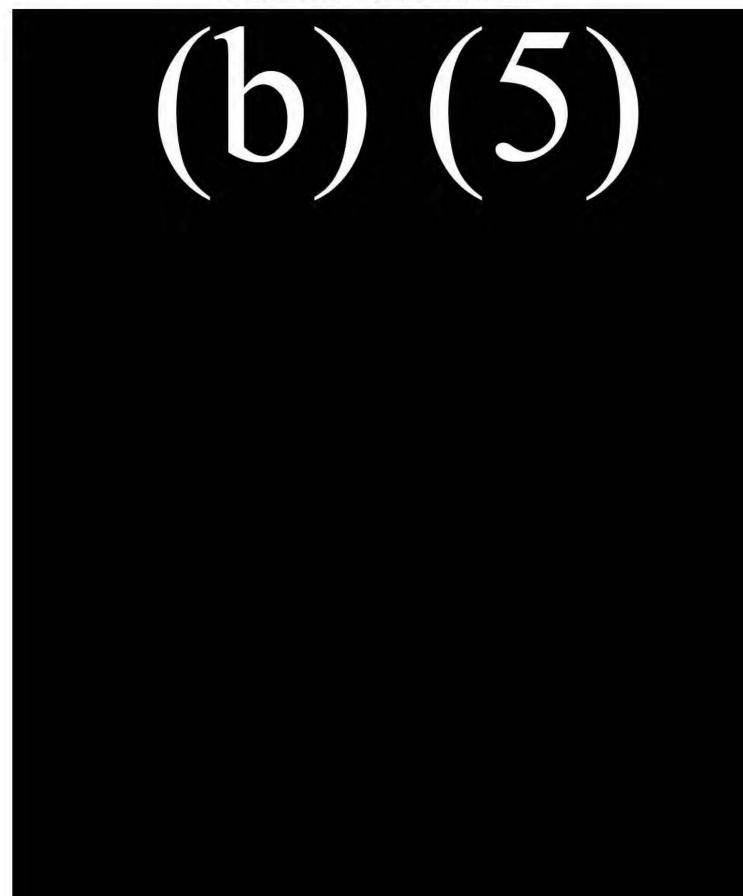












Task Order under Contract No. W9126G-15-D-0009 Architect and Engineer Services for the Design of Floodwall,

Task Order under Contract No. W9126G-15-D-0009 Architect and Engineer Services for the Design of Floodwall,

Task Order under Contract No. W9126G-15-D-0009 Architect and Engineer Services for the Design of Floodwall,

Task Order under Contract No. W9126G-15-D-0009 Architect and Engineer Services for the Design of Floodwall,

### (11) Amendments


\_







Task Order under Contract No. W9126G-15-D-0009 Architect and Engineer Services for the Design of Floodwall,











Task Order under Contract No. W9126G-15-D-0009 Architect and Engineer Services for the Design of Floodwall,















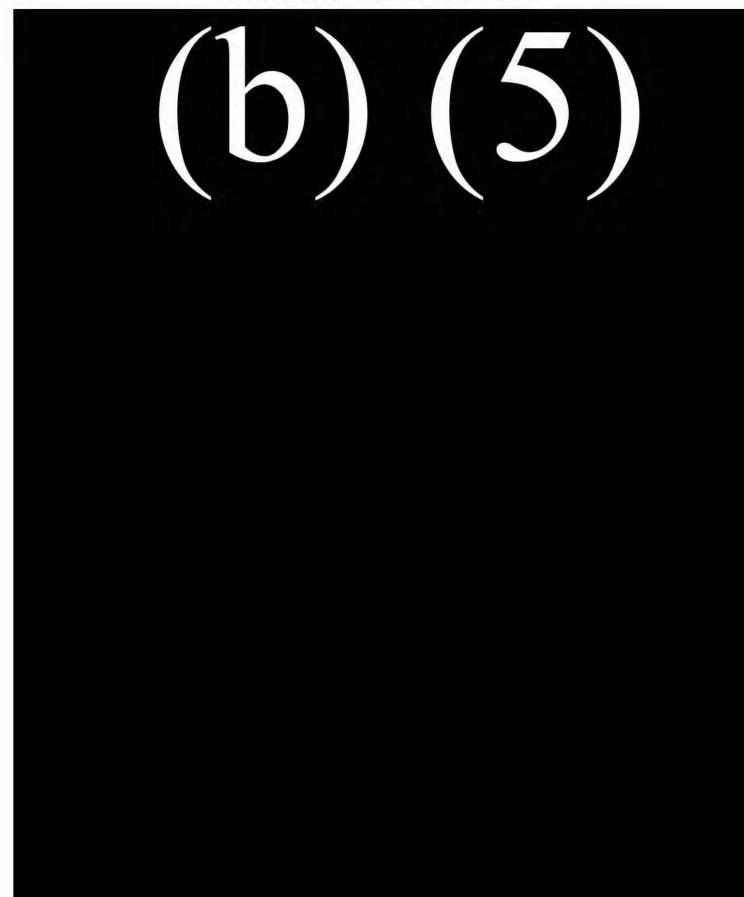






Task Order under Contract No. W9126G-15-D-0009 Architect and Engineer Services for the Design of Floodwall,




















































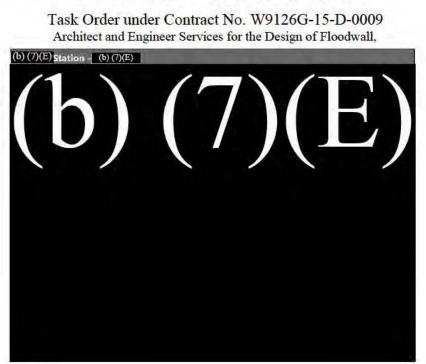




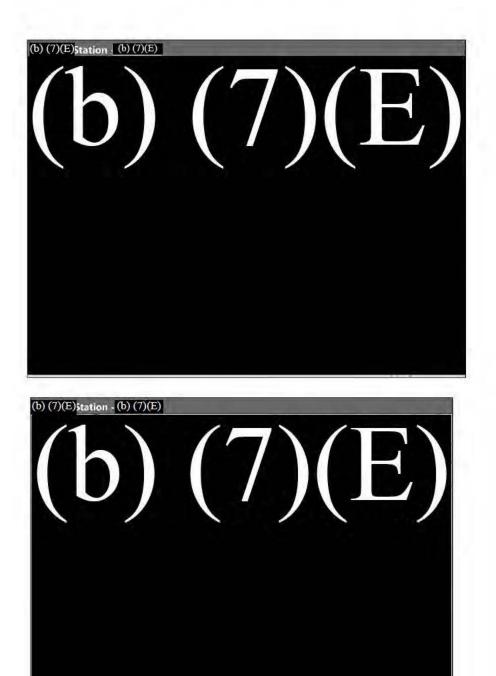


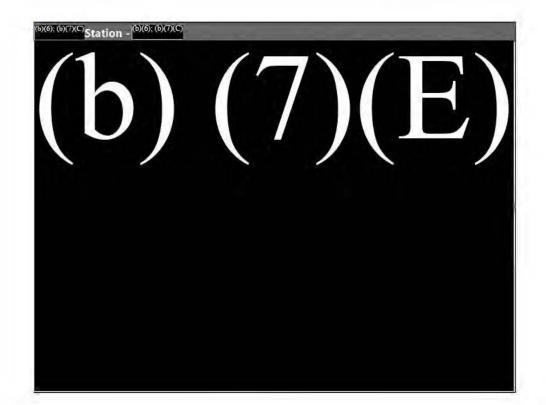
Task Order under Contract No. W9126G-15-D-0009 Architect and Engineer Services for the Design of Floodwall,

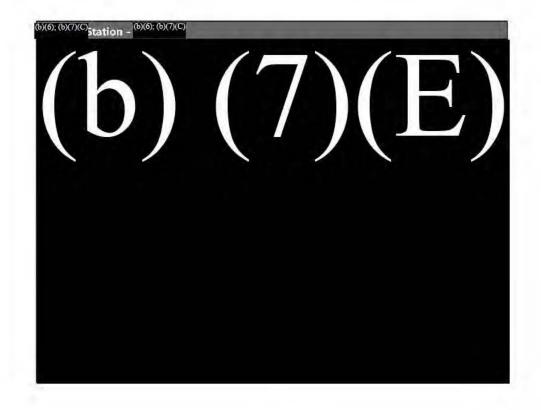
# (b) (5), (b) (7)(E)

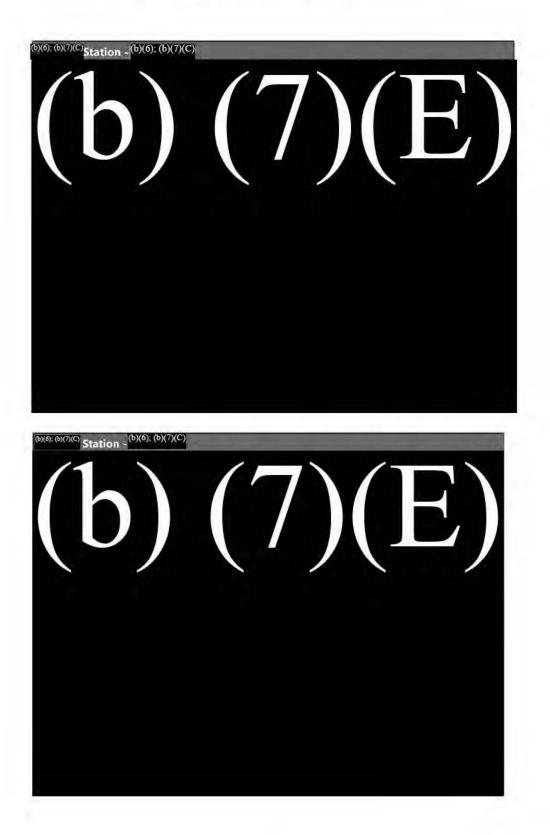


BW23 FOIA CBP 009921





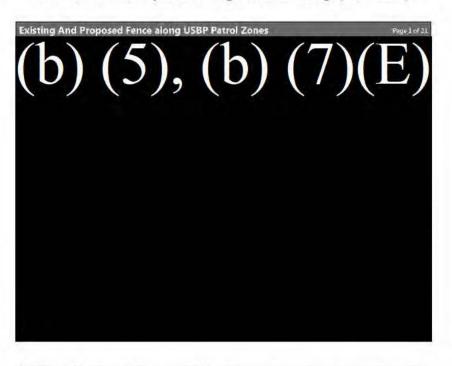


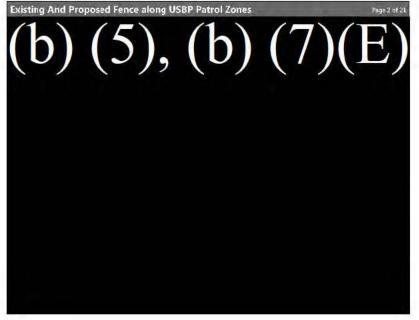


Task Order under Contract No. W9126G-15-D-0009 Architect and Engineer Services for the Design of Floodwall,


# Appendix B

SDC BIS Primary Fence Replacement Map (~14 miles)

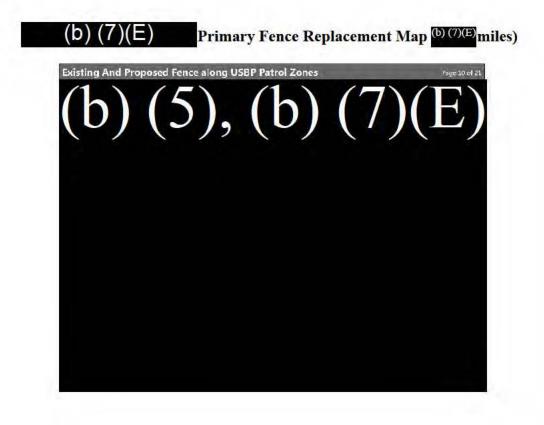




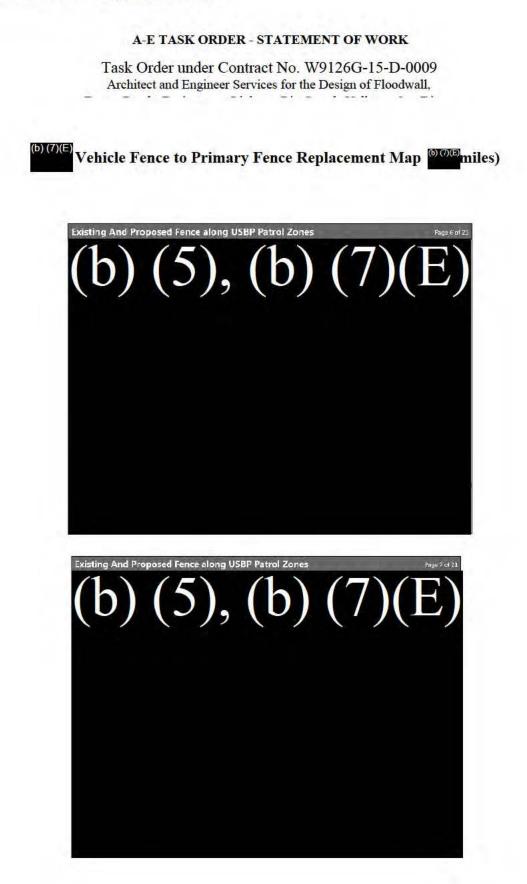
BW23 FOIA CBP 009925



Task Order under Contract No. W9126G-15-D-0009 Architect and Engineer Services for the Design of Floodwall,

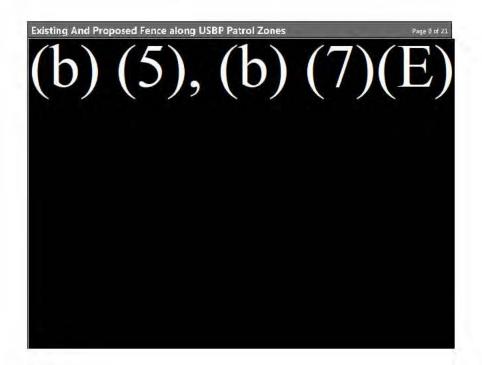


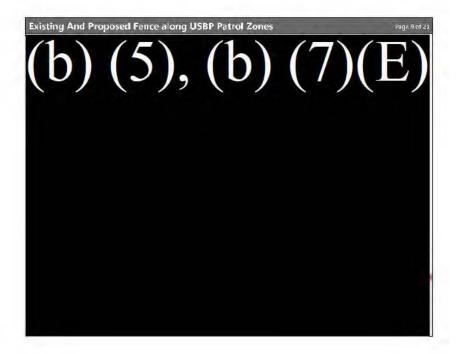
Page 395 of 890



Page 396 of 890

Task Order under Contract No. W9126G-15-D-0009 Architect and Engineer Services for the Design of Floodwall,



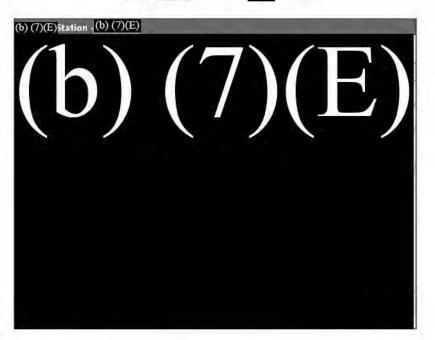


Page 397 of 890

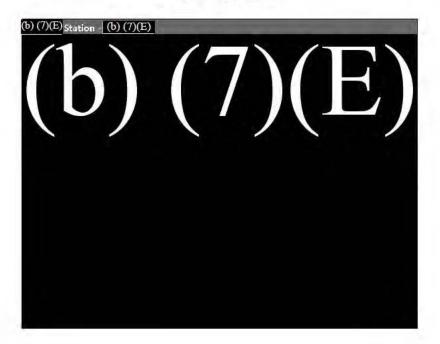
Task Order under Contract No. W9126G-15-D-0009 Architect and Engineer Services for the Design of Floodwall,

# Appendix C

RGV<sup>(0)(0)(E)</sup> & RGV <sup>(0)(0)(E)</sup> Map

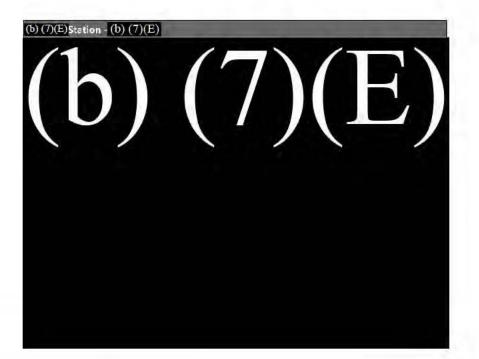


RGV-012 MAP



W9126G-15-D-0009 W9126G17F0015 (m2ct9drc171696) Page 104 of 114






5


BW23 FOIA CBP 009931

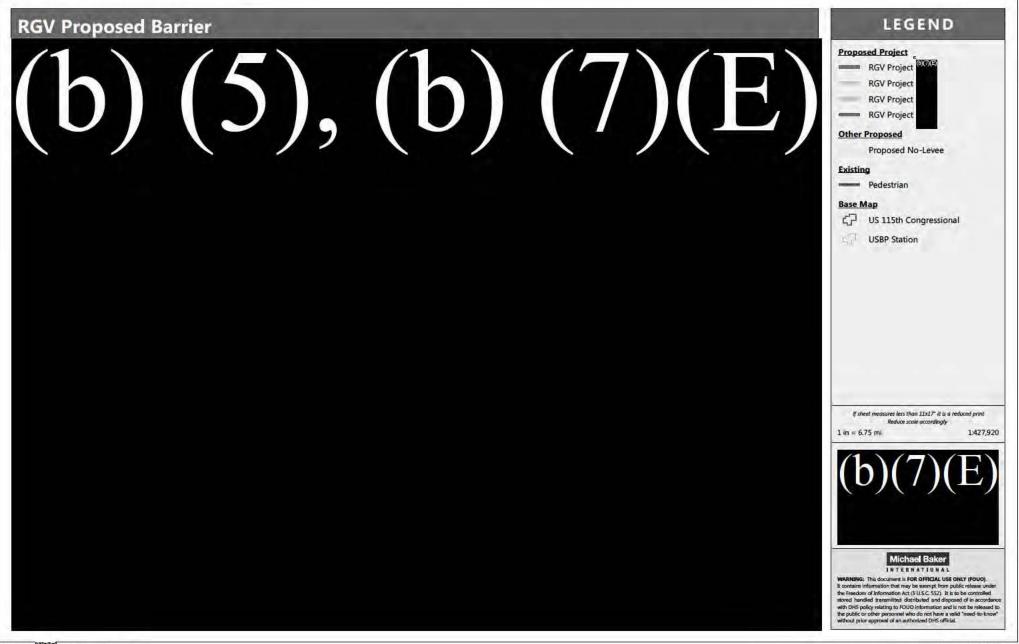
Page 399 of 890

W9126G-15-D-0009 W9126G17F0015 (m2ct9drc171696) Page 105 of 114



W9126G-15-D-0009 W9126G17F0015 (m2ct9drc171696) Page 106 of 114





	PROJECT SUMMARY
Project Name:	NC RGV RGV Construct PF/VF Gates
FM&E Project #:	ECNC-2607
Program:	Tactical Infrastructure
Project Category:	Major Construction
Servicing Agency:	USACE
Location of the work to be performed:	Rio Grande Valley Sector – Ref Exhibit A (summarizing gates by PF225 Segment) and Exhibit B (map depicting where Phase-2 Gates are located)
Procurement Method:	IAA
Proposed contract type(s):	Firm Fixed Price, Design Build
Initial Cost Estimate:	
Total Risk Estimate	(b)(5)
Planned Start Date:	(b)(5)
Planned End Date:	

Points of Contact (POC) and Roles

BPAM PMO POC		
Name	Role	
(b)(6);(b)(7)(C)	BPAM PMO Project Manager	
	BPAM PMO Design Lead	
	BPAM PMO Project Analyst	
	BPAM PMO Real Estate Lead	
	BPAM PMO Environmental Lead	
	BPAM PMO Communications Lead	
	Serviće Provider POC	
Name	Role	
(b) (6)	USACE Program Manager	
	USACE Project Manager	
	USACE Real Estate Lead	
	Business Partner POC	
Name	Role	-
(b)(6);(b)(7)(C)	USBP Headquarters, Tactical Infrastructure Director	
	USBP Field Contact, TI Coordinator, RGV Sector	

Created: 07/12/2016 Last Updated: 07/14/2017

BW23 FOIA CBP 009935


Page 405 of 890

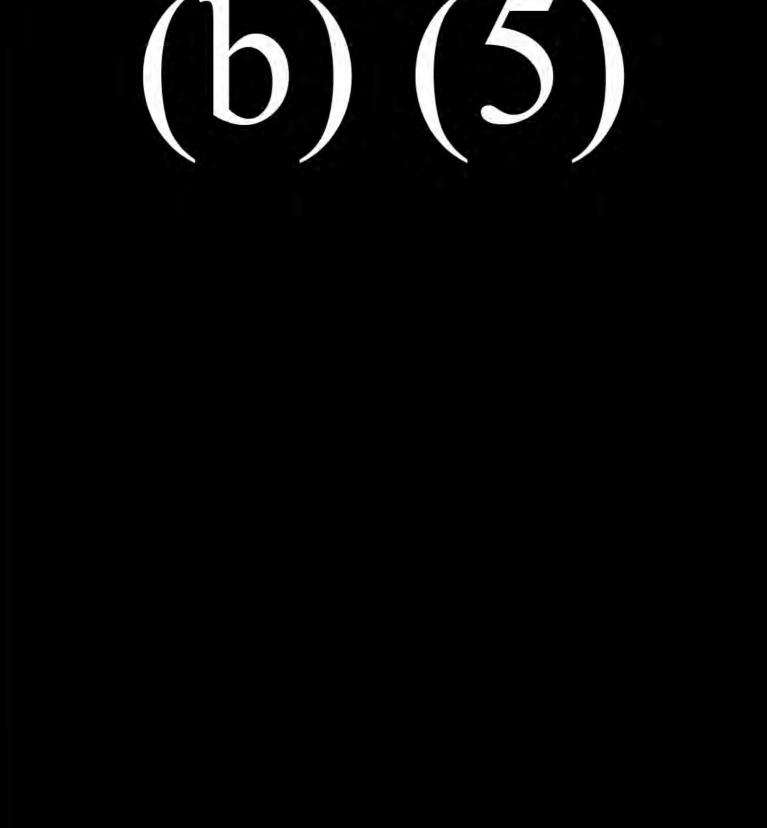







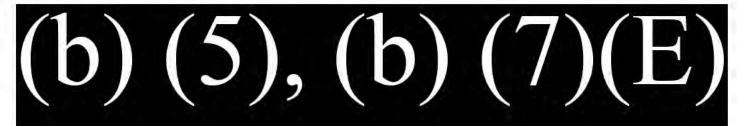



















#### CONCURRENCE & APPROVAL: Business Partner Mission Needs

Concurrence:

(b)(6);(b)(7)(C), Chief Patrol Agent US Border Patrol, Rio Grande Valley Sector

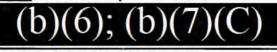
Concurrence:

(b)(6):(b)(7)(C) Chief Patrol Agent Date US Border Patrol, Acting Chief, Law Enforcement and Operations Directorate

 $\underbrace{(b)(6); (b)(7)(C)}_{\text{APPROVAL: Financial}}$ 

(b)(6)(b)(7)(C) Director, Business Operations Division BPAM PMO

**APPROVAL:** Constructability



(b) (6) Branch Chief, Tactical Infrastructure USACE, ECSO



Date

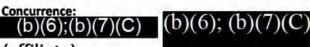
Date

Date

07/28/2017

Date

Date



(affiliate)

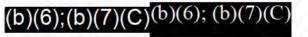
(b)(6);(b)(7)(C), Chief Engineer BPAM PMO

**APPROVAL:** Real Estate & Environmental

(b)(6);(b)(7)(C) (b)(6); (b)(7)(C)

(b)(6):(b)(7)(C) Branch Chief BPAM PMO, Environmental and Real Estate Branch

PROJECT APPROVAL



(b)(6):(b)(7)(C) Program Manager BPAM PMO, Wall Program

NC RGV RGV Construct PF VF Gates FM&E No. ECNC-2607 Template Version 8 (10/18/2016) Page 13 of 13

Created: 07/12/2016 Last Updated: 07/14/2017

Associate Chief .S. Border Patrol Headquarters, ORMD		9/12/17 Date
PPROVAL: Financial		
)(6);(b)(7)(C) Director, Business Operations Division	Date	
SPAM PMO APPROVAL: Constructability		
(b) (6) Branch Chief, Tactical Infrastructure USACE, ECSO		Date
Concurrence:		
(D)(6);(D)(7)(C) BPAM PMO	-	Date
APPROVAL: Real Estate & Environmental		
(b)(6);(b)(7)(C) Branch Chief BPAM PMO, Environmental and Real Estate Branch	-9	Date
PROJECT APPROVAL		
(b)(6);(b)(7)(C) Program Manager BPAM PMO, Wall Program	-	Date

Created: 07/12/2016 Last Updated: 07/14/2017

1

CONCURRENCE & APPROVAL: Business Partner Mission N	leeds	
(h)(6)(h)(7)(		
Concurrence: (U)(O), (U)(7)(7)	$\mathbf{U}$	
		alidia
(b)(6);(b)(7)(C) , Chief Patrol Agent	-	Date
US Border Patrol, Rio Grande Valley Sector		
Concurrence:		
and the second sec		5-1-1-1-1-1-1-1-1-1-1-1-1-1-1-1-1-1-1-1
(b)(6);(b)(7)(C) Chief Patrol Agent		Date
US Border Patrol, Acting Chief, Law Enforcement and Oper	ations D	Directorate
APPROVAL: Financial		
	1.1	
(b)(6);(b)(7)(C) Director, Business Operations Division BPAM PMO	Date	
and the second		
APPROVAL: Constructability		
(b) (6) Branch Chief, Tactical Infrastructure		Date
USACE, ECSO		
Concurrence:		
(b)(6)((b)(7)(C) BPAM PMO		Date
APPROVAL: Real Estate & Environmental		
(b)(6);(b)(7)(C) Branch Chief		Date
BPAM PMO, Environmental and Real Estate Branch		- THE -
PROJECT APPROVAL		
LINGHT CH LINELLT		
(b)(6)(7)(C) Program Manager		Date
BPAM PMO, Wall Program		
NC (b) (1)(E) Construct PF VF Gates Page 13 of FM&E No. ECNC-2607 Page 13	13	Created: 07/12/2010

	PROJECT SUMMARY
Project Name:	Border Barrier System, RGV-(0) (7)(E)
FM&E Project #:	VAWC-RP2005013-A
Program:	Tactical Infrastructure
Project Category:	Major Construction
Servicing Agency:	USACE
Location of the work to be performed:	Rio Grande Valley Sector, Weslaco Station
Procurement Method:	IAA
Proposed contract type(s):	Design Bid Build
Project Length	$(1_{2})$ $(5)$ $(1_{2})$ $(7)$ $(T)$
Initial Cost Estimate:	(b) (5), (b) (7)(E)
Total Risk Estimate:	
Planned Start Date:	
Planned End Date:	


÷


Points of Contact (POC) and Roles

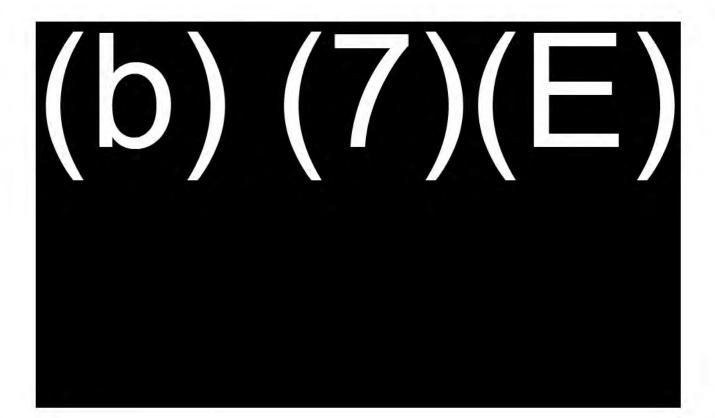
	BPAM PMO POC
Name	Role
(b)(6);(b)(7)(C)	BPAM PMO Project Manager
	BPAM PMO Project Analyst
	BPAM Design Lead
	BPAM PMO Real Estate Lead
	BPAM PMO Environmental Lead
	Service Providez POC
Name	Role
(h) (C)	USACE Project Manager (Galveston District)
(b) (6)	USACE Program Manager
	USACE Real Estate Lead
	USBP POC
Name	Role
(b)(6);(b)(7)(C)	USBP Field Contact (Rio Grnade Valley Assitant Chief Patrol Agent: Technology, TI, and TACCOM)
	USBP Field Contact (Rio Grande Valley Sector)

Page 1 of 11 Pre-Decisional For Official Osc Only (FOUO)

Created: 04/06/2017 Last Updated: 07/14/2017

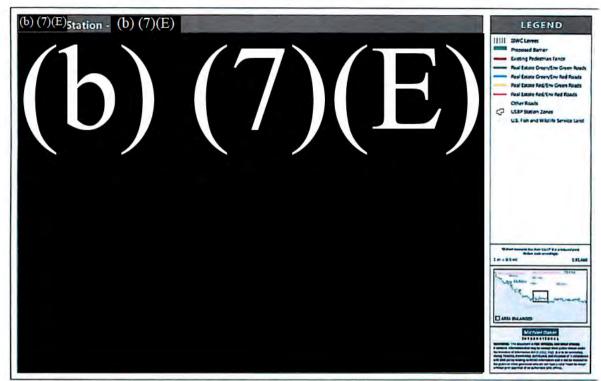






Page 4 of 11 Pre-Decisional For Official Use Only (FOUO)

Created: 04/06/2017 Last Updated: 07/14/2017



Project Map: Yellow Highlight is the project area

Created: 04/06/2017 Last Updated: 07/14/2017

BW23 FOIA CBP 009954


Page 425 of 890

Page 6 of 11 Pre-Decisional For Official Use Only (FOUO)

Created: 04/06/2017 Last Updated: 07/14/2017

BW23 FOIA CBP 009955

Page 426 of 890



(b) (7)(E)

#### Border Patrol Facilities and Tactical Infrastructure & Air and Marine PMO Wall Program - Project Requirements Document

#### Environmental

CBP will seek a waiver of environmental laws to be issued by the Secretary of the Department of Homeland Security in order to execute this project within the required timeframes. Therefore, the environmental planning work to be completed by the BPAM Environmental Branch would be similar with past wall construction efforts completed under a waiver. The BPAM Environmental Branch will coordinate with the appropriate stakeholders (e.g. DOI, USFWS, state, and local agencies) in conjunction with the overall CBP outreach program to identify sensitive areas or areas of concern within the project area and recommended mitigation. Surveys for cultural, biological, and natural resources will be conducted to identify potential impacts and best management practices (BMPs) to be implemented during construction. An Environmental Stewardship Plan (ESP) covering a specific wall segment or the sector will be prepared.

The Environmental Branch will provide oversight of BMP implementation during construction. Following construction, a survey of final site disturbance will be completed to determine actual environmental impacts and any needed mitigation. Mitigation and restoration efforts will be conducted as separate environmental projects for each wall segment.

#### Miscellaneous: Approvals, Permitting, Interrelated Projects, Etc.

U.S. International Boundary Water Commission's (IBWC) review and concurrence on barrier type and location.

Border Patrol has a number of technology programs (RVSS, TARS, etc.) that will need to be coordinated with this effort.

U.S. Fish & Wildlife Service coordination relative to the Santa Ana National Wildlife Refugee.

Border Barrier System, (b) (7)(E)	Page 8 of 11	
(b) (7)(E)	Pre-Decisional	
	East Official Use Only (FOUO)	

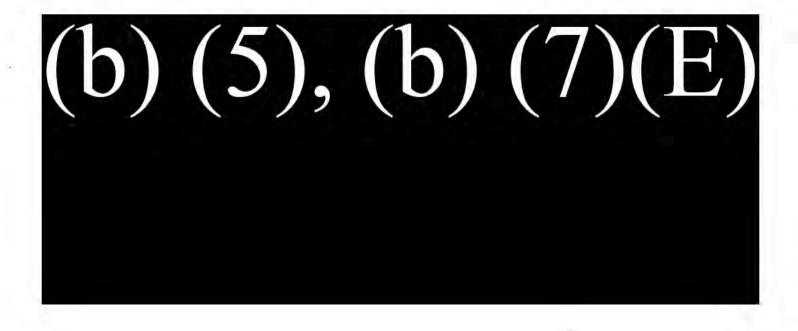
Created: 04/06/2017 Last Updated: 07/14/2017

BW23 FOIA CBP 009957

Page 428 of 890

 $\mathbf{C}$ 

Border Patrol Facilities and Tactical Infrastructure & Air and Marine PMO Wall Program - Project Requirements Document



Border Barrier System (b) (7)(E) (b) (7)(E)

Page 10 of 11 Pre-Decisional For Official Use Only (FOUO)

Created: 04/06/2017 Last Updated: 07/14/2017

BW23 FOIA CBP 009959

Page 430 of 890

Date

#### CONCURRENCE & APPROVAL: Business Partner Mission Needs

#### Concurrence:

#### (b)(6);(b)(7)(C) Chief

US Border Patrol, Rio Grande Valley Sector

Approval:

(b)(6);(b)(7)(C) Chief Date US Border Patrol, Law Enforcement and Operations Directorate **APPROVAL: Financial** )(C)(b) (6), (b) (7)(C) 6 (b)b (b)(6);(b)(7)(C) Director, Business Operations Division (A) Date **BPAM PMO APPROVAL:** Constructability (b)(6);(b)(7)(C) (b) (6), (b) (7)(C) (b) (6), (b) (7)(C) (b) (6) Branch Chief, Tactical Infrastructure Date USACE, ECSO (b) (6), (b) (7)(C) (b)(6);(b)(7)(C) (affiliate) (b)(6);(b)(7)(C), Chief Engineer Date **BPAM PMO APPROVAL:** Real Estate & Environmental (b)(6);(b)(7)(C), Branch Chief Date **BPAM PMO, Environmental and Real Estate Branch** PROJECT APPROVAL (b)(6);(b)(7)(C)(b) (6), (b) (7)(C) 07/28/2017 (b)(6);(b)(7)(C), Program Manager Date **BPAM PMO, Wall Program** 

Border Barrier System, (b) (7)(E) (b) (7)(E)

Page 10 of 10 Pre-Decisional For Official Use Only (FOUO)

Created: 04/06/2017 Last Updated: 07/14/2017

BW23 FOIA CBP 009960

Page 431 of 890


Border Barrier System, (b) (7)(E) Page 11 of 11	
(b)(6)(7)(C) BPAM PMO, Wall Program	Date
PROJECT APPROVAL	
b)(6);(b)(7)(C), Branch Chief BPAM PMO, Environmental and Real Estate Branch	Date
APPROVAL: Real Estate & Environmental	
b)(6):(b)(7)(C), Chief Engineer BPAM PMO	Date
Concurrence:	
(b) (6) Branch Chief, Tactical Infrastructure USACE, ECSO	Date
APPROVAL: Constructability	
b)(6);(b)(7)(C) Director, Business Operations Division (A) BPAM PMO	Date .
APPROVAL: Financial	
)(6):(b)(7)(C)) Chief US Border Patrol, Law Enforcement and Operations Directorate	Date
Approval:	
(b)(6);(b)(7)(C)/Chlef US Border Patrol, Rio Grande Valley Sector	Date
Concurrenc	9/13/17
(b)(6);(b)(7)(C)	

BW23 FOIA CBP 009961

Page 432 of 890

From:

To:

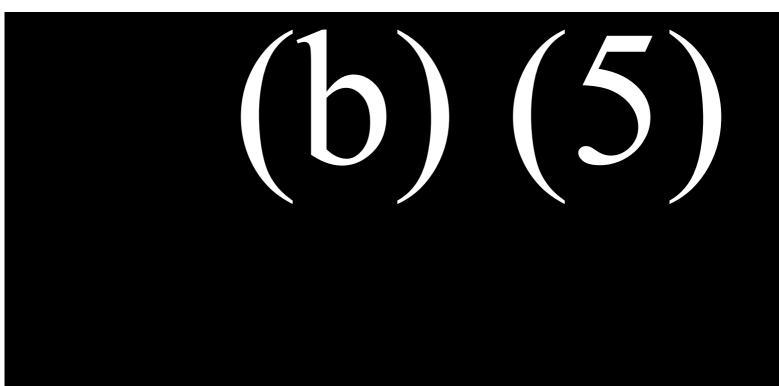



Cc:

Bcc: Subject: CFIP Prioritization Date: Thu Nov 16 2017 10:15:34 EST Attachments: FY 2020-24 CFIP Prioritization Discussion FINAL.pptx CWEmbed1.pdf CWEmbed2.unknown CWEmbed3.unknown FY2020-24 CFIP Grading Sheet v4.xlsx

Updated slide deck attached.

<<FY2020-24 CFIP Grading Sheet v4.xlsx>> <<FY 2020-24 CFIP Prioritization Discussion FINAL.









Page 4 of 196

FY 2020-24 CFIP Prioritization Discussion FINAL.pptx for Printed Item: 2038 (Attachment 1 of 5)





### **Objective**:

Congress, GAO and OMB are requesting capital investment strategies for the real property portfolio

## DHS is planning to develop a real property capital plan

Our CFIP would provide input to this plan

## Capital planning is a key component of strategic asset management and RAP development

### The CFIP provides us the opportunity to:

synchronize priorities with mission partners to gain an understanding of top real property projects across the organization and increase visibility of potential impacts due to PPPs, GSA projects, or forced moves



BW23 FOIA CBP 009965





BW23 FOIA CBP 009966






BW23 FOIA CBP 009967

\_ 4






BW23 FOIA CBP 009968





BW23 FOIA CBP 009969





BW23 FOIA CBP 009970

FY 2020-24 CFIP Prioritization Discussion FINAL.pptx for Printed Item: 2038 (Attachment 1 of 5)





# **USBP** Facilities CFIP Submissions




U.S. Customs and Border Protection

BW23 FOIA CBP 009971






BW23 FOIA CBP 009972





BW23 FOIA CBP 009973


Page 13 of 196





BW23 FOIA CBP 009974

\_\_\_\_11









BW23 FOIA CBP 009976

FY 2020-24 CEIP Prioritization Discussion FINAL.pptx for Printed Item: 2038 (Attachment 1 of 5)

# (b) (5), (b) (7)(E)



U.S. Customs and Border Protection

BW23 FOIA CBP 009977

Page 17 of 196

FY 2020-24 CEIP Prioritization Discussion FINAL.pptx for Printed Item: 2038 (Attachment 1 of 5)

# (b) (5), (b) (7)(E)



U.S. Customs and Border Protection

BW23 FOIA CBP 009978

FY 2020-24 CEIP Prioritization Discussion FINAL.pptx for Printed Item: 2038 (Attachment 1 of 5)

# (b) (5), (b) (7)(E)



U.S. Customs and Border Protection

BW23 FOIA CBP 009979

Page 19 of 196

FY 2020-24 CEIP Prioritization Discussion FINAL.pptx for Printed Item: 2038 (Attachment 1 of 5)

# (b) (5), (b) (7)(E)



BW23 FOIA CBP 009980

Page 20 of 196

FY 2020-24 CFIP Prioritization Discussion FINAL.pptx for Printed Item: 2038 (Attachment 1 of 5)






# **AMO Facilities CFIP Submissions**



U.S. Customs and Border Protection

BW23 FOIA CBP 009981


.....






BW23 FOIA CBP 009982

Page 22 of 196





BW23 FOIA CBP 009983





BW23 FOIA CBP 009984

FY 2020-24 CFIP Prioritization Discussion FINAL.pptx for Printed Item: 2038 (Attachment 1 of 5)






## FOF CFIP Submissions



U.S. Customs and Border Protection

BW23 FOIA CBP 009985

Page 25 of 196





BW23 FOIA CBP 009986

FY 2020-24 CFIP Prioritization Discussion FINAL.pptx for Printed Item: 2038 (Attachment 1 of 5)




Forced Relocation/Lease Expiration Projects (Not Graded)

# MSF CFIP Submissions



U.S. Customs and Border Protection


BW23 FOIA CBP 009987





BW23 FOIA CBP 009988 25


Page 28 of 196






BW23 FOIA CBP 009989

Page 29 of 196






BW23 FOIA CBP 009990






BW23 FOIA CBP 009991

\_\_\_\_28





BW23 FOIA CBP 009992






BW23 FOIA CBP 009993





BW23 FOIA CBP 009994 31


Page 34 of 196






BW23 FOIA CBP 009995

Page 35 of 196






BW23 FOIA CBP 009996





BW23 FOIA CBP 009997





BW23 FOIA CBP 009998

35

Page 38 of 196

FY 2020-24 CFIP Prioritization Discussion FINAL.pptx for Printed Item: 2038 (Attachment 1 of 5)




# Forced Relocation/Lease Expiration Projects (Not Graded)

# **BPAM CFIP Submissions**



BW23 FOIA CBP 009999





BW23 FOIA CBP 010000

Page 40 of 196

FY 2020-24 CFIP Prioritization Discussion FINAL.pptx for Printed Item: 2038 (Attachment 1 of 5)




Forced Relocation/Lease Expiration Projects (Not Graded)

# FOF CFIP Submissions



U.S. Customs and Border Protection


BW23 FOIA CBP 010001






BW23 FOIA CBP 010002

Page 42 of 196






BW23 FOIA CBP 010003






BW23 FOIA CBP 010004





BW23 FOIA CBP 010005


\_\_\_\_





BW23 FOIA CBP 010006


Page 46 of 196






BW23 FOIA CBP 010007

Page 47 of 196






BW23 FOIA CBP 010008





BW23 FOIA CBP 010009

\_\_\_\_





BW23 FOIA CBP 010010





BW23 FOIA CBP 010011





BW23 FOIA CBP 010012

#### (b)(7)(E) Survey Tracts

# (b)(7)(E)





# (b) (7)(E)

## FY2020-24 CFIP Grading Sheet v4.xlsx for Printed Item: 2038 (Attachment 5 of 5)

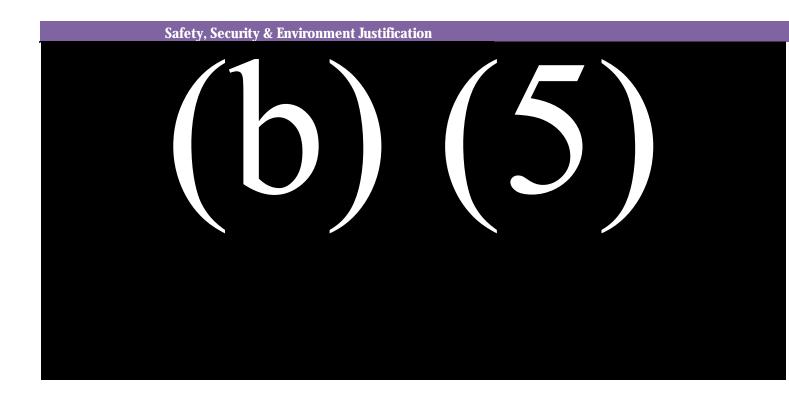
How Requirement will be Business Partner/PMC included in the CFIP		Requested Phase of Project Costs         Total Project         hange in Annual           FY 2020         FY 2021         FY 2022         FY 2023         FY 2024         Total Project         hange in Annual           Cost         Rent Costs         Rent Cos	Change in Annual FCI Change in Business Partner Priority (1 Safety, So Sustainment (Including U) Requirement and Strategic Alignment Alignment	PMO Completed Grading Criteria ecurity & Environment Justification Amount of Space Justification Justification Quality of Space Justification
USBP/BPAM Will be included and prioritized USBP/BPAM				
Will be included and prioritized USBP/BPAM	(b)	(5),	(b)	(7)(E)
Will be included and prioritized USBP/BPAM				
Will be included and prioritized USBP/BPAM Will be included and prioritized USBP/BPAM				
Will be included and prioritized USBP/BPAM				
Will be included and prioritized USBP/BPAM	_			
Will be included and prioritized USBP/BPAM				
Will be included and prioritized USBP/BPAM				
Will be included and prioritized AMO/BPAM Will be included and prioritized AMO/BPAM Will be included and prioritized AMO/BPAM				
Will be included and prioritized OFO/FOF Will be included and				


## FY2020-24 CFIP Grading Sheet v4.xlsx for Printed Item: 2038 (Attachment 5 of 5)

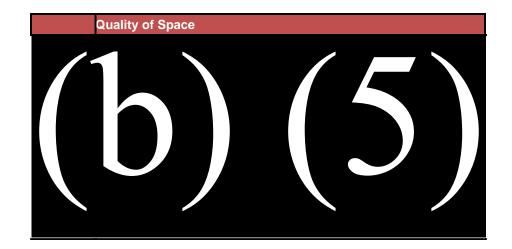
Will be included and prioritized	OTD & USBP/MSF	(b)	(5),	(b)	(7)(E)
Will be included and prioritized	OI/MSF				
Will be included and prioritized	CDD A/CT				
Will be included but not prioritized Will be included but not		-			
prioritized Will be included but not		-			
prioritized Will be included but not					
prioritized Will be included but not prioritized	SSD/MSF				
Will be included but not	AMO/BPAM				
prioritized Will be included but not	OFO/FOF				
prioritized Will be included but not	OFO/FOF	-			
prioritized Will be included but not prioritized	OFO/FOF	_			
Will be included but not prioritized	OFO/FOF				
Will be included but not prioritized	OFO/FOF				
Will be included but not prioritized					
prioritized		_			
Will be included but not prioritized Will be included but not	OFO/FOF OFO/FOF	-			
Will be included but not prioritized Will be included but not		_			
prioritized Will be included but not	OFO/FOF	-			
prioritized Will be included but not	OFO/FOF				
The be mended but not	OFO/FOF				
prioritized Will be included but not prioritized	OFO/FOF				
Will be included but not prioritized	OFO/FOF				
Will be included but not prioritized	OFO/FOF				
Will be included but not prioritized					
prioritized					
Will be included but not prioritized					
prioritized	OFO/FOF OFO/FOF				
Will be included but not prioritized					

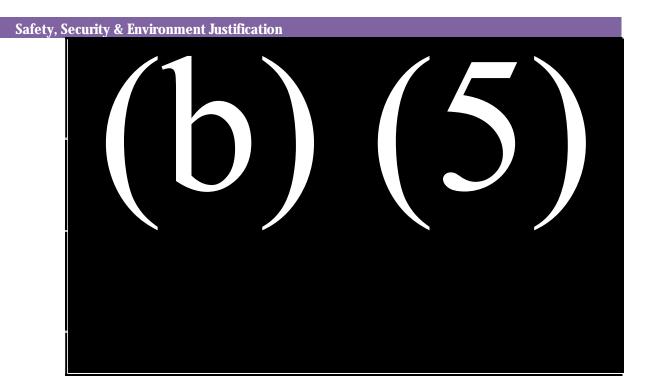
## FY2020-24 CFIP Grading Sheet v4.xlsx for Printed Item: 2038 (Attachment 5 of 5)

Will be included but not OFO/FOF OFO/FOFOF OFO/FOFO/FOFOFOFO	(b) (5), (b) (7)(E)
Will be included but not OFO/FOF	(U)(U)(U)(U)(L)
Will be included but not OFO/FOF prioritized	
Will be included but not OFO/FOF prioritized	
Will be included but not OFO/FOF prioritized	
Will be included but not OFO/FOF prioritized	
Will be included but not OFO/FOF prioritized	
Will be included but not OFO/FOF prioritized	
Will be included but not OFO/FOF prioritized	
Will be included but not OFO/FOF prioritized	
Will be included but not OFO/FOF prioritized	











From:	(h)(G)(h)(7)(C)
	(b)(6);(b)(7)(C)
To:	
Cc:	
Bcc:	
Subject:	FW: FM&E FY 2018 Procurement Plan for Monday's FM&E FY18 spend plan review
Date:	Thu Nov 16 2017 09:42:55 EST
Attachments:	FY 2018 Procurement Plan OFAM FME 111517 v2.xlsx

Good morning (b)(6);(b)(7)(C)

Looking forward to our discussion on Monday. Attached is the working draft of FM&E's current Procurement Plan based on the FY 2018 President's Budget. (b) (5)

As you and I discussed way back when we decided to do a beginning of the FY spend plan review, this session is an opportunity take an FM&E-wide overview of planned requirements for FY18 and discuss our mutual requirements/challenges, and explore how we can work together to successfully execute the requirements through this year. As with last year, a significant amount of our FY18 funding will likely be one-year funding which adds a level of urgency to our coordination efforts. As you know from years past, many of these line items contain a significant number of work actions for both of our offices.

Prior to Monday, I will be posting a revised document that includes one last tab, but this should be 90% complete and an excellent starting point.

v/r



IN	NOTE: Please list all FY18 procurement requirements <b>REQUIRED INFORMATION</b>				
CBP Office <u>FUNDING</u> the Requirement		Executing Office (GSA, CBP Procurement, USACE, Other)	Type of Award	GSA Region (If Applicable)	
USBP	OFAM	CBP Procurement	Procurement		
USBP	OFAM	CBP Procurement	Procurement		
USBP	OFAM	CBP Procurement	Procurement		
USBP		CBP Procurement	Procurement		
USBP	OFAM	CBP Procurement	Procurement		
USBP		CBP Procurement	Procurement		
USBP		CBP Procurement	Procurement		
USBP	OFAM	CBP Procurement	Procurement		
USBP		CBP Procurement	Procurement		
USBP	OFAM	CBP Procurement	Procurement		
USBP	OFAM	CBP Procurement	Procurement		
USBP	OFAM	CBP Procurement	Procurement		
USBP	OFAM	CBP Procurement	Procurement		
USBP	OFAM	CBP Procurement	Procurement		
USBP	OFAM	CBP Procurement	Procurement		
USBP	OFAM	CBP Procurement	Procurement		

USBP	OFAM	CBP Procurement	Procurement	
USBP USBP	OFAM OFAM	CBP Procurement	Procurement	
USBP	OFAM	CBP Procurement	Procurement	
USBP	OFAM	CBP Procurement	Procurement	
USBP	OFAM	CBP Procurement	Procurement	
USBP	OFAM	CBP Procurement	Procurement	
USBP	OFAM	CBP Procurement	Procurement	
USBP	OFAM	CBP Procurement	Procurement	
USBP	OFAM	CBP Procurement	Procurement	

USBP	OFAM	CBP Procurement	Procurement	
CODI	OTTIN		riocurement	
USBP	OFAM	CBP Procurement	Procurement	

USBP	OFAM	CBP Procurement	Procurement	
USBP	OFAM	CBP Procurement	Procurement	
USBP	OFAM	CBP Procurement	Procurement	
USDL	OFAIVI	CDF FIOCUIEIIIeiit	riocurement	
USBP	OFAM	CBP Procurement	Procurement	
USBP	OFAM	CBP Procurement	Procurement	

USBP	OFAM	CBP Procurement	Procurement	
USBP	OFAM	CBP Procurement	Procurement	
USBP	OFAM	CBP Procurement	Procurement	
USBP	OFAM	CBP Procurement	Procurement	
USBP	OFAM	CBP Procurement	Procurement	
USBP	OFAM	CBP Procurement	Procurement	
USBP	OFAM	CBP Procurement	Procurement	
USBP	OFAM	CBP Procurement	Procurement	
USBP	OFAM	CBP Procurement	Procurement	
USBP	OFAM	CBP Procurement	Procurement	
USBP	OFAM	CBP Procurement	Procurement	
USBP	OFAM	CBP Procurement	Procurement	
USBP	OFAM	CBP Procurement	Procurement	
USBP	OFAM	CBP Procurement	Procurement	
USBP	OFAM	USACE	Procurement	
USBP	OFAM		IRO	

# FISCAL YEAR 2018 PROCUREMENT PLAN

NOTE: Please list all FY18 procurement requirement REQUIRED INFORMATION

Facilities Sub-Category	Name of Requirement
Program Support Contracts	USACE - ECSO -
Utilities	ESPC/UESC Payment
Program Support Contracts	PANUM
Utilities	ESPC/UESC Payment
Program Support Contracts	FY 18 Training
Building Operations	Wage Grade - Supplies,
Maintenance and minor repa	Preventative Maintenance- AZ Regional-Yuma & Tucson Sectors
Maintenance and minor repa	Preventative Maintenance- WTX Regional-El Paso & Big Bend Sector
Program Support Contracts	USACE - FITT, WMIS, GIS
Maintenance and minor repa	
Environmental Remediation	(b)(7)(E) Firing Range
Program Support Contracts	AGILE
Environmental Planning and I	Environmental Planning
Environmental Compliance A	
Environmental Remediation	SDC <mark>(b)(7)(E)</mark> Clean-up
Environmental Remediation	Environmental Firing Range Assessments & Maintenance
	Program Support Contracts         Utilities         Program Support Contracts         Utilities         Program Support Contracts         Building Operations         Maintenance and minor reparations         Maintenance and minor reparations         Program Support Contracts         Maintenance and minor reparations         Program Support Contracts         Maintenance and minor reparations         Program Support Contracts         Maintenance and minor reparation         Program Support Contracts         Environmental Remediation         Program Support Contracts         Environmental Planning and I         Environmental Remediation         Program Support Contracts         Environmental Remediation         Program Support Contracts         Environmental Remediation

Environmental Remediation	(b) (7)(E) Checkpoint EA
Program Support Contracts	PPES
Program Support Contracts	PPSS
Maintenance and minor repa	Preventative Maintenance- West-CA Regional - El Centro & San Diego
Maintenance and minor repa	Preventative Maintenance- East-NE Regional-Detroit, Buffalo, Houlton, Swanton Sectors
Maintenance and minor repa	Preventative Maintenance- East-SE Regional - Ramey
Building Operations	Operational Service Contracts-East-SE Regional- Ramey & Miami Sectors
Building Operations	Operational Service Contracts-East-ETX Regional- Del Rio, Laredo, RGV Sectors
Building Operations	Operational Service Contracts-East-NE Regional- Detroit, Buffalo, Houlton, Swanton Sectors
	Program Support Contracts Maintenance and minor repa Maintenance and minor repa Maintenance and minor repa Building Operations Building Operations

1 - Securing America's Borders	Building Operations	Operational Service Contracts-West-AZ Regional- Yuma & Tucson Sectors
1 - Securing America's Borders	Building Operations	Operational Service Contracts-West-WTX Regional-El Paso & Big Bend Sector

1 - Securing America's Borders           1         - Securing America's Borders           1         - Securing America's Borders	Building Operations	Operational Service Contracts-West-NW Regional-Blaine, Spokane, Havre, Grand Forks Sectors Operational Service
		Contracts-West-CA Regional- San Diego Sector & El Centro Sectors
1 - Securing America's Borders	1	FY 18 Deferred Maintenance Repairs- East
1 - Securing America's Borders	1	FY 18 Deferred Maintenance Repairs - West
1 - Securing America's Borders	Maintenance and minor repa	FY18 PCD-East

1 - Securing America's Borders	Maintenance and minor repart	FY18 PCD-West
1 - Securing America's Borders	Repairs	Emergency Repairs - East
1 - Securing America's Borders	Repairs	Emergency Repairs - West
1 - Securing America's Borders	Program Support Contracts	FY 18 Program/Training Travel
1 - Securing America's Borders	Repairs	FY 18 Project Travel - East
1 - Securing America's Borders	Repairs	FY 18 Project Travel - West
1 - Securing America's Borders	Program Support Contracts	FY 18 SP Change
1 - Securing America's Borders	Program Support Contracts	FY 18 SP Change
1 - Securing America's Borders	Tunnel Remediation	Tunnel Remediation
1 - Securing America's Borders	Program Support Contracts	Interest
1 - Securing America's Borders	Maintenance and minor repa	Preventative Maintenance- West-NW Regional - Blaine, Spokane, Havre, Grand Forks Sectors
1 - Securing America's Borders	Maintenance and minor repa	Preventative Maintenance- Non-Regional Maintanence
1 - Securing America's Borders	Building Operations	Operational Service Contracts Change Management-West
1 - Securing America's Borders	Building Operations	Operational Service Contracts Change Management-East
1 - Securing America's Borders	Procurement, Construction a	(b) (7)(E)
1 - Securing America's Borders	Utilities	BPAM-BP Utilities
¥		FY 18 SP Change Management Reserve - East
		FY 18 SP Change Management Reserve - West

# LYEAR 2018 PROCUREMENT PLAN

# ease list all FY18 procurement requirements REQUIRED INFORMATION

Description of Requirement	FY18 Estimated Dollars - Use Actual Dollars	Requirement will be Incrementally Funded (Yes / No)	Fund (Common Appropriation Structure)	Funds Ctr	PP/ (Comr Approp n Struc
Program support	(b)(5)	No	18530 - O&S 2	EF527	AB01
	(b)(5)				
<sup>(b)(7)(E)</sup> Lights ESPC Payment	_	No	18500 - O&S A	EF528	AB01
Contractor Support			18530 - O&S 2		AB01
SDGE UESC Payments			18500 - O&S A		AB01
Training		Yes	18500 - O&S A	EF520	MA11
PPE, supplies and tools for WG	_	Yes	18500 - O&S A	EF520	MA11
Regional preventative maintenance contracts		Yes	18530 - O&S 2	EF521	AB01
Regional preventative maintenance contracts		Yes	18530 - O&S 2	EF521	AB01
Program support	_	No	18530 - O&S 2	EF527	AB01
Regional preventative maintenance contracts		Yes	18530 - O&S 2	EF522	AB01
Firing Range remediation - Nogales			18530 - O&S 2		AB01
Contractor Support			18530 - O&S 2		AB01
Environmental planning			18500 - O&S A		AB01
Environmental Compliance		No	18500 - O&S A	EF522	AB01
Environmental Remediation		No	18530 - O&S 2	EF521	AB01
Firing Range remediation - general		No	18530 - O&S 2	EF522	AB01

Environmental Assessment	(b)(5)	No	18500	- 0&S A	EF522	AB01
Contractor Support	-	No	18530	- 0&S 2	2EF527	AB01
Contractor Support		No	18530	- 0&S 2	EF527	AB01
Regional preventative maintenance contracts		Yes	18530	- O&S 2	EF521	AB01
Regional preventative maintenance contracts		Yes	18530	- O&S 2	EF522	AB01
Regional preventative maintenance contracts		Yes	18530	- O&S 2	2EF522	AB01
Custodial, Landscaping, etc	-	Yes	18500	- O&S A	EF522	AB01
Custodial, Landscaping, etc	-	Yes	18500	- O&S A	ÆF522	AB01
Custodial, Landscaping, etc		Yes	18500	- O&S A	EF522	AB01

		(es18500 - O		AB01
Custodial, Landscaping, etc	Y	7es 18500 - 0	&S AEF521	AB01

					1.201
Custodial, Landscaping, etc	(b) (5)	Yes	18500 - O&S A	EF521	AB01
Custodial, Landscaping, etc			18500 - O&S A		AB01
FY 18 Deferred Maintenance/Repair projects		Yes	18530 - O&S 2	EF522	AB01
FY 18 Deferred Maintenance/Repair projects		Yes	18530 - O&S 2	EF521	AB01
PCD for maintenance and minor repairs		No	18500 - O&S A	EF522	AB01

PCD for maintenance and minor repairs	(b) (5) No	18500 - O&S A	EF521	AB01
Emergency Repairs		18500 - O&S A	EF522	AB01
Emergency Repairs	Yes	18500 - O&S A	EF521	AB01
Program/Training Travel	Yes	18500 - O&S A	EF520	MA11
Project Travel - East Corridor	Yes	18500 - O&S A	EF522	AB01
Project Travel - West Corridor		18500 - O&S A		AB01
CMR funding for FY 18 SP Line Items	Yes	18530 - O&S 2	EF522	AB01
CMR funding for FY 18 SP Line Items	Yes	18530 - O&S 2	EF521	AB01
Tunnel Remediation	Yes	18530 - O&S 2	EF521	AB01
Interest incurred in FY 18	Yes	18500 - O&S A	EF521	AB01
Regional preventative maintenance contracts	Yes	18530 - O&S 2	EF521	AB01
Regional preventative maintenance contracts	Yes	18530 - O&S 2	EF521	AB01
Custodial, Landscaping, etc	Yes	18500 - O&S A	EF521	AB01
Custodial, Landscaping, etc	Yes	18500 - O&S A	EF522	AB01
New Construction on a BP station	No	18561 - PC&I	EF521	CF20
BPAM-BP Utilities	Yes	18500 - O&S A	EF528	AB01
		18500 - O&S A		AB01
	Yes	18500 - O&S A	EF521	AB01

# of Expected Procurem ent Actions	Date Award is Needed (nnn/dd/y y)	New Contract or Exercising Option	an Option,	Contracto r (Vendor) Name (If Existing Contract)	Contract Number ( <b>If Existing</b> Contract)	FY18 PR Number (If Known)	Was Requirem ent Funded in a prior year? (Yes / No)	Year previousl y funded	FY17 PR #
$(1_{a})$	(5)	New Contr	act	USACE		Not create	Yes	2017	
(b)	$\left( \right) \right)$								20098720
		Exercising	1	Green Gen	HSBP1016	F00039	Yes	2017	20089014
		New Contr	act	Panum		Not create	Yes	2017	20097113
		Exercising	1	SDGE	HSBP1015	500244	Yes	2017	20088541
						N/A	No		Many
						N/A	No		
		Exercising Option	4		1017J001 77	20100795	No		20094940
		Exercising Option		Native Energy & Technolog y Inc		20100025,	No		20085973,
		New Contr	act	USACE		Not create	No		
		New Contract		TBD		20099791			20094474
		New Contr	act				No		
		New Contr		Agile		Not create		2017	20097299
		New Contr		0	1016F0043		No		20098298
		New Contr			1016F0044		No		20098311
		New Contr	act	USACE	1013X0016	2	Yes		
		New Contr	act		1016F0043	7	No		20076724 20100679
				1	l	l	l	l	l

# **ADDI**TIONAL SUPPORTING INFORMA

							I
(b) $(5)^{\text{New Contraction}}_{\text{Exercising}}$	act				No		
Exercising	2	E3 Federal	1016F0016	Not create	Yes	2017	20091911
Exercising		E3 Federal	1016F0029	Not create	Yes	2017	
							20092182
Exercising	3	BROWNPO	1015J006	20099926	No		20094591
Option			00,				
			1015D000				
			21				
Exercising	1	TBD		20100029	No		20094737,
Option							
Exercising	1	TBD		20099935	No		20094988
Option							
Exercising	Multiple	Multiple	TBD -	20099935	No		2009,4711
Option	(Base,		FY17 not				
	OY4)		awarded				
Exercising	е, ОҮ1, ОҮ	Multiple		20099791,	No		20094408,
		-					
			TBD multip				
Exercising	Multiple			20099727,	No		20094549,
Option	(Base,		multiple				
	OY1, OY2,		contracts,				
	OY3, OY4)		1015F000				
			44,				
			1016P000				
			67, 1017F000				
			1017F000 49,				
			49, 1016F001				
			56,				
			1016F001				
			64				


(b) (5) Exercising Option	Multiple (Base, OY1, OY2, OY3, OY4)	TBD multiple contracts, 1016J003 24, 1016P002 00, 1016P002 01,1017P 00184, 1016C000 64	20099209,	No	20094355,
Exercising Option	Multiple (Base, OY1, OY2, OY3, OY4)	TBD - Multiple contracts, 1016J003 24, 1016P002 00, 1016P002 01, 1017P001 84, 1016C000 64, 1015F004 36, 1017P001 67, 1014P001 82	20099606,	No	20085903,

(b) (5)		OY2, OY3, OY4)	multiple contracts, 1016P001 96, 1017P002 11, 1016P001 88, 1015P001 37, 1015P008 31, 1016P003 07, 1015P003 55, 1016P002 98			20086234,	
	Exercising Option	Multiple (Base, OY1, OY2, OY3, OY4)	TBD Multiple contracts, 1014P000 99, 1016P008 96, 1016P008 64, 1016C000 91, 1016P001 84, 1016P001 90	20099756,	No	20084844,	
	New Contract			N/A	No	20100805,	20100
	New Contract			N/A	No	20100150,	20100
				N/A	No	Many	

(1, ) $(5)$				N/A	No		
(b)(5)							Many
				N/A	No		20095367,
				N/A	No		20092356,
				N/A	No		Many
				N/A	No		Many
				N/A	No		Many
				N/A	No		Ĭ
				N/A	No		
				N/A	No		20096704,
				N/A	Yes		
En en siste a	1	TBD		20099934	No		20096381
Exercising Option	1	עעד		20055554	ÎNŬ		20030381
					No		20094439,
					No		
					No		
		USACE	1016X0003	Not create	Yes	2017	20090426
		multiple				1	
				N/A	No		
				N/A	No		

SUPPORTING		TION	
SUPPORIING	TINFURIVIA		
FY17 PO/Awar d #	OFAM Office	Internal Office / Organizati on Point of Contact	Additiona l Info
1013X0015	BPAM	(b)(6);(l	o)(7)(C)
1016F0003	EEM		
1017F0005	BPAM		
1015F0024	EEM		
Many	BPAM	-	
	BPAM	-	
	BPAM		
1017J0012	BPAM		
1013X0015			
	BPAM		
	BPAM		
1017C0002	-		
1017C0002			
1016F0044			
1013X0016	BPAM		
1016F0043	BPAM		

	BPAM	(b)(6);(b)(7)(C)
1016F0016		
1016F0029	BPAM	
	BPAM	
1017X0008	BPAM	
	BPAM	
1013P0051	BPAM	
1012P003(	BPAM	
1013C0006	BPAM	



1016P0034	BPAM	(b)(6);(b)(7)(C)
1013P0042	BPAM	
	BPAM	
	BPAM	
Many	BPAM	

Many	BPAM	(b)(6);(b)(7)(C)
1017J0015	BPAM	
1016C0014	BPAM	
Many	BPAM	
Many	BPAM	
Many	BPAM	
	BPAM	
	BPAM	
1017C0002	BPAM	
	BPAM	
1012J0009	BPAM	
1016P0020	BPAM	
	BPAM	
	BPAM	
1016X0005	BPAM	
	EEM	

		: Please list all FY18 pr REQUIRED INF		quirements	
CBP Office FUNDING the Requirement	CBP Office EXECUTING the Requirement	Executing Office (GSA, CBP Procurement, USACE, Other)	Type of Award	GSA Region (If Applicabl e)	Line of Business
AMO	OFAM	CBP Procurement	Procurement		3 - Integrated Operations
AMO	OFAM		Procurement		3 - Integrated Operations
AMO	OFAM		Procurement		3 - Integrated Operations
AMO	OFAM		Procurement		3 - Integrated Operations
AMO	OFAM	CBP Procurement	Procurement		3 - Integrated Operations
AMO	OFAM	CBP Procurement	Procurement		3 - Integrated Operations
AMO	OFAM	CBP Procurement	Procurement		3 - Integrated Operations
AMO	OFAM	CBP Procurement	Procurement		3 - Integrated Operations
MO	OFAM	CBP Procurement	Procurement		3 - Integrated Operations
AMO	OFAM	CBP Procurement	Procurement		3 - Integrated Operations
AMO	OFAM	CBP Procurement	Procurement		3 - Integrated Operations
AMO	OFAM	CBP Procurement	Procurement		3 - Integrated Operations
AMO	OFAM	CBP Procurement	Procurement		3 - Integrated Operations
АМО	OFAM	CBP Procurement	Procurement		3 - Integrated Operations
AMO	OFAM	CBP Procurement	Procurement		3 - Integrated Operations
AMO	OFAM	CBP Procurement	Procurement		3 - Integrated Operations
АМО	OFAM	CBP Procurement	Procurement		3 - Integrated Operations
AMO	OFAM	CBP Procurement	Procurement		3 - Integrated Operations

АМО	OFAM	CBP Procurement	Procurement	3 - Integrated Operations
АМО	OFAM	CBP Procurement	Procurement	3 - Integrated Operations
АМО	OFAM	CBP Procurement	Procurement	3 - Integrated Operations
АМО	OFAM	CBP Procurement	Procurement	3 - Integrated Operations
АМО	OFAM	CBP Procurement	Procurement	3 - Integrated Operations
АМО	OFAM	CBP Procurement	Procurement	3 - Integrated Operations
АМО	OFAM	CBP Procurement	Procurement	3 - Integrated Operations
АМО	OFAM	CBP Procurement	Procurement	3 - Integrated Operations

AMO	OFAM	CBP Procurement	Procurement	3 - Integrated Operations
	0.7414	CDD D		
AMO	OFAM	CBP Procurement	Procurement	3 - Integrated Operations
AMO	OFAM	CBP Procurement	Procurement	3 - Integrated Operations
АМО	OFAM	CBP Procurement	Procurement	3 - Integrated Operations
AMO	OFAM	CBP Procurement		3 - Integrated Operations
AMO	OFAM	CBP Procurement		3 - Integrated Operations
AMO	OFAM	CBP Procurement		3 - Integrated Operations
АМО	OFAM	CBP Procurement		3 - Integrated Operations
AMO	OFAM		IRO	3 - Integrated Operations

# FISCAL YEAR 2018 PROCUREMENT

NOTE: Please list all FY18 procurement requ

### **REQUIRED INFORMATION**

Facilities Sub-Category	Name of Requirement	Description of Requirement	FY18 Estimated Dollars - Use Actual Dollars	Requirement will be Incrementally Funded (Yes / No)
Program Support Contra		Program Support	(h) (5)	Yes
Program Support Contra		Contractor Support	(b)(5)	No
0 11	USACE - FITT, WMIS, GIS	Program Support		
Program Support Contra		Contractor Support		No
Program Support Contra		Contractor Support		No
Program Support Contra		Contractor Support		No
	Environmental Planning Pro			No
1	Environmental Compliance	-		No
Repairs		FY 18 Deferred Maintenanc		Yes
Repairs		FY 18 Deferred Maintenanc		Yes
Repairs		Emergency Repairs - East		Yes
Repairs	Emergency Repairs - West			Yes
Building Operations	Operational Service Contrac	-		Yes
Building Operations	AMF - Preventative Mainte	Preventative Maintenance Regional Contract		Yes
Building Operations	Operational Service Contrac	Operational Contract		Yes
Building Operations	Operational Service Contrac	Operational Contract		Yes
Building Operations	AMF - Preventative Mainte	Preventative Maintenance Regional Contract		Yes
Building Operations	AMF - Preventative Mainte	Preventative Maintenance Regional Contract		Yes

Program Support Contra	a FY 18 SP Change Managem	FY 18 SP Change Managem	(b) (5)	Yes
Program Support Contra	a FY 18 SP Change Managem	FY 18 SP Change Managem		Yes
Building Operations	AMF - Preventative Mainte	Preventative Maintenance Regional Contract		Yes
Building Operations	Operational Service Contra	Operational Contract		Yes
Portfolio Management a	aFacility Condition Assessme	Facility Condition Assessmanets		Yes
Building Operations	Operational Service Contra	Operational Contract		Yes
Building Operations	AMF - Preventative Maint	Preventative Maintenance Regional Contract		Yes
Building Operations	AMF - Preventative Mainte	Preventative Maintenance Regional Contract		Yes

Building Operations	Operational Service Contrac	Operational Contract	(b) (5)	Yes
Building Operations	AMF - Preventative Mainte	Preventative Maintenance Regional Contract		Yes
Building Operations	Operational Service Contrac	Operational Contract		Yes
Repairs	Interest	interest		Yes
Maintenance and minor	FY18 PCD-East	PCD for maintenance and n		No
Maintenance and minor	FY18 PCD-West	PCD for maintenance and n		No
Repairs	FY 18 Project Travel - East	Project Travel - East Corrid		Yes
Repairs	FY 18 Project Travel - West	Project Travel - West Corrid		Yes
Utilities	Utilities	Utilities		Yes

### **D18 PROCUREMENT PLAN**

### FY18 procurement requirements


Fund (Common Appropriation Structure)	Funds Ctr	PPA (Common Appropriatio n Structure)	nt Actions	уу)	option	e.g., 1, 2, 3)	r (Vendor) Name (If	Contract Number (If Existing Contract)
18530 - O&S 2	EF527	IP01	(b)	(5)	New Contr	act	USACE	
18530 - O&S 2	EF527	IP01	(n)		New Contr	act	Panum	
18530 - O&S 2	EF527	IP01			New Contr	act	USACE	
18530 - O&S 2	EF527	IP01			Exercising	2	E3 Federal	1016F0016
18530 - O&S 2	EF527	IP01			Exercising	2	E3 Federal	1016F0029
18530 - O&S 2	EF527	IP01			Exercising	1	Agile	
18500 - O&S A	EF532	IP01			0		0	
18500 - O&S A		IP01						
18530 - O&S 2		IP01						
18530 - O&S 2	EF531	IP01						
18500 - O&S A	EF532	IP01						
18500 - O&S A		IP01						
18500 - O&S A		IP01						
18530 - O&S 2	EF532	IP01						
18500 - O&S A	EF531	IP01						
18500 - O&S A	EF532	IP01						
18530 - O&S 2	EF532	IP01						
18530 - O&S 2	EF531	IP01						

18530 - O&S 2	EF532	IP01	(b) (5)			
18530 - O&S 2	EF531	IP01				
18530 - O&S 2	EF531	IP01				
18500 - O&S A	EF531	IP01				
18500 - O&S A	EF532	IP01				
18500 - O&S A	EF532	IP01				
18530 - O&S 2	EF531	IP01			<u> </u>	
18530 - O&S 2	EF532	IP01				

BW23 FOIA CBP 010057

18500 - O&S A	EF531	IP01	(b) (5)			
18530 - O&S 2		IP01				
18500 - O&S A	EF531	IP01				
18500 - O&S A	EF532	IP01				
18500 - O&S A		IP01				
18500 - O&S A		IP01				
18500 - O&S A		IP01				
18500 - O&S A		IP01				
18500 - O&S A	EF538	IP01			Multiple	

	ADDITIONAL SUPPORTING INFORMATION						
FY18 PR Number (If Known)	Was Requirement Funded in a prior year? (Yes / No)		FY17 PR #	FY17 PO/Award #	OFAM Office	Internal Office / Organization Point of Contact	Additional Info
	No		20098720	1013X00151	BPAM	(b)(6);(b)(7	)(C)
Not create		2017		1017F00058			/ ( = /
	Yes			1017F00058			
Not create		2017		1016F00165			
Not create				1016F00297			
Not create				1017C00023			
	No		20098298		BPAM		
	No		20098311		BPAM		
	No		20000011		BPAM	-	
	No				BPAM	-	
	No				BPAM	-	
	No				BPAM	-	
	Yes				BPAM	-	
					BPAM		
	Yes				BPAM		
	Yes				BPAM		
					BPAM		
	No		20094474		BPAM		



Yes			BPAM	(b)(6);(b)(7)(C)	
No	20094737,	1017X00085,	BPAM		
Yes			BPAM		
Yes			BPAM		
No			BPAM		
No			BPAM		
No			BPAM		
No			BPAM		
No			BPAM		

	FISCA	L YEAR 2018 PF	OCUREMEN	T PLAN					
NOTE: Please l		rement requiremer							
	REQUIRED INFORMATION								
CBP Office FUNDING the Requirement	CBP Office EXECUTING the Requirement	Executing Office (GSA, CBP Procurement, USACE, Other)	Type of Award	GSA Region (If Applicable)	Line of Business				
OFAM	OFAM	CBP Procurement	ΙΑ		4 - Management and Administration				
OFAM	OFAM	CBP Procurement	Procurement		4 - Management and Administration				
OFAM	OFAM	CBP Procurement	Procurement		4 - Management and Administration				
OFAM	OFAM	CBP Procurement	Procurement		4 - Management and Administration				
OFAM	OFAM	CBP Procurement	Procurement		4 - Management and Administration				
OFAM	OFAM	CBP Procurement	Procurement		4 - Management and Administration				

OFAM	OFAM	CBP Procurement	Procurement	N/A	4 - Management and Administration
OFAM	OFAM	CBP Procurement	Procurement	N/A	4 - Management and Administration
OFAM	OFAM	CBP Procurement	Procurement	N/A	4 - Management and Administration
OFAM	OFAM	CBP Procurement	Procurement	N/A	4 - Management and Administration
OFAM	OFAM	CBP Procurement	Procurement	N/A	4 - Management and Administration
OFAM	OFAM	CBP Procurement	Procurement	N/A	4 - Management and Administration
OFAM	OFAM	CBP Procurement	Procurement	N/A	4 - Management and Administration
OFAM	OFAM	CBP Procurement	Procurement	N/A	4 - Management and Administration

OFAM	OFAM	CBP Procurement	Procurement	N/A	4 - Management and Administration
OFAM	OFAM	CBP Procurement	Procurement	N/A	4 - Management and Administration
OFAM	OFAM	CBP Procurement	Procurement	N/A	4 - Management and Administration
OFAM	OFAM	CBP Procurement	Procurement	N/A	4 - Management and Administration
OFAM	OFAM	CBP Procurement	Procurement	N/A	4 - Management and Administration
OFAM	OFAM	CBP Procurement	Procurement	N/A	4 - Management and Administration
OFAM	OFAM	CBP Procurement	Procurement	N/A	4 - Management and Administration
OFAM	OFAM	CBP Procurement	Procurement	N/A	4 - Management and Administration
OFAM	OFAM	CBP Procurement	Procurement	N/A	4 - Management and Administration

OFAM	OFAM	CBP Procurement	Procurement	N/A	4 - Management and Administration
OFAM	OFAM	CBP Procurement	Procurement	N/A	4 - Management and Administration
OFAM	OFAM	CBP Procurement	Procurement	N/A	4 - Management and Administration
OFAM	OFAM	CBP Procurement	Procurement	N/A	4 - Management and Administration
OFAM	OFAM	CBP Procurement	Procurement	N/A	4 - Management and Administration
OFAM	OFAM	CBP Procurement	Procurement	N/A	4 - Management and Administration
OFAM	OFAM	CBP Procurement	Procurement	N/A	4 - Management and Administration

OFAM	OFAM	CBP Procurement	Procurement	N/A	4 - Management and Administration
OFAM	OFAM	CBP Procurement	Procurement	N/A	4 - Management and Administration
OFAM	OFAM	CBP Procurement	Procurement	N/A	4 - Management and Administration
OFAM	OFAM	CBP Procurement	Procurement	N/A	4 - Management and Administration
OFAM	OFAM	CBP Procurement	Procurement	N/A	4 - Management and Administration
OFAM	OFAM	CBP Procurement	Procurement	N/A	4 - Management and Administration
OFAM	OFAM	CBP Procurement	Procurement	N/A	4 - Management and Administration

OFAM	OFAM	GSA	RWA		114 - Management and Administration
OFAM	OFAM	GSA	RWA		24 - Management and Administration
OFAM	OFAM	Other	IRO	N/A	4 - Management and Administration
OFAM	OFAM	Other	IRO	N/A	4 - Management and Administration
OFAM	OFAM	Other	IRO	N/A	4 - Management and Administration
OFAM	OFAM	Other	IRO	N/A	4 - Management and Administration
OFAM	OFAM	Other	IRO	N/A	4 - Management and Administration
OFAM	OFAM	Other	Purchase Card	N/A	4 - Management and Administration
OFAM	OFAM	Other	SWA	N/A	4 - Management and Administration
OFAM	OFAM	Other	SWA	N/A	4 - Management and Administration

OFAM	OFAM	Other	TBD	N/A	4 - Management and Administration
OFAM	OFAM	Other	TBD	N/A	4 - Management and Administration

### FISCAL YEAR 2018 PROCUREMENT PLAN

	REQUIRED INFORMATION				
Facilities Sub- Category	Name of Requirement	Description of Requirement	FY18 Estimated Dollars - Use Actual Dollars	Requirement will be Incrementally Funded (Yes / No)	
Utilities	Joint Task Force - West Operating Expenses (Utilities and Task Orders)	Operating costs for utilities and non-shell work orders at the Joint Task Force - West facility. (Joint Task Force Customer.)	(b) (5)	Yes	
Minor Alterations and Improvements, LEASED	Actions	Funds for miscellaneous facility actions for the new consolidated (b)(7)(E) (OFO and other Business Partners).		No	
Repairs	NLECC - Repairs	Repair costs for the NLECC. (OIT Business Partner).		No	
Maintenance and minor repairs	NLECC - Maintenance	Maintenance costs for the NLECC. (OIT Business Partner).		No	
Building Operations	NLECC - Operations	Operational services costs for the NLECC (does not include janitorial, which is a separate line item). (OIT		No	
Program Support Contracts	MSF Contractor Support	Contractor Support for all of MSF excluding FCA data entry.		No	

Building Operations	Operational Services for Free Space - <mark>(b)(7)(E)</mark> TX	Operational services costs for (b)(7)(E), TX. (OIT Business Partner).	(b) (5)	No
Building Operations	NCRC - Moving Services Contract	Contract to move furniture in the NCRC. (Various Business Partners).		No
Utilities	Selfridge, MI MRO - Utilities	Utility costs for Selfridge. (OTIA Business Partner).		No
Building Operations	Selfridge, MI MRO - Operations	Operations costs for Selfridge. (OTIA Business Partner).		No
Building Operations	•	Contract to move furniture in the NCRC. (Various Business Partners).		No
Building Operations	Furniture Actions Front Royal - Janitorial	Janitorial services costs for the Front Royal Canine Center. (OTD Business Partner).		No
Maintenance and minor repairs		Facility maintenance costs for the <sup>(b)(7)(E)</sup> IOCC. (Joint Task Force Business Partner.)		No
Building Operations	(b)(7)(E) IOCC - Building Operations and Service Activities	Facility operational and service costs for the (b)(7)(E) IOCC. (Joint Task Force Business Partner.)		No

Repairs	Housing Program - Repairs	Repairs and replacements for housing units to restore various housing systems to an acceptable working condition. (OFO and OBP Business Partners).	(b) (5)	Yes
Building Operations	Front Royal - Refuse Disposal	Refuse Disposal for the Front Royal Canine Center. (OTD Business Partner).		No
Maintenance and minor repairs	Housing Program - Maintenance	Maintenance for housing units to ensure the proper working condition of assets. (OFO and OBP Business Partners).		No
Maintenance and minor repairs	Housing Program - Housing Northwest Regional Maintenance Contract	Regional Maintenance Contract for Housing maintenance in the Northwest Region. (OFO and OBP Business Partners).		No
Maintenance and minor repairs	Housing Program - Housing Northeast Regional Maintenance Contract	Regional Maintenance Contract for Housing maintenance in the Northeast Region. (OFO and OBP Business Partners).		No
Building Operations	NLECC - Janitorial Services Contract	Contract for janitorial services at NLECC. (OIT Business Partner).		No
Maintenance and minor repairs	Front Royal - HVAC Services	Maintenance expenses for the Front Royal Canine Center HVAC systems. (OTD Business Partner).		No
Maintenance and minor repairs	Selfridge, MI MRO - Maintenance	Maintenance costs for Selfridge. (OTIA Business Partner).		No
Maintenance and minor repairs	Marysville, MI - Maintenance Costs	Maintenance costs for Marysville. (OIT Business Partner).		No

Repairs	Selfridge, MI MRO - Repairs	Repair costs for Selfridge. (OTIA Business Partner). (b) (5)	No
Maintenance and minor repairs	El Paso Canine Center Grounds Maintenance Contract	grounds maintenance costs for the El Paso Canine Center. (OTD Business Partner).	No
Maintenance and minor repairs	El Paso Canine Center HVAC PM Contract	HVAC preventative maintenance costs for the El Paso Canine Center. (OTD Business Partner).	No
Building Operations	Housing Program - Operations	Operational costs including landscaping, pest control, snow removal, etc. for the MSF Housing program. (OFO and OBP Business Partners).	Yes
Building Operations	Joint Task Force - West Operating Expenses (Parking)	Operating costs for parking service agreement and security enhancements for Parking Lot at the Joint Task Force - West facility. (Joint Task Force Customer.)	No
Building Operations		Harpers Ferry operations, maintenance and minor repairs. (OTD Business Partner).	No
Repairs	BOSS Contract - Harpers Ferry - Major Repairs	Harpers Ferry major repair costs. (OTD Business Partner).	No

Minor Construction, Alterations or Improvements, OWNED	BOSS Contract - Harpers Ferry - Minor Construction	Harpers Ferry minor construction costs. (OTD Business Partner).	(b) (5)	No
Building Operations	El Paso Canine Training Center - Janitorial Services	Janitorial services for the El Paso Canine Center. (OTD Business Partner).		No
Building Operations	El Paso Canine Training Center - Operations	POD cleaning and warehouse cleaning costs for the El Paso Canine Center. (OTD Business Partner).		No
Program Support Contracts	MSF Contractor Support	Contractor Support for all of MSF excluding FCA data entry.		No
Building Operations	Front Royal - Kennel Cleaning and Grounds Maintenance	Landscaping and grounds maintenance services as well as kennel cleaning services at Front Royal Canine Center. (OTD Business Partner).		No
Maintenance and minor repairs	El Paso Canine Training Center - Maintenance	Maintenance costs for the El Paso Canine Center. (OTD Business Partner).		No
Maintenance and minor repairs	Front Royal - Annual Maintenance	Other facility maintenance expenses at the Front Royal Canine Center. (OTD Business Partner).		No

Minor Alterations and Improvements, LEASED	NCRC - Miscellaneous Services/Alterations	Funding for multiple smaller services and alterations at NCRC locations throughout the fiscal year. (Various Business Partners).	(b) (5)	No
Repairs	1 WTC/ (b)(7)(E) Maintenance and Repairs	Repair funding for items as needed. (Various Business Partners).		Yes
Utilities	OTD Utilities	Transfer of funding for utility expenses. (OTD Business Partner).		No
Utilities	OIT Utilities	Transfer of funding for utility expenses. (OIT Business Partner).		No
Utilities	OI Utilities	Transfer of funding for utility expenses. (OI Business Partner).		No
Utilities	OTIA Utilities	Transfer of funding for utility expenses. (OTIA Business Partner).		No
Utilities	Housing Program - Utilities	Utility costs for the MSF Housing program. (OFO and OBP Business Partners).		Yes
Building Operations	Marysville, MI - Operating Costs	Marysville, MI telephone service, alarm monitoring, lawn care services and snow removal. (OIT Business Partner).		No
Building Operations	NLECC FPS Guard Services	Guard services for the NLECC (OIT Business Partner).		No
Building Operations	NCRC - FPS Escorts for Projects	FPS escorts for various NCR projects in buildings that require escorts for contractors. (Various Business Partners).		Yes

BW23 FOIA CBP 010074

Repairs	MSF Emergent Repairs and Alterations	MSF requirements for emergent repair or alterations actions.	(b) (5)	Yes
Portfolio Management and Facility Condition Assessments	PMO Director Project Travel	Project related travel set aside for PMO Director. (Various Business Partners).		Yes

## ENT PLAN

Fund (Common Appropriation Structure)	Funds Ctr	PPA (Common Appropriation Structure)	# of Expected Procurem ent Actions		New Contract or Exercising Option	Option Yo (If Exercisin Option, Lis Option Ye e.g., 1, 2,
18500 - O&S Annual	EF541	MA11	(b)	(5)	Exercising Option	9
18500 - O&S Annual	EF545	MA11			New Contract	N/A
18500 - O&S Annual	EF541	MA11	-		New Contract	N/A
18500 - O&S Annual	EF541	MA11			New Contract	N/A
18500 - O&S Annual	EF541	MA11			New Contract	N/A
18500 - O&S Annual	EF547	MA11	-		Exercising Option	2

18500 - O&S Annual	EF541	MA11	(b)	(5)	Exercising Option	3
18500 - O&S Annual	EF545	MA11			Exercising Option	2
18500 - O&S Annual	EF541	MA11			Exercising Option	1
18500 - O&S Annual	EF541	MA11			Exercising Option	1
18500 - O&S Annual	EF545	MA11			Exercising Option	1
18500 - O&S Annual	EF541	MA11			Exercising Option	1
18500 - O&S Annual	EF541	MA11			Exercising Option	3
18500 - O&S Annual	EF541	MA11			Exercising Option	3

18500 - O&S Annual	EF546	MA11	(b) (5) <sup>New</sup> Contract	N/A
18500 - O&S Annual	EF541	MA11	New Contract	N/A
18500 - O&S Annual	EF546	MA11	New Contract	N/A
18500 - O&S Annual	EF546	MA11	New Contract	N/A
18500 - O&S Annual	EF546	MA11	New Contract	N/A
18500 - O&S Annual	EF541	MA11	Exercising Option	4
18500 - O&S Annual	EF541	MA11	New Contract	N/A
18500 - O&S Annual	EF541	MA11	Exercising Option	1
18500 - O&S Annual	EF541	MA11	Exercising Option	1

18500 - O&S Annual	EF541	MA11	$(b) (5)^{\text{Exercising}}$	1
18500 - O&S Annual	EF541	MA11	New Contract	N/A
18500 - O&S Annual	EF541	MA11	New Contract	N/A
18500 - O&S Annual	EF546	MA11	New Contract	N/A
18500 - O&S Annual	EF541	MA11	New Contract	N/A
18500 - O&S Annual	EF541	MA11	Exercising Option	4
18500 - O&S Annual	EF541	MA11	Exercising Option	3

18500 - O&S Annual	EF541	MA11	(b) (5) Exercising Option	3
18500 - O&S Annual	EF541	MA11	Exercising Option	1
18500 - O&S Annual	EF541	MA11	Exercising Option	1
18500 - O&S Annual	EF547	MA11	New Contract	N/A
18500 - O&S Annual	EF541	MA11	New Contract	N/A
18500 - O&S Annual	EF541	MA11	Exercising Option	1
18500 - O&S Annual	EF541	MA11	Exercising Option	3

18500 - O&S Annual	EF545	MA11	$(b) (5)^{\text{New}}$	N/A
18500 - O&S Annual	EF541	MA11	New Contract	N/A
18500 - O&S Annual	EF548	MA11		N/A
18500 - O&S Annual	EF548	MA11		N/A
18500 - O&S Annual	EF548	MA11		N/A
18500 - O&S Annual	EF548	MA11		N/A
18500 - O&S Annual	EF548	MA11	New Contract	N/A
18500 - O&S Annual	EF541	MA11		N/A
18500 - O&S Annual	EF541	MA11	New Contract	N/A
18500 - O&S Annual	EF545	MA11	New Contract	N/A

18500 - O&S Annual	TBD	MA11	(b) (5)	N/A
18500 - O&S Annual	EF541	MA11		N/A

			AD	DITIONALS	SUPPORTING INFO	RMATION
Contractor (Vendor) Name (If Existing Contract)	Contract Number (If Existing Contract)	FY18 PR Number (If Known)	Was Requirem ent Funded in a prior year? (Yes / No)	Year	FY17 PR #	FY17 PO/Awai #
502nd Air Base Wi	FY3072-16237-203	N/A	Yes	2016	20091689 - 10-60	1016X00106 - 1 60
N/A	N/A	N/A	Yes	2017	TBD	TBD
N/A	N/A	N/A	Yes		20100601, 20100602, 20100603, several others	TBD
N/A	N/A	N/A	Yes	2017	20096331 - 10-	1017J00028 - 1 120
N/A	N/A	N/A	Yes			1017J00028 - 1 120
Cherokee Nation N	HSBP1016C00021	N/A	Yes	2017	20084245 - 10-20	1016C00021 - 1 20

TRDI	HSBP1015C00024	N/A	Yes	201720098397 - 10 1	015C00024 - 80
Gibbs Contracting	1016C00016	N/A	Yes	201720097203 - 10 1	016C00016 - 40
Selfridge Air National Guard Base	1017X00066, 67, 68	N/A	Yes	20097693 - 10, 1	017X00066 - 10, 017X00067 - 10, 017X00068 - 10
Selfridge Air National Guard Base	1017X00066, 67, 68	N/A	Yes	20097693 - 10, 1	017X00066 - 10, 017X00067 - 10, 017X00068 - 10
Multiple	Multiple	N/A	Yes	20097934, 1 20097763, 1	017F00083, 016F00102, 017F00162, 017F00174
NW Works Inc.	HSBP1017P00173	N/A	Yes	201720096415 - 10 1	017P00173 - 10
Emcor Governmen	1017J00177	N/A	Yes	201720094940 - 30-401 4	
JP Industries	P0106C00086	N/A	Yes	201720094517 - 120, 11	016C00086 - 250

Multiple	Multiple	N/A	Yes	2017 Multiple	Multiple
Innovative Federal	1013P00347	N/A	Yes	201720096417 - 10	1013P00347 - 50
Native Energy & Te	HSBP1017D00011	N/A	Yes	201720094742 - 40- 60, 20096381 - 30-40	1012J00098 - 300-310
Native Energy & Te	HSBP1017D00011	N/A	Yes	201720094742 - 40- 60, 20096381 - 30-40	1012J00098 - 300-310
Native Energy & Te	HSBP1017D00011	N/A	Yes	201720094742 - 40- 60, 20096381 - 30-40	1012J00098 - 300-310
Global Connections to Employment	1016P00612	N/A	Yes	201720097580 - 10	1016P00612 -20
Brothers Mechanic	N/A	N/A	Yes	201720096414 - 10-20	1017P00369 - 10-
TBD	TBD	N/A	Yes	201720094741 - 50-60	TBD
TBD	TBD	N/A	Yes	201720094741 - 40	TBD

TBD	TBD	N/A	Yes	201720094741 - 50-60TBD
N/A	N/A	N/A	Yes	201720098089 - 10 1017P00406 - 20
N/A	N/A	N/A	Yes	201720098170 - 10 1017P00406 - 10
Multiple	Multiple	N/A	Yes	2017 Multiple Multiple
N/A	N/A	N/A	Yes	201720097957 - 10 1017P00376 - 10
Aleut	HSBP1014D00008	N/A	Yes	201720097605 - 10- 100 100
Aleut	HSBP1014D00008	N/A	Yes	201720096566 - 10- 60, 100-120, 150- 190, 210-250

Aleut	HSBP1014D00008	N/A	Yes		20, 50-60, 100-	1017J00068 - 10- 40, 1014J00306 - 206
(b) (6)	HSBP1014P00606	20099998	Yes			1017P00501 - 10, 1013F00083 - 80
(b) (6)	HSBP1014P00606	20099998	Yes		200999998 - 10, 20096418 - 10-20	1017P00501 - 10, 1013F00083 - 80, 1014P00606 - 50- 60
N/A	N/A	N/A	Yes	2017	20097796 - 10	1016X00051 - 20
N/A	N/A	N/A	Yes	2017	20096413 - 10	1015P00697 - 30
Telles Constructio	orHSBP1015C00068	N/A	Yes	2017	20096419 - 10	
ES Squared LLC	HSBP1015C00069	20096416	Yes	2017		1015C00068 1015C00069 - 40

N/A	N/A	Yes	2017Multiple	Multiple
N/A	N/A	Yes	201720097868 - 10	, 9840007153 - 10
			20098754 - 10	
N/A	N/A	Yes	2017N/A	N/A
N/A	N/A	Yes	2017N/A	N/A
N/A	N/A	Yes	2017N/A	N/A
N/A	N/A	Yes	2017N/A	N/A
Multiple	N/A	Yes	2017N/A	N/A
N/A	N/A	Yes	2017N/A	9861740161
R0417FRM3C17	N/A	Yes		- 9840006996 - 10- 10 40, 9840007178 - 10
R1117FNWAC, R1117FN1TB, R1117FN1GY	N/A	Yes	20, 20097313 10-30, 200969	- TBD, - 9840007072 - 10- 05 ·30, 9840007166 -
	N/A N/A N/A N/A N/A N/A N/A Multiple N/A Rultiple R0417FRM3C17 R1117FNWAC, R1117FNWAC, R1117FNWAC, R1117FN1TB,	N/A N/A N/A N/A N/A N/A N/A N/A N/A N/A N/A N/A N/A N/A N/A N/A N/A Rultiple N/A N/A	N/AN/AYesN/AN/AYesN/AN/AYesN/AN/AYesN/AN/AYesN/AN/AYesN/AN/AYesN/AN/AYesN/AN/AYesN/AN/AYesR0417FRM3C17N/AYesR1117FNWAC, R1117FNTB,N/AYes	N/A         N/A         Yes         2017 20097868 - 10 20098754 - 10           N/A         N/A         Yes         2017 N/A           Multiple         N/A         Yes         2017 N/A           R0417FRM3C17         N/A         Yes         2017 20095752 - 10 40, 2009730 - 40, 2009730 -           R1117FNWAC, R1117FNITB, R1117FNITB, R1117FNITB, R1117FNIGY         N/A         Yes         2017 20098713 - 10 20, 20097313 - 10 - 30, 2009691

N/A	N/A	N/A	Yes	2017N/A	N/A	
N/A	N/A	N/A	Yes	2017N/A	N/A	

	DRMATION	
OFAM Office	Internal Office / Organization Point of Contact	Additional Info
MSF	(b)(6);(b)(7)(C)	(b) (5)
MSF	-	
MSF		

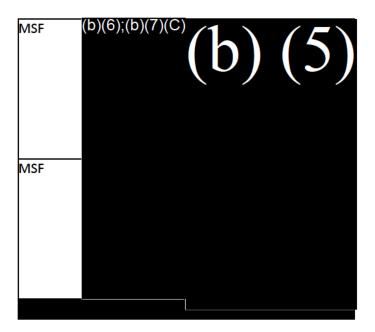
MSF	(b)(6);(b)(7)(C)	(h)	(5)
		(b)	(5)
MSF			
MSF			
MSF			
MSF			
MSF			
MSF			
MSF			

MSF	(b)(6);(b)(7)(C)	(b)	(5)
MSF			

MSF	(b)(6);(b)(7)(C)	(b)	(5)
MSF		i	
MSF		i	
MSF			

MSF	(b)(6);(b)(	$(b)^{(C)}$	(5)
MSF			

MSF	(b)(6);(b)(7)(C)	(b)	(5)
MSF			
EMO			
ЕМО			
ЕМО			
ЕМО			
MSF			



2018 PROCUR	EMENT PLAN												
NOTE: Please list													
REQUIRED													
CBP Office <u>FUNDING</u> the Requirement	CBP Office <u>EXECUTING</u> the Requirement	Executing Office (GSA, CBP Procurement, USACE, Other)	Type of Award	GSA Region (If Applicable)	Line of Business	Facilities Sub-Category	Name of Requirement	Description of Requirement	FY18 Estimated Dollars - Use Actual Dollars	Requirement will be Incrementally Funded (Yes / No)	Fund (Common Appropriation Structure)	Funds Ctr	PPA (Common Appropriation Structure)
OFAM	OFAM	CBP Procurement	Procurement	N/A			TRIRIGA Software Licenses	TRIRIGA Software Licenses via OIT IBM SRO Contract	(b) (5)	No	18500		MA11
OFAM	OFAM	CBP Procurement	Procurement	N/A			TRIRIGA O&M - OIT-BEMS support (system config mgt)	TRIRIGA O&M - OIT-BEMS support (system config mgt)		No	18500		MA11
OFAM	OFAM	CBP Procurement	Procurement	N/A			DHS Data Center 2 System hosting	TRIRIGA system, applications and		No	18500		MA11
OFAM	OFAM	CBP Procurement	Procurement	N/A			DC-2 - TRIRIGA ESRI GIS Interface	DC-2 - TRIRIGA ESRI GIS Interface		No	18500		MA11
OFAM	OFAM	CBP Procurement	Procurement	N/A			DC -2 - Virtualize TRIRIGA Training requirement etc	DC -2 - Virtualize TRIRIGA Training requirement etc.		No	18500		MA11
OFAM	OFAM	CBP Procurement	Procurement	N/A			DC-2 - TRIRIGA MS Sequel licenses	DC-2 - TRIRIGA MS Sequel licenses		No	18500		MA11
	OFAM	CBP Procurement	Procurement	N/A			TRIRIGA - ArcGIS Licenses	TRIRIGA - ArcGIS Licenses			18500		MA11
OFAM	OFAM	CBP Procurement	Procurement	N/A			TRIRIGA Program support	TRIRIGA Program support (business side)		No	18500		MA11
			+										

2018 PROCURE													
NOTE: Please list													1
REQUIRED													
CBP Office <u>FUNDING</u> the Requirement	CBP Office EXECUTING the Requirement	Executing Office (GSA, CBP Procurement, USACE, Other)	Type of Award	GSA Region (If Applicable)	Line of Business	Facilities Sub-Category	Name of Requirement	Description of Requirement	FY18 Estimated Dollars - Use Actual Dollars	Requirement will be Incrementally Funded (Yes / No)	Fund (Common Appropriation Structure)	Funds Ctr	PPA (Common Appropriation Structure)
													·
				<b>├</b> ──									
											l		
													ſ
													í
													<b></b>
													í
													i
				<u> </u>									i
													i
											<u> </u>		
											1		i
													J
													·

2018 PROCUR	MENT PLAN												
NOTE: Please list													
CBP Office <u>FUNDING</u> the Requirement	CBP Office <u>EXECUTING</u> the Requirement	Executing Office (GSA, CBP Procurement, USACE, Other)	Type of Award	GSA Region (If Applicable)	Line of Business	Facilities Sub-Category	Name of Requirement	Description of Requirement	FY18 Estimated Dollars - Use Actual Dollars	Requirement will be Incrementally Funded (Yes / No)	Fund (Common Appropriation Structure)	Funds Ctr	PPA (Common Appropriation Structure)
				<b>├</b>									
										1			

2018 PROCUR	MENT PLAN												
NOTE: Please list REQUIRED													
CBP Office <u>FUNDING</u> the Requirement	CBP Office <u>EXECUTING</u> the Requirement	Executing Office (GSA, CBP Procurement, USACE, Other)	Type of Award	GSA Region (If Applicable)	Line of Business	Facilities Sub-Category	Name of Requirement	Description of Requirement	FY18 Estimated Dollars - Use Actual Dollars	Requirement will be Incrementally Funded (Yes / No)	Fund (Common Appropriation Structure)	Funds Ctr	PPA (Common Appropriation Structure)
											-		
				<b> </b>									
				┨───┤									

2018 PROCURE	MENT PLAN												
NOTE: Please list													
REQUIRED													
CBP Office <u>FUNDING</u> the Requirement	CBP Office <u>EXECUTING</u> the Requirement	Executing Office (GSA, CBP Procurement, USACE, Other)	Type of Award	GSA Region (If Applicable)	Line of Business	Facilities Sub-Category	Name of Requirement	Description of Requirement	FY18 Estimated Dollars - Use Actual Dollars	Requirement will be Incrementally Funded (Yes / No)	Fund (Common Appropriation Structure)	Funds Ctr	PPA (Common Appropriation Structure)
													i
													i
										1			í
													·
													í
													i
													·
													J
													i
				<b>├</b> ──									
										1			í
				<b> </b>									
													i
				<b>├</b> ──┤									
													ſ

2018 PROCURI	MENT PLAN												
NOTE: Please list REQUIRED													
CBP Office FUNDING the Requirement	CBP Office <u>EXECUTING</u> the Requirement	Executing Office (GSA, CBP Procurement, USACE, Other)	Type of Award	GSA Region (If Applicable)	Line of Business	Facilities Sub-Category	Name of Requirement	Description of Requirement	FY18 Estimated Dollars - Use Actual Dollars	Requirement will be Incrementally Funded (Yes / No)	Fund (Common Appropriation Structure)	Funds Ctr	PPA (Common Appropriation Structure)
				<b>├</b> ──┤									

2018 PROCURI													
NOTE: Please list													
REQUIRED													
CBP Office <u>FUNDING</u> the Requirement	CBP Office <u>EXECUTING</u> the Requirement	Executing Office (GSA, CBP Procurement, USACE, Other)	Type of Award	GSA Region (If Applicable)	Line of Business	Facilities Sub-Category	Name of Requirement	Description of Requirement	FY18 Estimated Dollars - Use Actual Dollars	Requirement will be Incrementally Funded (Yes / No)	Fund (Common Appropriation Structure)	Funds Ctr	PPA (Common Appropriation Structure)

2018 PROCURI	MENT PLAN												
NOTE: Please list REQUIRED													
CBP Office FUNDING the Requirement	CBP Office <u>EXECUTING</u> the Requirement	Executing Office (GSA, CBP Procurement, USACE, Other)	Type of Award	GSA Region (If Applicable)	Line of Business	Facilities Sub-Category	Name of Requirement	Description of Requirement	FY18 Estimated Dollars - Use Actual Dollars	Requirement will be Incrementally Funded (Yes / No)	Fund (Common Appropriation Structure)	Funds Ctr	PPA (Common Appropriation Structure)
				<b>├</b> ──┤									

2018 PROCURI	MENT PLAN												
NOTE: Please list REQUIRED													
CBP Office FUNDING the Requirement	CBP Office <u>EXECUTING</u> the Requirement	Executing Office (GSA, CBP Procurement, USACE, Other)	Type of Award	GSA Region (If Applicable)	Line of Business	Facilities Sub-Category	Name of Requirement	Description of Requirement	FY18 Estimated Dollars - Use Actual Dollars	Requirement will be Incrementally Funded (Yes / No)	Fund (Common Appropriation Structure)	Funds Ctr	PPA (Common Appropriation Structure)
				<b>├</b> ──┤									

2018 PROCURE	MENT PLAN												
NOTE: Please list													
REQUIRED													
CBP Office <u>FUNDING</u> the Requirement	CBP Office <u>EXECUTING</u> the Requirement	Executing Office (GSA, CBP Procurement, USACE, Other)	Type of Award	GSA Region (If Applicable)	Line of Business	Facilities Sub-Category	Name of Requirement	Description of Requirement	FY18 Estimated Dollars - Use Actual Dollars	Requirement will be Incrementally Funded (Yes / No)	r unu (common	Funds Ctr	PPA (Common Appropriation Structure)
													·

										1		
						ADDITION	AL SUPPORTING INFO	RMATION				
# of Expected Procurement Actions	Date Award is Needed (mm/dd/yy)	New Contract or Exercising Option	Option Year (If Exercising an Option, List the Option Year - e.g., 1, 2, 3)	Contractor (Vendor) Name (If Existing Contract)	Contract Number (If Existing Contract)	FY18 PR Number (If Known)	Was Requirement Funded in a prior year? (Yes / No)	Year previously funded	FY17 PR #	FY17 PO/Award #		Internal Office / Organization Point of Contact
	(b) $(5)$	New Contract		IBM via OIT			Yes	2017			BOD-PAB	(b)(6);(b)(7)(C
	(-) (-)	Exercising Option		Unisys via OIT			Yes	2017			BOD-PAB	
	-	Exercising Option		HP via DHS/ CBP OIT			Yes	2017			BOD-PAB	
	-	Exercising Option		OIT vendor			Yes	2017			BOD-PAB	-
		Exercising Option		HP via DHS/ CBP OIT			Yes	2017			BOD-PAB	
	-	Exercising Option		OIT vendor			Yes	2017			BOD-PAB	-
		Exercising Option		OIT vendor			Yes	2017			BOD-PAB	
		New Contract		EIS/Parsons (Current contractor)	HSCG23-13-D-ATB040		Yes	2017	20084105	HSBP1015J00249	BOD-PAB	
												L

										1		
						ADDITION	AL SUPPORTING INFO	PMATION				
						ADDITION	AL SUPPORTING INFO					
# of Expected Procurement Actions	Date Award is Needed (mm/dd/yy)	New Contract or Exercising Option	Option Year (If Exercising an Option, List the Option Year - e.g., 1, 2, 3)	Contractor (Vendor) Name (If Existing Contract)	Contract Number (If Existing Contract)	FY18 PR Number (If Known)	Was Requirement Funded in a prior year? (Yes / No)	Year previously funded	FY17 PR #	FY17 PO/Award #	OFAM Office	Internal Office / Organization Point of Contact

								1		1		1 1
						ADDITION	AL SUPPORTING INFO	RMATION				
# of Expected Procurement Actions	Date Award is Needed (mm/dd/yy)	New Contract or Exercising Option	Option Year (If Exercising an Option, List the Option Year - e.g., 1, 2, 3)	Contractor (Vendor) Name (If Existing Contract)	Contract Number (If Existing Contract)	FY18 PR Number (If Known)	Was Requirement Funded in a prior year? (Yes / No)	Year previously funded	FY17 PR #	FY17 PO/Award #	OFAM Office	Internal Office / Organization Point of Contact
			ļ									

										1		
						ADDITION	AL SUPPORTING INFO	PMATION				
						ADDITION	AL SUPPORTING INFO					
# of Expected Procurement Actions	Date Award is Needed (mm/dd/yy)	New Contract or Exercising Option	Option Year (If Exercising an Option, List the Option Year - e.g., 1, 2, 3)	Contractor (Vendor) Name (If Existing Contract)	Contract Number (If Existing Contract)	FY18 PR Number (If Known)	Was Requirement Funded in a prior year? (Yes / No)	Year previously funded	FY17 PR #	FY17 PO/Award #	OFAM Office	Internal Office / Organization Point of Contact

										1		
						ADDITION	AL SUPPORTING INFO	RMATION				
						ADDITION	AL SOFFORTING INFO	MMATION				
# of Expected Procurement Actions	Date Award is Needed (mm/dd/yy)	New Contract or Exercising Option	Option Year (If Exercising an Option, List the Option Year - e.g., 1, 2, 3)	Contractor (Vendor) Name (If Existing Contract)	Contract Number (If Existing Contract)	FY18 PR Number (If Known)	Was Requirement Funded in a prior year? (Yes / No)	Year previously funded	FY17 PR #	FY17 PO/Award #	OFAM Office	Internal Office / Organization Point of Contact
												+
												-
												<u> </u>
												<u> </u>
												[
												<u> </u>
												<u> </u>
												<u> </u>
												l
												+
												+
												<u> </u>
												1

								1		1		1
						ADDITION	AL SUPPORTING INFO	RMATION				
# of Expected Procurement Actions	Date Award is Needed (mm/dd/yy)	New Contract or Exercising Option	Option Year (If Exercising an Option, List the Option Year - e.g., 1, 2, 3)	Contractor (Vendor) Name (If Existing Contract)	Contract Number (If Existing Contract)	FY18 PR Number (If Known)	Was Requirement Funded in a prior year? (Yes / No)	Year previously funded	FY17 PR #	FY17 PO/Award #	OFAM Office	Internal Office / Organization Point of Contact
						I						

								1		1		
						ADDITION	AL SUPPORTING INFO	PMATION				
						ADDITION	AL SOFFORTING INFO					
# of Expected Procurement Actions	Date Award is Needed (mm/dd/yy)	New Contract or Exercising Option	Option Year (If Exercising an Option, List the Option Year - e.g., 1, 2, 3)	Contractor (Vendor) Name (If Existing Contract)	Contract Number (If Existing Contract)	FY18 PR Number (If Known)	Was Requirement Funded in a prior year? (Yes / No)	Year previously funded	FY17 PR #	FY17 PO/Award #	OFAM Office	Internal Office / Organization Point of Contact
										1		

										1		
						ADDITION	AL SUPPORTING INFO	RMATION				
						ADDITION	AL SOFFORTING INFO	MMATION				
# of Expected Procurement Actions	Date Award is Needed (mm/dd/yy)	New Contract or Exercising Option	Option Year (If Exercising an Option, List the Option Year - e.g., 1, 2, 3)	Contractor (Vendor) Name (If Existing Contract)	Contract Number (If Existing Contract)	FY18 PR Number (If Known)	Was Requirement Funded in a prior year? (Yes / No)	Year previously funded	FY17 PR #	FY17 PO/Award #	OFAM Office	Internal Office / Organization Point of Contact
└────┤												

								1		1		
						ADDITION	AL SUPPORTING INFO	PMATION				
						ADDITION	AL SOFFORTING INFO					
# of Expected Procurement Actions	Date Award is Needed (mm/dd/yy)	New Contract or Exercising Option	Option Year (If Exercising an Option, List the Option Year - e.g., 1, 2, 3)	Contractor (Vendor) Name (If Existing Contract)	Contract Number (If Existing Contract)	FY18 PR Number (If Known)	Was Requirement Funded in a prior year? (Yes / No)	Year previously funded	FY17 PR #	FY17 PO/Award #	OFAM Office	Internal Office / Organization Point of Contact
										+		

						ADDITION	AL SUPPORTING INFO	RMATION				
# of Expected Procurement Actions	Date Award is Needed (mm/dd/yy)	New Contract or Exercising Option	Option Year (If Exercising an Option, List the Option Year - e.g., 1, 2, 3)	Contractor (Vendor) Name (If Existing Contract)	Contract Number (If Existing Contract)	FY18 PR Number (If Known)	Was Requirement Funded in a prior year? (Yes / No)	Year previously funded	FY17 PR #	FY17 PO/Award #	OFAM Office	Internal Office / Organization Point of Contact

2018 PROCURI	EMENT PLAN											
NOTE: Please list												
REQUIRED												
CBP Office <u>FUNDING</u> the Requirement	CBP Office <u>EXECUTING</u> the Requirement	Executing Office (GSA, CBP Procurement, USACE, Other)	Type of Award	GSA Region (If Applicable)	Line of Business	Facilities Sub-Category	Name of Requirement	Description of Requirement	Dollars - Use Actual Dollars	Requirement will be Incrementally Funded (Yes/No)	Appropriation Structure)	Funds Ctr
		CBP Procurement						EEM Business Ops Support (6 month option)	(b) (5)	No		EF557
	OFAM	CBP Procurement	Procurement		4 - Management and Admir	Program Support Contracts	Front Office PPBA Support	Front Office PPBA Support	(0)(3)	No		EF557
			IA			Environmental Planning and Resource Management	EEMD Support	Environmental and Energy Operational Support		No	18500 - O&S Annua	
OFAM	OFAM	GSA	IA	Region 8 - Rocky M	4 - Management and Admir	Program Support Contracts	Utility Processing	Utility Processing		No		EF557
												<u> </u>
												<u>                                     </u>
												<u> </u>
												<u>                                     </u>
			1	1					•			

2018 PROCUR	EMENT PLAN									
NOTE: Please list										
REQUIRED										
CBP Office <u>FUNDING</u> the Requirement	CBP Office <u>EXECUTING</u> the Requirement	Executing Office (GSA, CBP Type of Award Procurement, USACE, Other)	GSA Region (If Applicable)	Line of Business	Facilities Sub-Category	Name of Requirement	Description of Requirement	FY18 Estimated Dollars - Use Actual Dollars	Requirement will be Incrementally Funded (Yes / No)	Funds Ctr
										+
										<u> </u>
										-
										+
										+
										$\square$
										<u> </u>
										+
										+
										+
										+
										+
										+
										+
										+
										$\square$
										<u> </u>

2018 PROCURI	MENT PLAN										
NOTE: Please list											
REQUIRED											
CBP Office <u>FUNDING</u> the Requirement	CBP Office <u>EXECUTING</u> the Requirement	Executing Office (GSA, CBP Procurement, USACE, Other)	GSA Region (If Applicable)	Line of Business	Facilities Sub-Category	Name of Requirement	Description of Requirement	FY18 Estimated Dollars - Use Actual Dollars	Requirement will be Incrementally Funded (Yes / No)	i ana (common	Funds Ctr
											+
											+
											+
											┥───┤
											+
											<u> </u>
											+
											<u> </u>
											+
											<u> </u>
											+
											+
											+
											+
											+
											+
											+
											+
											+

2018 PROCURI	MENT PLAN										
NOTE: Please list											
REQUIRED											
CBP Office <u>FUNDING</u> the Requirement	CBP Office <u>EXECUTING</u> the Requirement	Executing Office (GSA, CBP Procurement, USACE, Other)	GSA Region (If Applicable)	Line of Business	Facilities Sub-Category	Name of Requirement	Description of Requirement	FY18 Estimated Dollars - Use Actual Dollars	Requirement will be Incrementally Funded (Yes / No)	r and (common	Funds Ctr
											+
											+
											+
											┥───┤
											+
											<u> </u>
											+
											<u> </u>
											+
											<u> </u>
											+
											+
											+
											+
											+
											+
											+
											+
											+

2018 PROCURE	MENT PLAN									
NOTE: Please list										
REQUIRED										
CBP Office <u>FUNDING</u> the Requirement	CBP Office <u>EXECUTING</u> the Requirement	Executing Office (GSA, CBP Procurement, USACE, Other)	GSA Region (If Applicable)	Line of Business	Facilities Sub-Category	Name of Requirement	Description of Requirement	FY18 Estimated Dollars - Use Actual Dollars	Requirement will be Incrementally Funded (Yes / No)	Funds Ctr
										+
										+
										+
										+
										+
┝────┤										+
										+
										+
										<u> </u>
										+
										+
										<u> </u>
										+
										+
										+
										<u> </u>
										+
										+
										<u> </u>
										+
										+
									1	+
										 +
										+
										+

2018 PROCURE	MENT PLAN									
NOTE: Please list										
REQUIRED										
CBP Office <u>FUNDING</u> the Requirement	CBP Office <u>EXECUTING</u> the Requirement	Executing Office (GSA, CBP Procurement, USACE, Other)	GSA Region (If Applicable)	Line of Business	Facilities Sub-Category	Name of Requirement	Description of Requirement	FY18 Estimated Dollars - Use Actual Dollars	Requirement will be Incrementally Funded (Yes / No)	Funds Ctr
										+
										+
										+
										+
										+
┝────┤										+
										+
										+
										<u> </u>
										+
										+
										<u> </u>
										+
										+
										+
										<u> </u>
										+
										+
										<u> </u>
										+
										+
									1	+
										 +
										+
										+

2018 PROCUR	MENT PLAN									
NOTE: Please list										
REQUIRED										
CBP Office <u>FUNDING</u> the Requirement	CBP Office <u>EXECUTING</u> the Requirement	Executing Office (GSA, CBP Procurement, USACE, Other)	GSA Region (If Applicable)	Line of Business	Facilities Sub-Category	Name of Requirement	Description of Requirement	FY18 Estimated Dollars - Use Actual Dollars	Requirement will be Incrementally Funded (Yes / No)	 Funds Ctr
										+
										+
										+
										+
										+
										+
										+
										 $\perp$
										+
										+
										+
										+
										+
										+
										+
										+
├										+
										+
										<u> </u>
										+
										+
										+
									ļ	 <b></b> ]
										<b></b>
										+
										+
										+

2018 PROCURE	MENT PLAN									
NOTE: Please list										
REQUIRED										
CBP Office <u>FUNDING</u> the Requirement	CBP Office <u>EXECUTING</u> the Requirement	Executing Office (GSA, CBP Procurement, USACE, Other)	GSA Region (If Applicable)	Line of Business	Facilities Sub-Category	Name of Requirement	Description of Requirement	FY18 Estimated Dollars - Use Actual Dollars	Requirement will be Incrementally Funded (Yes / No)	Funds Ctr
										+
										+
										+
										+
										+
										+
┝────┤										+
										+
										+
										<u> </u>
										+
										+
										<u> </u>
										+
										+
										<u> </u>
										+
										+
										<u> </u>
										+
										+
										+
										+
										+
										+
										+

2018 PROCURE	MENT PLAN									
NOTE: Please list										
REQUIRED										
CBP Office <u>FUNDING</u> the Requirement	CBP Office <u>EXECUTING</u> the Requirement	Executing Office (GSA, CBP Procurement, USACE, Other)	GSA Region (If Applicable)	Line of Business	Facilities Sub-Category	Name of Requirement	Description of Requirement	FY18 Estimated Dollars - Use Actual Dollars	Requirement will be Incrementally Funded (Yes / No)	Funds Ctr
										+
										+
										+
										+
										+
┝────┤										+
										+
										+
										<u> </u>
										+
										+
										<u> </u>
										+
										+
										<u> </u>
										+
										+
										<u> </u>
										+
										+
										+
										+
										+
										+
										+

2018 PROCURI	EMENT PLAN											
NOTE: Please list												
REQUIRED												
CBP Office <u>FUNDING</u> the Requirement	CBP Office <u>EXECUTING</u> the Requirement	Executing Office (GSA, CBP Procurement, USACE, Other)	Type of Award	GSA Region (If Applicable)	Line of Business	Facilities Sub-Category	Name of Requirement	Description of Requirement	FY18 Estimated Dollars - Use Actual Dollars	Requirement will be Incrementally Funded (Yes / No)	Fund (Common Appropriation Structure)	Funds Ctr

							ADDITION	NAL SUPPORTING INFO	RMATION				
PPA (Common Appropriation Structure)	# of Expected Procurement Actions	Date Award is Needed (nnn/dd/yy)		<b>Option Year</b> • e.g., 1, 2, 3)	Contractor (Vendor) Name ( <b>If Existing Contract)</b>	Contract Number ( <b>If Existing Contract)</b>	FY18 PR Number (If Known)	Was Requirement Funded in a prior year? (Yes / No)	Year previously funded		FY17 PO/Award #		Internal Office / Organization Point of Contact
FM02 FM02 MA11 FM02	(1)		Exercising Option	2	Miracle/LMI	1016F00193		Yes	2017	20097274	1016F00193	EEM	(b)(6);(b)(7)(C
FM02	(b)	(5)	New Contract					Yes	2017	20097272	21015J00146	EEM	
MA11			Exercising Option		GSA/Parsons	HSPB1017X00054		Yes	2017	20097271		EEM	
FM02			Exercising Option	1	GSA/Potomac Wave	HSPB1016X00150		Yes			1016X00150	EEM	
												+	
						<u> </u>		1			1		

									1		1	1	1
							ADDITION	AL SUPPORTING INFO	RMATION				
PPA (Common Appropriation Structure)	# of Expected Procurement Actions	Date Award is Needed (mm/dd/yy)	New Contract or Exercising Option	Option Year (If Exercising an Option, List the Option Year - e.g., 1, 2, 3)	Contractor (Vendor) Name (If Existing Contract)	Contract Number (If Existing Contract)	FY18 PR Number (If Known)	Was Requirement Funded in a prior year? (Yes / No)	Year previously funded	FY17 PR #	FY17 PO/Award #	OFAM Office	Internal Office / Organizatior Point of Contact
											ļ		
											1		

									1		1	1	1
							ADDITION	AL SUPPORTING INFO	RMATION				
PPA (Common Appropriation Structure)	# of Expected Procurement Actions	Date Award is Needed (mm/dd/yy)	New Contract or Exercising Option	Option Year (If Exercising an Option, List the Option Year - e.g., 1, 2, 3)	Contractor (Vendor) Name (If Existing Contract)	Contract Number (If Existing Contract)	FY18 PR Number (If Known)	Was Requirement Funded in a prior year? (Yes / No)	Year previously funded	FY17 PR #	FY17 PO/Award #	OFAM Office	Internal Office / Organizatior Point of Contact
									-				
											1		
											1		

									1		1	1	1
							ADDITION	AL SUPPORTING INFO	RMATION				
PPA (Common Appropriation Structure)	# of Expected Procurement Actions	Date Award is Needed (mm/dd/yy)	New Contract or Exercising Option	Option Year (If Exercising an Option, List the Option Year - e.g., 1, 2, 3)	Contractor (Vendor) Name (If Existing Contract)	Contract Number (If Existing Contract)	FY18 PR Number (If Known)	Was Requirement Funded in a prior year? (Yes / No)	Year previously funded	FY17 PR #	FY17 PO/Award #	OFAM Office	Internal Office / Organizatior Point of Contact
											ļ		
											1		

											1	1	1
							ADDITION	AL SUPPORTING INFO	RMATION				
PPA (Common Appropriation Structure)	# of Expected Procurement Actions	Date Award is Needed (mm/dd/yy)	New Contract or Exercising Option	Option Year (If Exercising an Option, List the Option Year - e.g., 1, 2, 3)	Contractor (Vendor) Name (If Existing Contract)	Contract Number (If Existing Contract)	FY18 PR Number (If Known)	Was Requirement Funded in a prior year? (Yes / No)	Year previously funded	FY17 PR #	FY17 PO/Award #	OFAM Office	Internal Office / Organization Point of Contact

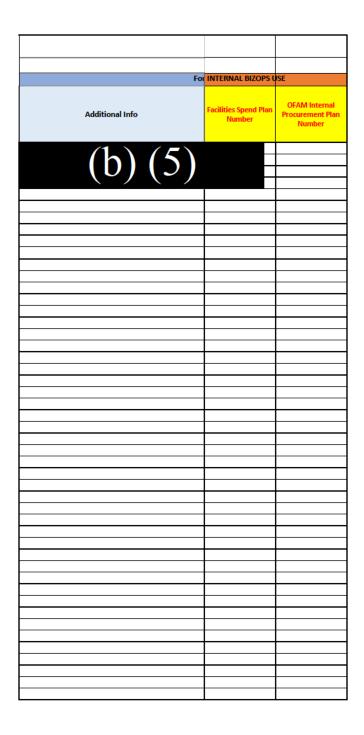
									1		1		1
							ADDITION	AL SUPPORTING INFO	RMATION				
PPA (Common Appropriation Structure)	# of Expected Procurement Actions	Date Award is Needed (mm/dd/yy)	New Contract or Exercising Option	Option Year (If Exercising an Option, List the Option Year - e.g., 1, 2, 3)	Contractor (Vendor) Name (If Existing Contract)	Contract Number (If Existing Contract)	FY18 PR Number (If Known)	Was Requirement Funded in a prior year? (Yes / No)	Year previously funded	FY17 PR #	FY17 PO/Award #	OFAM Office	Internal Office / Organizatior Point of Contact
											1		
							·						

									1		1	1	1
								AL SUPPORTING INFO	RMATION				
							Abbillion						
PPA (Common Appropriation Structure)	# of Expected Procurement Actions	Date Award is Needed (mm/dd/yy)	New Contract or Exercising Option	Option Year (If Exercising an Option, List the Option Year - e.g., 1, 2, 3)	Contractor (Vendor) Name (If Existing Contract)	Contract Number (If Existing Contract)	FY18 PR Number (If Known)	Was Requirement Funded in a prior year? (Yes / No)	Year previously funded	FY17 PR #	FY17 PO/Award #	OFAM Office	Internal Office / Organization Point of Contact
├													
	L												

Norme         Norme <th< th=""><th></th><th></th><th></th><th></th><th></th><th></th><th></th><th></th><th></th><th>1</th><th></th><th>1</th><th>1</th><th>1</th></th<>										1		1	1	1
PPA (Common Appropriation Structure)       # of Expected (mm/dd/yy)       Date Award is Needed (mm/dd/yy)       Option Year (If Exercising an Option, List the (If Existing Contract)       Contract Number (If Existing Contract)       FY18 PR Number (If Existing Contract)       Was Requirement Funded in a prior year?       Year (Yes / No)       FY17 PR #       FY17 PO/Award #       OFAM Office       Internal Office / O Point of Contract														
PPA (Common Appropriation Structure) Actions A														
PPA (Common Appropriation Structure) Actions Lations Actions Actions Late Award is Appropriation (mm/dd/yy) Actions Structure) Actions									AL SUPPORTING INFO	RMATION				
PPA (common Appropriation       # of Expected       Date Award is Appropriation       New Contract or Procurement       New Contract or ( <i>ff Exercising an</i> Option, <i>List the</i> Option, <i>Ved</i> Contractor (Vendor) Name       Contract Number       FY18 PR Number       Was Requirement       Year       FY17 PO/Award #       OFAM Office       Internal Office / Of Point of Contract         Structure)       Actions       ( <i>mm/dd/yy</i> ) <i>Contract or (Vendor)</i> ( <i>ff Exercising Contract</i> )								Abbillion						
Image         Image <th< td=""><td>Appropriation</td><td>Procurement</td><td>Date Award is Needed (mm/dd/yy)</td><td>New Contract or Exercising Option</td><td>(If Exercising an Option, List the Option Year - e.g.,</td><td>Contractor (Vendor) Name (If Existing Contract)</td><td>Contract Number (If Existing Contract)</td><td></td><td>Funded in a prior</td><td>previously</td><td>FY17 PR #</td><td>FY17 PO/Award #</td><td>OFAM Office</td><td>Internal Office / Organization Point of Contact</td></th<>	Appropriation	Procurement	Date Award is Needed (mm/dd/yy)	New Contract or Exercising Option	(If Exercising an Option, List the Option Year - e.g.,	Contractor (Vendor) Name (If Existing Contract)	Contract Number (If Existing Contract)		Funded in a prior	previously	FY17 PR #	FY17 PO/Award #	OFAM Office	Internal Office / Organization Point of Contact
Image														
Image														
Image: Section of the section of t														
Image: Section of the section of t														
Image: Section of the section of t														
Image: Section of the section of t														
Image														
N     N <td></td>														
N     N     N     N     N     N     N     N     N     N     N     N     N     N       N <td></td>														
Image														
Image     Image   <														
Normal     Normal <td></td>														
Normal     Normal <td></td>														
Image: sector of the sector														
Image: Problem     Imade: Problem     Image: Problem     Image: Proble														
Image: sector of the secto														
Image: Section of the section of t														
Image														
Image														
Image: Provide the set of t														
Image: Probability of the symbol interval of the sy														
Image:														
Image: section of the section of t														
Image: Constraint of the section o														
Image: state of the state o														
Image: series of the series														
Image: state of the state of														
NNN														
NNN														
Image: bottomImage:														
Image: book book book book book book book boo														
No <td></td>														
Image: book book book book book book book boo														
Image: state of the state of														
Image: state in the state in														
Image: style styl														
Image: Constraint of the system of the sy														
Image: Constraint of the second se														

									1		1	1	1
							ADDITION	AL SUPPORTING INFO	RMATION				
PPA (Common Appropriation Structure)	# of Expected Procurement Actions	Date Award is Needed (mm/dd/yy)	New Contract or Exercising Option	Option Year (If Exercising an Option, List the Option Year - e.g., 1, 2, 3)	Contractor (Vendor) Name (If Existing Contract)	Contract Number (If Existing Contract)	FY18 PR Number (If Known)	Was Requirement Funded in a prior year? (Yes / No)	Year previously funded	FY17 PR #	FY17 PO/Award #	OFAM Office	Internal Office / Organizatior Point of Contact
									-				

							ADDITION	AL SUPPORTING INFO	RMATION				
PPA (Common Appropriation Structure)	# of Expected Procurement Actions	Date Award is Needed (mm/dd/yy)	New Contract or	Option Year (If Exercising an Option, List the Option Year - e.g., 1, 2, 3)	Contractor (Vendor) Name (If Existing Contract)	Contract Number (If Existing Contract)	FY18 PR Number (If Known)	Was Requirement Funded in a prior year? (Yes / No)	Year previously funded	FY17 PR #	FY17 PO/Award #	OFAM Office	Internal Office / Organization Point of Contact



Fo	INTERNAL BIZOPS U	ISE
Additional Info	Facilities Spend Plan Number	OFAM Internal Procurement Plan Number

Fc	INTERNAL BIZOPS U	ISE
Additional Info	Facilities Spend Plan Number	OFAM Internal Procurement Plan Number

FC	INTERNAL BIZOPS U	ISE
Additional Info	Facilities Spend Plan Number	OFAM Internal Procurement Plan Number

Fo	INTERNAL BIZOPS U	ISE
Additional Info	Facilities Spend Plan Number	OFAM Internal Procurement Plan Number

FC	INTERNAL BIZOPS U	ISE
Additional Info	Facilities Spend Plan Number	OFAM Internal Procurement Plan Number

Fo	INTERNAL BIZOPS U	ISE
Additional Info	Facilities Spend Plan Number	OFAM Internal Procurement Plan Number
	1	

Fe	INTERNAL BIZOPS U	ISE
Additional Info	Facilities Spend Plan Number	OFAM Internal Procurement Plan Number

Fo	INTERNAL BIZOPS U	ISE
Additional Info	Facilities Spend Plan Number	OFAM Internal Procurement Plan Number

FY 2018 Procurement Plan OFAM FME 111517 v2.xlsx for Printed Item: 2045 (Attachment 1 of 1)

Fo	INTERNAL BIZOPS U	ISE
Additional Info	Facilities Spend Plan Number	OFAM Internal Procurement Plan Number