

myCBP | Indigenous Language Identification

Identify the primary language of an individual from Mexico or Central or South America who is not proficient in English or Spanish.



U.S. Customs and Border Protection

Download myCBP

To get started, download myCBP from the CBP Catalog app on your government issued iOS or Android device.



Log In with Login.gov

Select **Login**. myCBP will redirect to login.gov where you can either create an account or log in to an existing account. You can also log in as a guest by selecting **Guest Login**.



Questions? Contact us at:
myCBPappsupport@cbp.dhs.gov

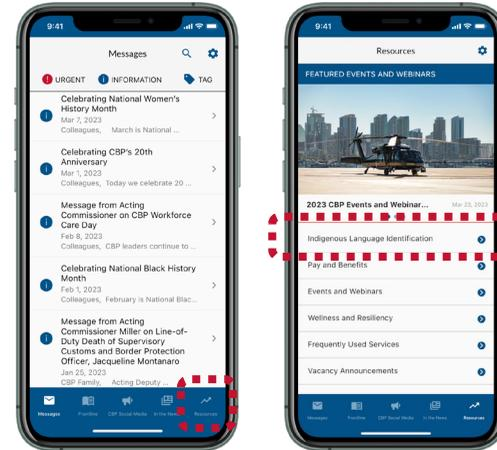
Before You Begin

To use the Indigenous Language Identification resource, open the myCBP app and make sure you have a **stable internet connection** when you open the Indigenous Language Identification resource for the first time.



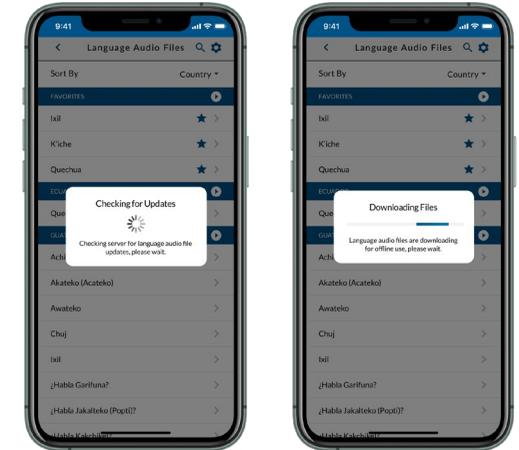
1. Open Indigenous Language Identification

Select **Resources**, then select **Indigenous Language Identification**.



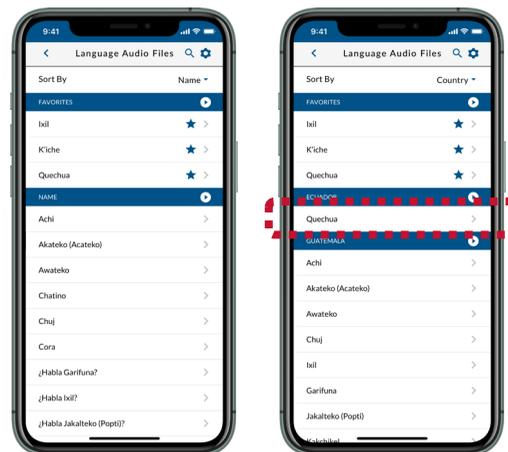
2. Download Language Audio Files

Please wait while myCBP downloads the language audio files to your device.



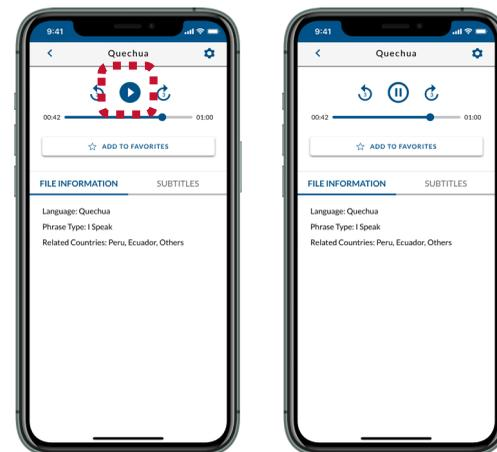
3. Select a Language Audio File

The language audio files are in various categories based on the Sort By option that is selected. Select **an audio file**.



4. Play a Language Audio File

To play a file, select **the play icon**. You can also see information related to the language audio file in the File Information and Subtitles tabs.



5. Play Multiple Language Audio Files

To play multiple files, select **the play icon** in each sorted category and all audio files in that category will play one by one.

